

Contract No. EP/SP/66/12 Integrated Waste Management Facilities, Phase 1 12th Quarterly EM&A Report



Quarterly EM&A Report No.12 (Period from 1 April to 30 June 2021)

(Clause 3.3, Further Environmental Permit FEP-01/429/2012/A)

Document No.

KSZHJV	/	312	/	Quarterly	/	00012	/	В
				EM&A				
Issuer		Project Code		Type of Document		Sequential No.		Revision Index

	Prepared by:	Certified by:	Verified by:		
Name	Joe Ho	F.C Tsang	Mandy To		
Position	Environmental Team Member	Environmental Team Leader	Independent Environmental Checker		
Signature	J.	Toay Fandberg	Mandy 2.		
Date:	20 March 2024	20 March 2024	20 March 2024		

[©] This document contains confidential and proprietary information belonging to Keppel Seghers - Zhen Hua Joint Venture and/or its affiliates. The contents of this document shall not be used for any other purpose than that for which they were provided. Any disclosure, copying, distribution or the taking of any action in reliance on the contents of this document is strictly prohibited. This document confers upon the recipient no right or license of whatsoever nature based on the information as described herein. If you have received this document in error, please immediately arrange for the return to Keppel Seghers - Zhen Hua Joint Venture or destruction of this document.

Revision History

В	Updated Appendix C&D	18 March 2024
A	First Submission	20 July 2021
Rev.	DESCRIPTION OF MODIFICATION	DATE

CONTENT

1.	Basic Project Information									
2.	Marine Water Q	Quality Moni	itoring				9			
3.	Noise Monitorii	ng					16			
4.	Waste						21			
5.	Coral						23			
6.	Marine Mamma	վ					31			
7.	White-Bellied S	Sea Eagle					38			
8 Pros	•	•		•	Notification of					
9.	EM&A Site Ins	pection					41			
10.	Conclusion and	Recommen	dations				42			
Ap	pendix A	Master Pro	gramme							
Ap	pendix B	Summary of	of Implementa	tion Status of	Environmental N	Mitigation				

EXECUTIVE SUMMARY

- A1. The Project, Integrated Waste Management Facility (IWMF), is a Designated Project under the Environmental Impact Assessment Ordinance (Cap. 499) (EIAO) and is currently governed by a Further Environmental Permit (FEP No. FEP-01/429/2012/A) for the construction and operation of the Project.
- A2. In accordance with the Updated Environmental Monitoring and Audit (EM&A) Manual for the Project, EM&A works for marine water quality, noise, waste management and ecology should be carried out by Environmental Team (ET), Acuity Sustainability Consulting Limited (ASCL), during the construction phase of the Project.
- A3. This is the 12th Quarterly EM&A Report, prepared by ASCL, for the Project summarizing and concluding the monitoring results and audit findings of the EM&A programme at and around Shek Kwu Chau (SKC) during the reporting period from 1 April 2021 to 30 June 2021.
- A4. The EM&A works for construction noise, water quality, construction waste, coral, marine mammal and White-Bellied Sea Eagle (WBSE) were conducted during the reporting period in accordance with the Updated EM&A Manual.
- A5. Weekly site inspections of the construction works were carried out by ET to audit the mitigation measures implementation status. Monthly joint site inspections were carried out by ET and IEC.

1. BASIC PROJECT INFORMATION

- 1.1. The Reporting Scope
- 1.1.1 This is the 12th Quarterly EM&A Report for the Project which summarizes the key findings of the EM&A programme during the reporting period from 1 April 2021 to 30 June 2021.
- 1.2. Project Organization
- 1.2.2 The Project Organization structure for Construction Phase is presented in **Figure 1.1**.

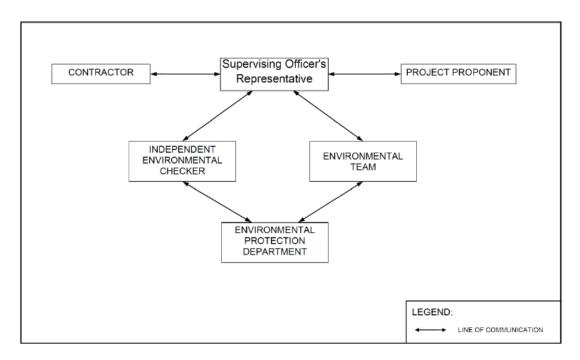


Figure 1.1 Project Organization Chart

1.2.3 Contact details of the key personnel are presented in **Table 1.1** below:

Table 1.1 Contact Details of Key Personnel

Tuble 1.1 Contact Details of Trey 1 croomer											
Party	Position	Name	Telephone no.								
Environmental Protection Department	Project Proponent	Cheng Tak-Kuen	2594-6111								
Keppel Seghers – Zhen Hua Joint Venture	Project Manager	Kenny Yu	2192-0606								
Acuity Sustainability Consulting Limited	Environmental Team Leader	F.C. Tsang	2698-6833								
ERM-Hong Kong, Limited	Independent Environmental Checker	Mandy To	2271-3000								

1.3. Summary of Construction Works

1.3.1 Details of the major construction activities undertaken in this reporting period are shown in **Table 1.2** below. The construction programme is presented in **Appendix A**.

Table 1.2 Summary of the Construction Activities Undertaken during the Reporting Period

Location of works	Construction activities undertaken	Remarks on progress
Reclamation area	Placing Rock Filter	Completed
	Reclamation Works	On-going
	PVD Remedial Works	On-going
	Installation of Settlement Markers	On-going
Seawall portion	Installation of caisson	On-going
	Installation of Chinese Pod	On-going

1.3.2 The status for all environmental aspects is presented in **Table 1.3**.

Table 1.3 Summary of Status for Key Environmental Aspects under the Updated EM&A Manual

Parameters	Status
Water Quality	
Baseline Monitoring under Updated EM&A Manual and Detailed Plan on DCM	The baseline water quality monitoring result has been reported in Baseline Monitoring Report and submitted to EPD under FEP Condition 3.4
Impact Monitoring	On-going
Regular DCM Monitoring	All DCM was completed on 14 October 2020, regular DCM monitoring for further 4 weeks (i.e form 16 October 2020 to 14 November 2020) was completed according to the approved Detailed Plan on Deep Cement Mixing
Initial Intensive DCM Monitoring	Conducted from 11 February 2019 to 10 March 2019, had not been resumed since there was no DCM related parameter exceeding the AL/LL.
Baseline Water Quality of wet season	Completed over 13 August 2018 to 7 September 2018
Noise	
Baseline Monitoring	The baseline noise monitoring result has been reported in Baseline Monitoring Report and submitted to EPD under FEP Condition 3.4
Impact Monitoring	On-going
Waste Management	
Mitigation Measures in Waste Monitoring Plan	On-going
Coral	
Pre-translocation Survey and Coral Mapping	The Coral Translocation Plan was submitted and approved by EPD under EP Condition 2.12

Parameters	Status
Coral Translocation	Completed on 28 March 2018
Post-Translocation Coral	Survey affected by missing of translocated and tagged coral
Monitoring	colonies after typhoons in September 2018, completed on 28
	March 2019.
Pre-construction Coral	Completed on 26 June 2018
Survey and Tagging	•
Tagged Coral Monitoring	Survey obstructed due to missing of tagged coral colonies
	after typhoons in September 2018
Coral Survey and Re-	Re-tagging at Indirect Impact Site was conducted on 23
tagging	November and Re-tagging at Control Site was conducted on 3
	December 2018.
Post Re-tagging Coral	On-going
Quarterly Monitoring	
Marine Mammal	
Baseline Monitoring	The baseline marine mammal monitoring result has been
	reported in Baseline Monitoring Report and submitted to EPD
	under FEP Condition 3.4
Impact Monitoring	On-going On-going
Land-based Theodolite	30 days of theodolite surveys were started on 21 Feb 2019 and
Tracking	completed in May 2019.
Passive Acoustic	30 days of PAM surveys were started on 1 May 2019 and
Monitoring	completed until the end of May 2019.
White-bellied Sea Eagle	THE A STREET STREET
Baseline Monitoring	The baseline WBSE monitoring result has been reported in
	Baseline Monitoring Report and submitted to EPD under FEP
T (34)	Condition 3.4
Impact Monitoring Environmental Audit	On-going On-going
	On asing
Site Inspection covering Measures of Air Quality,	On-going On-going
Noise Impact, Water	
Quality, Waste,	
Ecological Quality,	
Fisheries, Landscape and	
Visual	
Mitigation Measures in	Installation of caisson No.19 was completed on 18 March
Marine Mammal	2021, which the reclamation area had been totally enclosed by
Watching Plan (MMWP)	permanent structure. Floating type silt curtain at marine
	access was removed on 18 March 2021. No enclosed area
	shall be formed by deployment of silt curtain for the
	remaining works programme.
Mitigation Measures in	Installation of caisson No.19 was completed on 18 March
Detailed Monitoring	2021, which the reclamation area had been totally enclosed by
Programme on Finless	permanent structure. Floating type silt curtain at marine
Porpoise (DMPFP)	access was removed on 18 March 2021. No enclosed area
	shall be formed by deployment of silt curtain for the
	remaining works programme.
Mitigation Measures in	On-going
Vessel Travel Details	
Daily Site Audit and	Completed
Monitoring for Dredging	
Work	

- 1.3.3 Other than the EM&A works by ET, environmental briefings, trainings and regular environmental management meetings were conducted, in order to enhance environmental awareness and closely monitor the environmental performance of the contractors.
- 1.3.4 The EM&A programme has been implemented in accordance with the recommendations presented in the approved EIA Report and the Updated EM&A Manual. A summary of updated implementation status of the environmental mitigation measures for the construction phase of the Project during the reporting period is provided in **Appendix B**.

2. MARINE WATER QUALITY MONITORING

- 2.1 Water Quality Parameters
- 2.1.1 Measurement of Dissolved Oxygen (DO), Turbidity, Suspended Solids (SS), Salinity and pH have been undertaken at the eleven monitoring stations during general water quality monitoring.
- 2.1.2 DO, temperature, salinity, turbidity and pH were measured in-situ and the SS was assayed in a HOKLAS laboratory.
- 2.1.3 In associate with the water quality parameters, other relevant data were also measured, such as monitoring location/position, time, water depth, sampling depth, tidal stages, weather conditions and any special phenomena or work underway nearby were also recorded.
- 2.1.4 Impact water quality monitoring was conducted 3 days per week in the reporting period. All parameters were monitored during mid-flood and mid-ebb tides at three water depths for water quality monitoring. The interval between two sets of monitoring has not been less than 36 hours.
- 2.1.5 **Table 2.1** summarizes the monitoring parameters, frequency and duration of the impact water quality monitoring.

Table 2.1 Water Quality Monitoring Parameters, Frequency and Duration

Parameter, unit	Frequency	No. of Depths
 Water Depth(m) Temperature(°C) Salinity(ppt) pH (pH unit) Dissolved Oxygen (DO)(mg/L and % of saturation) Turbidity(NTU) Suspended Solids (SS), mg/L Current velocity (m/s) Direction (in NESW) 	General water quality monitoring: 3 days per week, at mid-flood and mid-ebb tides	3 water depths: 1m below sea surface, mid-depth and 1m above sea bed. If the water depth is less than 3m, mid-depth sampling only. If water depth is less than 6m, mid-depth may be omitted.

2.2 Water Quality Monitoring Locations

2.2.1 Impact water quality monitoring was conducted at eleven monitoring locations during general water quality monitoring as shown in **Figure 2.1**.

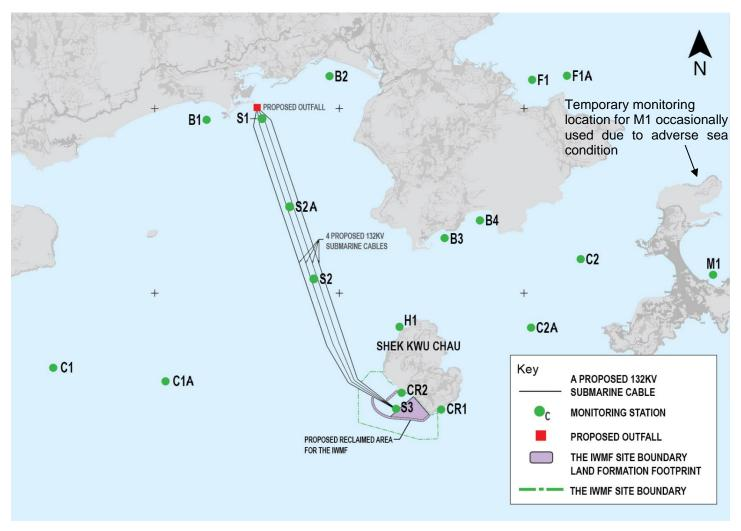


Figure 2.1 Water monitoring locations at Artificial Island near SKC

2.3 Action and Limit Levels

2.3.1 Based on the baseline monitoring data and the derivation criteria presented in the Baseline Monitoring Report, the Action/Limit Levels have been derived and are presented in **Table 2.2** and **Table 2.3** for both dry seasons (October – March) and wet seasons (April – September).

Table 2.2 Derived Action and Limit Levels for Water Quality Monitoring (Dry Season)

Parameters	Action	Limit									
Construction Phas	Construction Phase Impact Monitoring										
DO in mg/L	≤ 7.13	≤ 4									
SS in mg/L	\geq 8 or 120% of control station's SS	\geq 10 or 130% of control station's SS at									
	at the same tide of the same day of	the same tide of the same day of									
	measurement, whichever is higher	measurement, whichever is higher									
Turbidity in NTU	\geq 5.6 or 120% of control station's	≥ 12.81 or 130% of control station's									
	turbidity at the same tide of the same	turbidity at the same tide of the same									
	day of measurement, whichever is	day of measurement, whichever is									
	higher	higher									
Temperature in°C	1.8°C above the temperature recorded at representative control station at the same tide of the same day	2°C above the temperature recorded at representative control station at the same tide of the same day									

Notes:

i. "Depth-averaged" is calculated by taking the arithmetic means of reading of all three depths.

ii. For DO, non-compliance of the water quality limits occurs when monitoring result is lower than the limits.

iii. For turbidity, SS and Salinity, non-compliance of the water quality limits occurs when monitoring result is higher than

Table 2.3 Derived Action and Limit Levels for Water Quality (Wet Season)

Parameters	Action	Limit										
Construction Phas	Construction Phase Impact Monitoring											
DO in mg/L	≤ 5.28	≤ 4										
SS in mg/L	≥ 12 or 120% of control station's SS	\geq 14 or 130% of control station's SS at										
	at the same tide of the same day of	the same tide of the same day of										
	measurement, whichever is higher	measurement, whichever is higher										
Turbidity in NTU	\geq 4.0 or 120% of control station's	\geq 4.3 or 130% of control station's										
	turbidity at the same tide of the same	turbidity at the same tide of the same										
	day of measurement, whichever is	day of measurement, whichever is										
	higher	higher										
Temperature in°C	1.8°C above the temperature recorded at representative control station at the same tide of the same day	2°C above the temperature recorded at representative control station at the same tide of the same day										

Notes:

2.4 Monitoring Results and Observations

2.4.1 As confirmed by the Contractor on 14 October 2020, all DCM works was completed on 14 October 2020, the post DCM water quality monitoring was completed for further 4 weeks (i.e. from 16 October 2020 to 14 November 2020) according to the approved Detailed Plan on Deep Cement Mixing. As all DCM work and post DCM water quality monitoring were completed on 14 November 2020, no water quality monitoring was conducted at S1, S2A and S3 after 14 November 2020. Monitoring results of 6 key parameters: Salinity, DO, turbidity, SS, pH and temperature for general water quality monitoring during the reporting period, are summarized in **Table 2.4**, and results trending are presented graphically in **Appendix C.**

i. "Depth-averaged" is calculated by taking the arithmetic means of reading of all three depths.

ii. For DO, non-compliance of the water quality limits occurs when monitoring result is lower than the limits.

iii. For turbidity, SS and Salinity, non-compliance of the water quality limits occurs when monitoring result is higher than the limits.

Contract No. EP/SP/66/12 Integrated Waste Management Facilities, Phase 1 Keppel Seghers – Zhen Hua Joint Venture 12th Quarterly EM&A Report

Table 2.4 Summary of Regular Impact Water Quality Monitoring Results

		Parameters																																		
						Disso	lved Oxy	gen (mg	;/L)																											
Loc	ations	Salinity (ppt)		Surface & Middle			Bottom			рН		Turbidity (NTU)		Suspended Solids (mg/L)			Temp. (°C)																			
Locations		Apr	Apr May Jun		Apr May Jun		Apr May Jun		Apr May Jun		Apr May Jun		Apr May Jun		Apr May Jun		Apr May Jun		Apr	May	Jun	Apr	May	Jun	Apr	May	Jun	Apr	May	Jun	Apr	May	Jun	Apr	May	Jun
	Avg.	30.89	30.09	30.65	8.88	8.83	9.02	8.96	9.00	9.14	8.40	8.50	8.40	2.9	2.8	2.9	4.83	4.07	3.38	25.1	29.0	29.0														
B1	Min.	29.74	28.57	29.60	7.64	7.28	7.92	7.71	7.61	7.83	8.12	8.09	8.13	2.1	2.0	2.1	2.00	2.00	2.50	20.5	24.6	27.0														
	Max.	32.48	31.78	31.83	10.42	9.82	10.39	10.3	10.0	10.1	8.73	9.06	8.84	3.8	3.9	3.8	12.00	11.00	7.40	28.5	30.4	31.1														
	Avg.	30.85	30.05	30.61	8.91	8.80	9.01	8.86	8.79	9.02	8.40	8.49	8.40	3.0	2.9	2.8	5.26	4.16	3.50	25.2	29.0	29.0														
B2	Min.	29.77	28.63	29.51	7.57	7.79	7.46	7.57	7.67	7.59	8.11	8.16	8.12	2.0	1.8	1.8	2.00	2.00	2.50	20.4	24.7	27.1														
	Max.	32.22	31.53	31.70	10.18	10.00	10.34	10.7	9.96	10.1	8.66	8.96	8.77	4.1	4.0	3.7	14.00	8.00	8.20	28.5	30.4	31.0														
	Avg.	30.90	30.05	30.61	8.92	8.83	8.97	9.00	8.84	9.07	8.41	8.50	8.41	3.0	2.8	2.8	5.28	3.96	3.09	25.3	29.1	29.1														
В3	Min.	29.79	28.41	29.58	7.75	7.40	7.42	7.87	7.17	7.68	8.13	8.18	8.16	2.0	2.0	2.1	2.00	2.00	2.50	20.7	24.7	26.9														
	Max.	32.31	31.64	31.65	10.69	9.85	10.37	10.1	10.0	10.3	8.68	9.02	8.82	4.0	3.9	3.9	11.00	8.00	4.90	28.8	30.3	31.1														
	Avg.	30.91	30.06	30.62	8.84	8.89	8.94	8.88	8.87	9.10	8.41	8.50	8.41	2.9	2.9	2.9	5.48	4.13	3.38	25.3	29.1	29.0														
B4	Min.	29.73	28.45	29.49	7.79	7.86	7.37	7.58	7.58	7.37	8.11	8.11	8.16	2.1	1.9	2.0	2.00	2.00	2.50	20.6	24.8	27.0														
	Max.	32.49	31.63	31.72	10.36	10.05	10.04	10.5	10.0	10.3	8.73	9.07	8.78	4.2	3.8	4.0	14.00	8.00	8.50	28.8	30.4	31.1														
	Avg.	30.89	30.09	30.59	8.93	8.81	8.96	8.82	8.85	9.06	8.40	8.50	8.40	2.9	3.2	3.1	5.22	4.28	3.42	25.1	29.0	28.9														
C1A	Min.	29.77	28.46	29.38	7.60	7.09	7.62	7.63	7.36	7.71	8.08	8.14	8.13	2.0	2.0	2.1	2.00	2.00	2.50	20.4	24.6	27.0														
	Max.	32.55	31.67	31.70	10.70	9.86	10.28	10.2	10.0	10.4	8.69	9.06	8.78	3.9	4.8	4.2	16.00	11.00	9.00	28.7	30.3	31.1														
G2.4	Avg. Min.	30.92	30.07	30.62 29.53	8.88	8.91	8.94	8.96	8.88	9.07	8.39	8.51	8.40	2.9	3.2	3.1	5.17	4.20	3.81	25.2	29.1	29.0														
C2A	Max.	29.76 32.53	28.51 31.78	31.85	7.50 10.76	7.32 10.05	7.60	7.56	7.29 10.0	7.64	8.13 8.64	8.19 9.02	8.11 8.81	2.1 4.0	1.9 4.7	2.3	2.00 12.00	2.00 8.00	2.50 9.80	20.6	24.3 30.3	26.9 31.1														
	Avg.	30.89	30.09	30.62	8.84	8.97	8.99	8.96	8.84	9.01	8.39	8.50	8.40	3.0	2.9	2.9	5.06	3.87	3.41	25.1	29.1	28.9														
CR1	Min.	29.73	28.52	29.49	7.47	7.46	7.66	7.45	7.78	7.69	8.11	8.10	8.13	2.0	2.9	1.9	2.00	2.00	2.50	20.7	24.4	27.0														
CKI	Max.	32.57	31.79	31.85	10.36	10.10	10.19	10.1	10.0	10.4	8.73	8.93	8.78	4.1	4.0	4.1	12.00	9.00	7.60	29.0	30.3	30.9														
	Avg.	30.87	30.04	30.61	8.90	8.88	9.04	8.92	8.84	9.02	8.40	8.49	8.40	2.9	2.9	2.9	5.04	3.95	3.68	25.1	29.0	28.9														
CR2	Min.	29.74	28.57	29.37	7.48	7.15	7.77	7.64	7.67	7.39	8.08	8.13	8.11	2.0	1.7	2.1	2.00	2.00	2.50	20.6	24.5	26.8														
	Max.	32.15	31.75	31.81	10.38	9.99	10.22	10.5	9.85	10.4	8.71	8.99	8.80	3.9	4.1	3.9	15.00	7.00	8.50	28.8	30.2	31.0														
	Avg.	30.92	30.07	30.61	8.85	8.98	9.00	8.91	8.81	8.98	8.40	8.50	8.40	3.0	2.8	2.9	5.08	4.21	3.65	25.2	29.1	29.0														
F1A	Min.	29.71	28.58	29.43	7.47	7.56	7.65	7.73	7.71	7.42	8.12	8.10	8.11	1.9	2.1	2.1	2.00	2.00	2.50	20.5	24.9	27.0														
	Max.	32.52	31.68	31.66	10.71	10.03	10.32	10.3	9.97	10.2	8.67	9.03	8.84	4.0	3.7	4.0	13.00	9.00	9.10	28.5	30.4	31.0														

Acuity Sustainability Consulting Limited

Contract No. EP/SP/66/12 Integrated Waste Management Facilities, Phase 1 Keppel Seghers – Zhen Hua Joint Venture

12th Quarterly EM&A Report

		Parameters																					
			Salinity (ppt)		Dissolved Oxygen (mg/L)																		
Locations		tions			Surface & Middle		Bottom		рН		Turbidity (NTU)		Suspended Solids (mg/L)			Temp. (°C))					
			Apr	May	Jun	Apr	May	Jun	Apr	May	Jun	Apr	May	Jun	Apr	May	Jun	Apr	May	Jun	Apr	May	Jun
		Avg.	30.88	30.09	30.63	8.85	8.78	9.02	8.89	8.80	8.98	8.39	8.49	8.40	3.0	2.8	2.9	5.02	4.25	3.51	25.2	29.1	29.0
H	I1	Min.	29.75	28.65	29.48	7.58	7.08	7.79	7.59	7.75	7.83	8.07	8.16	8.14	2.2	2.0	2.1	2.00	2.00	2.50	20.5	24.6	27.0
		Max.	32.39	31.71	31.81	10.20	10.10	10.38	10.7	10.0	10.1	8.66	9.06	8.77	4.1	3.9	3.8	14.00	10.00	9.70	28.8	30.3	31.0
		Avg.	30.92	30.07	30.62	8.86	8.83	9.05	8.93	8.95	9.06	8.41	8.48	8.41	2.9	2.8	2.8	5.03	4.04	3.82	25.2	29.0	28.9
N	1 1	Min.	29.86	28.43	29.47	7.34	7.25	7.33	7.92	7.15	7.73	8.06	8.16	8.13	1.9	2.0	2.1	2.00	2.00	2.50	20.5	24.8	27.0
		Max.	32.56	31.69	31.67	10.64	10.11	10.41	10.2	10.0	10.3	8.73	8.99	8.76	3.9	4.3	3.8	15.00	8.00	9.10	28.5	30.4	31.0

Notes:

- i. "Avg", "Min" and "Max" is the average, minimum and maximum respectively of the data from measurements conducted under mid-flood and mid-ebb tides at three water depths, except that of DO where the data for "Surface & Middle" and "Bottom" are calculated separately.
- ii. The contractor had queried the abnormal fluctuation of seawater temperature during April 2021.
- iii. The contractor had queried the abnormal high concentration of DO in all water depths, in particular the water samples taken at bottom level, and for all monitoring stations in the last couple of months and there were no trends of decreasing DO levels with increasing temperature during June 2021.
- iv. The contractor had queried the in-situ monitoring data for turbidity and the subsequent SS monitoring when comparing to on site photos taken during water samples on 28 June 2021.

- 2.4.2 All of the monitoring results for DO, turbidity and temperature obtained in the reporting period complied with their corresponding Action and Limit levels, while numbers of result for SS triggered their corresponding Action or Limit Levels, and investigations were conducted accordingly. For the salinity, pH, DO, turbidity, temperature and SS their trends were fluctuated independent to the site activities and presented in **Appendix C**.
- 2.4.3 No major pollution source and extreme weather which might affect the results were observed during the impact monitoring.
- 2.4.4 During the water quality monitoring on 19 April 2021, the location for monitoring station M1 was temporarily changed to the north of Cheung Chau (as shown on **Figure 2.1**) due to strong swell brought by monsoon.
- 2.4.5 The mid-flood monitoring on 28 June 2021 was cancelled due to the adverse weather (black rainstorm signal).
- 2.4.6 During the general water quality monitoring period for April to June 2021, Two (2) of general water quality monitoring results of suspended solids (SS) obtained had exceeded Action Level. None of general water quality monitoring results of SS obtained during the reporting period had exceeded the Limit Level.
- 2.4.7 Details of the exceedance are presented in **Section 8**.
- 2.4.8 Implemented mitigation measures minimizing the adverse impacts on water are listed in the implementation schedule given in **Appendix B**.

3. Noise Monitoring

- 3.1 Noise Monitoring Parameters
- 3.1.1 Impact noise monitoring was conducted weekly in the reporting period between 0700-1900 hours on normal weekdays. Additional impact noise monitoring was conducted weekly in the reporting period between 1900-0700 hours on all days as well as public holidays and Sundays.
- 3.1.2 Construction noise level measured in terms of the A-weighted equivalent continuous sound pressure level (L_{Aeq}). $L_{\text{eq 30min}}$ was used as the monitoring parameter for the time period between 0700 and 1900 hours on normal weekdays. $L_{\text{eq 5min}}$ was used as the monitoring parameter for the time period between 1900 and 0700 hours as well as public holidays and Sundays. **Table 3.1** summarizes the monitoring parameters, frequency and duration of the impact noise monitoring and additional impact noise monitoring.

Table 3.1 Noise Monitoring Parameters, Time, Frequency and Duration

Monitoring Station	Time	Duration	Parameters
	Day time: 0700-1900 hrs (during normal weekdays)	Once per week $L_{eq\;5min}/L_{eq\;30min} (average$ of 6 consecutive $L_{eq\;5min})$	L _{eq} , L ₁₀ & L ₉₀
M1/ N_S1, M2/ N_S2, M3/ N_S3	Evening time: 1900-2300 hrs (including normal weekdays, also public holidays and Sundays)	Once per week L _{eq 5min} (3 sets of L _{eq 5min})	L _{eq} , L ₁₀ & L ₉₀
	Night time: 2300-0700 hrs (including normal weekdays, also public holidays and Sundays)	Once per week $L_{eq 5min}$ (3 sets of $L_{eq 5min}$)	L _{eq} , L ₁₀ & L ₉₀

- 3.2 Noise Monitoring Locations
- 3.2.1 Three noise monitoring locations for impact monitoring and additional impact monitoring at the nearby sensitive receivers are shown in **Figure 3.1**

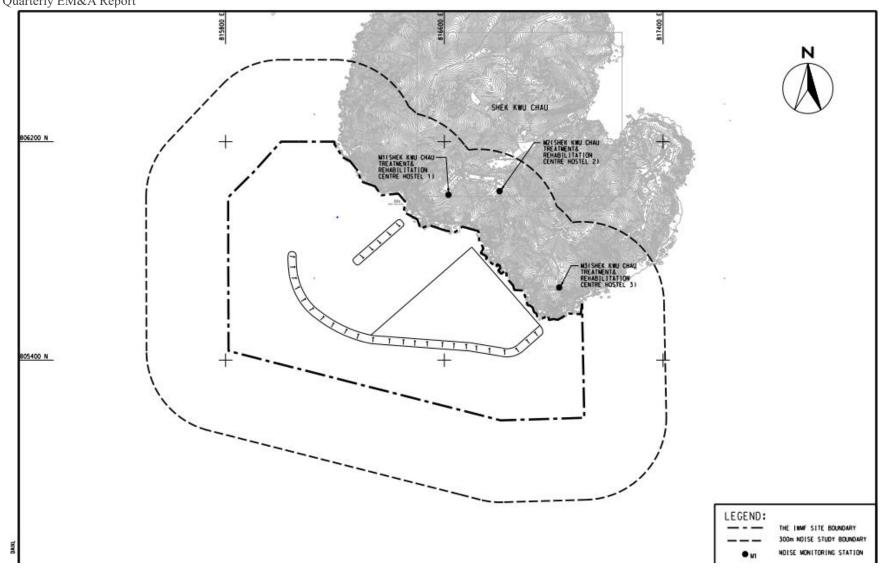


Figure 3.1 Noise monitoring locations at SKC

- 3.2.2 M1, M2 and M3 are Shek Kwu Chau Treatment and Rehabilitation Centre Hostel 1, 2 and 3 respectively of The Society for the Aid and Rehabilitation of Drug Abusers (SARDA) located at southern part of Shek Kwu Chau.
- 3.2.3 Measurements at M1 & M3 were conducted at a point 1m from the exterior of the sensitive receivers building façade and at a position 1.2m above the ground. Measurement setup at M3 has been varying with minor adjustment to minimize the disturbance to the users of Treatment Centre. Measurement at M2 was conducted at a point 1m from building façade of the ceiling of 1st floor level for avoidance of mutual disturbance with users of Treatment Centre. The minor adjustment of monitoring locations, which were in favour to mutual convenience with the users of Treatment Centre, were found with no effect on monitoring result based on on-site observation and experience from the Baseline monitoring of the Project.
- 3.2.4 The noise monitoring stations are summarized in **Table 3.2** below.

Station	NSR ID in EIA Report	Noise Monitoring Location	Type of sensitive receiver(s)	Measurement Type
M1	N_S1	Shek Kwu Chau Treatment & Rehabilitation Centre Hostel 1	Residential	Façade
M2	N_S2	Shek Kwu Chau Treatment & Rehabilitation Centre Hostel 2	Residential	Façade
M3	N_S3	Shek Kwu Chau Treatment & Rehabilitation Centre Hostel 3	Residential	Façade

Table 3.2 Noise Monitoring Location

3.3 Action and Limit Levels

3.3.1 The Action/Limit Levels in line with the criteria of Practice Note for Professional Persons (ProPECC PN 2/93) "Noise from Construction Activities – Non-statutory Controls" and Technical Memorandum on Environmental Impact Assessment Process issued by HKSAR Environmental Protection Department ["EPD"] under the Environmental Impact Assessment Ordinance, Cap 499, S.16 is presented in **Table 3.3.**

Table 3.3 Action and Limit Levels for Noise per Updated EM&A Manual

Time Period	Action	Limit (dB(A))
0700-1900 hrs on normal	When one documented	75 dB(A)
weekdays	complaint is received	/3 db(A)

Notes: If works are to be carried out during restricted hours, the conditions stipulated in the Construction Noise Permit (CNP) issued by the Noise Control Authority have to be followed.

3.4 Monitoring Results and Observations

3.4.1 Impact monitoring for noise impact for daytime was conducted in the reporting period. The impact noise levels at Noise Monitoring Stations at SKC (i.e. M1/ N_S1 to M3/ N_S3) are summarized in **Table 3.5**. Additional impact monitoring during restricted hours was conducted in the reporting period. The additional impact noise levels at Noise Monitoring Stations at SKC (i.e. M1/ N_S1 to M3/ N_S3) are summarized in **Table 3.6** and **Table 3.7** respectively. Trending of the noise monitoring results is presented graphically in **Appendix D**.

- 3.4.2 Major construction activity, major noise source and extreme weather which might affect the results were recorded during the impact monitoring.
- 3.4.3 According to our field observations, the major noise source identified at the noise monitoring stations in the reporting month are summarised in **Table 3.4**. Airconditioner was found to be the major noise source near the monitoring station M3.

Table 3.4 Summary of Field Observation

Monitoring Station	Major Noise Source
M1	Nil
M2	Nil
M3	Air-conditioner

No data from impact monitoring during daytime had exceeded the stipulated limit level at 75 dB(A).

Table 3.5 Summary of Impact Noise Monitoring Results during Daytime (0700 – 1900 hrs)

		Noise in dB(A)												
Location	Ra	inge of Leq 30	min	Ra	inge of L _{10 30})min	Range of L _{90 30min}							
	Apr	May	Jun	Apr	May	Jun	Apr	May	Jun					
1.61	60.0 –	54.9 –	59.5 –	63.7 –	58.3 –	62.6 –	58.1 –	52.7 –	55.1 –					
M1	63.5	59.8	66.5	66.2	63.7	68.3	60.1	58.3	63.7					
3.62	57.8 –	58.5 –	58.6 –	59.6 –	63.1 –	61.3 –	55.3 –	55.3 –	55.8 –					
M2	62.3	62.1	63.7	64.1	65.8	65.7	60.8	59.7	61.8					
142	58.1 –	57.5 –	56.1 –	62.8 –	59.5 –	58.3 –	54.9 –	55.4 –	52.2 –					
M3	64.7	62.8	59.7	67.2	65.2	61.7	61.8	58.6	56.8					

Applicable mitigation measures for construction works are fully implemented as shown in **Appendix B**, where double-glazed windows and air conditioning system were also installed and confirmed operable for the NSRs (N_S1, N_S2 & N_S3).

During the noise monitoring event, frontline staff of ET have inquired the treatment centre users on any noise disturbance from the construction activities at evening and night time, where no complaint and adverse opinions was received.

Data from impact monitoring during evening time and night time were compared with the NCO criteria. Where site inspection and auditing on Contractor's record have shown that the conditions stipulated in the Construction Noise Permit (CNP) issued by the Noise Control Authority for construction works during restricted hours were followed. No inappropriate practice were spotted during evening time and night time construction works, thus the stipulated requirement on noise impact control during night time and evening time was achieved.

Table 3.6 Summary of the Additional Impact Noise Monitoring Results during Evening Time (1900-2300 hrs)

		Noise in dB(A)												
Location	Ra	nge of L _{eq} 5	imin	Ra	nge of L _{10 5}	min	Range of L _{90 5min}							
	Apr	May	Jun	Apr	May	Jun	Apr	May	Jun					
M1	55.1 –	51.5 –	55.1 –	58.9 –	55.6 –	57.8 –	52.6 –	50.3 –	51.6 –					
M1	62.7	56.7	67.4	65.8	58.4	68.2	60.2	55.1	60.5					
140	51.1 –	53.3 –	51.4 –	54.6 –	57.4 –	56.2 –	48.5 –	51.6 –	50.1 –					
M2	64.3	63.0	64.7	66.4	66.7	67.1	61.8	61.4	62.0					
M2	54.3 –	52.9 –	49.2 –	55.9 –	55.7 –	54.7 –	52.7 –	51.4 –	48.5 –					
M3	64.5	61.3	61.4	68.1	63.9	63.5	61.4	59.8	58.3					

Table 3.7 Summary of Additional Impact Noise Monitoring Results during Night Time (2300 – 0700 hrs)

		Noise in dB(A)												
Location	Ra	nge of L _{eq} 5	imin	Ra	nge of L ₁₀ 5	min	Range of L ₉₀ 5min							
	Apr	May	Jun	Apr	May	Jun	Apr	May	Jun					
3.61	50.2 –	50.5 –	52.7 –	54.6 -	53.8 –	54.6 -	48.6 –	48.2 –	49.2 –					
M1	60.1	60.3	61.2	62.3	61.8	62.8	57.3	58.3	58.9					
140	48.6 –	49.8 –	50.7 –	50.6 –	53.7 –	54.2 –	46.2 –	48.2 –	47.8 –					
M2	60.5	59.9	59.7	61.4	61.6	61.9	58.6	57.6	56.3					
142	49.6 –	53.2 –	43.1 –	50.9 –	56.1 –	48.2 –	48.3 –	51.4 –	42.1 –					
M3	58.5	58.9	58.7	60.2	60.3	61.2	56.7	57.6	55.8					

4. WASTE

- 4.1 The waste generated from this Project includes inert construction and demolition (C&D) materials, and non-inert C&D materials. Non-inert C&D materials are made up of general refuse, vegetative wastes and recyclable wastes such as plastics and paper/cardboard packaging waste. Steel materials generated from the project are also grouped into non-inert C&D materials as the materials were not disposed of with other inert C&D materials.
- 4.2 As advised by the Contractor, for C&D waste, no metals were generated and collected by registered recycling collector. No paper was generated on site and collected by registered recycling collector. No plastic waste was collected by registered recycling collector. No chemical waste was collected by licensed chemical waste collector. 130.0m³ of other types of wastes (e.g. general refuse) were generated on site and disposed of at Landfill. 496,198.4 m³ of public fill and 71,590.0 m³ of fill rock were imported during the reporting period.
- 4.3 Chemical waste generated from the cleaning of oil stain and leakage on deck of barges was stored in the chemical waste storage area on the barges.
- 4.4 With reference to relevant handling records and trip tickets of this Project, the quantities of different types of waste generated in the reporting period are summarised in **Table 4.1**. Details of cumulative waste management data are presented as a waste flow table in **Appendix E**.
- 4.5 Although there is not much waste generation in the reporting period from the Project, the Contractor is reminded to sort and store any solid and liquid waste on-site properly prior to disposal.

Contract No. EP/SP/66/12 Integrated Waste Management Facilities, Phase 1 Keppel Seghers – Zhen Hua Joint Venture 12th Quarterly EM&A Report

Table 4.1 Quantities of Waste Generated from the Project

		Actual Q	Quantities of I	nert C&D Ma	aterials Gener	Actual Quantities of C&D Wastes Generated Monthly								
Reporting Month	Total Quantity Generated	Hard Rock and Large Broken Concrete (see Note 1)	Reused in the Contract	Reused in other Projects	Disposed as Public Fill		Imported Fil		Metals	Paper / cardboard packaging	Plastics (see Note 2)	Chemical Waste		Others, e.g. general refuse (see
			Contract			Sand	Fill	Rock		puckaging	2)			Note 3)
	(in ,000m ³)	(in ,000m ³)	(in ,000m ³)	(in ,000m ³)	(in ,000m ³)		(in ,000m ³)		(in ,000kg)	(in ,000kg)	(in ,000kg)	(in ,000kg)	(in ,000L)	(in ,000m ³)
Apr 2021	0	0	0	0	0	0	161.2956	27.2810	0	0	0	0	0	0.0130
May 2021	0	0	0	0	0	0	193.3300	20.5265	0	0	0	0	0	0.0715
Jun 2021	0	0	0	0	0	0	141.5728	23.7825	0	0	0	0	0	0.0455

Notes:

- 1. Broken concrete for recycling into aggregates.
- 2. Plastic refer to plastic bottles / containers, plastic sheets / foam from packaging materials.
- 3. Use the conversion factor: 1 full load of dumping truck being equivalent to 6.5 m³ by volume.

5. CORAL

5.1 Coral Monitoring Parameters

- 5.1.1 Ten (10) tagged coral colonies at each site of suggested control site and indirect impact site are being monitored weekly for the first month and followed by monthly monitoring for three months. The selected Control Site is located at Yuen Kong Chau of Soko Islands about 7 km away from the project area. After the hitting of super typhoon Mangkhut in mid-September 2018, the coral re-tagging activities at indirect impact site and control site were conducted in November and December 2018 respectively. Tagged coral colonies at the proposed recipient site are being monitored quarterly for one year and the last post-translocation coral monitoring was completed on 28 Mar 2019. The selected recipient site R3 is located the opposite side of the Project area at about 2 km away.
- 5.1.2 Monitoring recorded the following parameters (using the same methodology adopted during the pre-translocation survey); the size, presence, health conditions (percentage of mortality/bleaching) and percentage of sediment of each trans-located coral colony. The general environmental conditions including weather, sea, and tidal conditions of survey sites were monitored.
- 5.1.3 Health status of coral was assessed by the following criteria:
 Hard coral: Percentage of surface area exhibiting partial mortality and blanched/bleached area of each coral colony and degree of sedimentation.

5.2 Coral Monitoring Locations

Location of the ten tagged coral colonies at each of the proposed indirect impact site, control site, the recipient site R3 and REA transect at proposed indirect impact site are shown in **Figure 5.1**, **Figure 5.2** and **Figure 5.3** respectively:

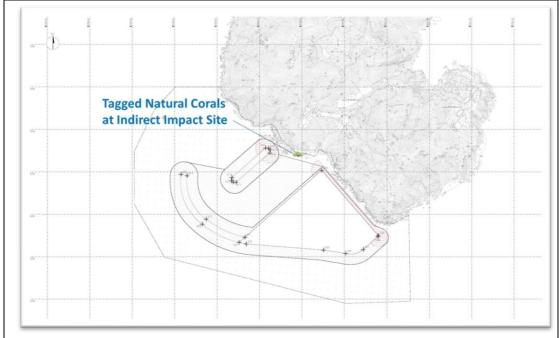


Figure 5.1 Tagged Natural Corals at Indirect Impact Site Near SKC for re-tagging after typhoon Mangkhut



Figure 5.2 Tagged Natural Corals at Control Site Near Yuen Kong Chau for retagging after typhoon Mangkhut



Figure 5.3 Tagged Translocation Corals at Recipient Site R3 near SKC

5.2.1 The GPS coordinates of the tagged coral colonies and retagged coral colonies at both indirect impact site, control site and recipient site R3 were shown in **Table 5.1**, **Table 5.2** and **Table 5.3** respectively.

Table 5.1 Tagged Natural Corals during Baseline and Re-tagged Natural Corals after Typhoon Manghkut at Control Site near Yuen Long Chau

Coral # note i	GPS	Coordinates
1	N22°09'45.96"	E113°54'57.81"
2R	N22°11'29.12"	E113°59'09.01"
3	N22°09'45.81"	E113°54'57.78"
4	N22°09'45.70"	E113°54'57.95"
5R	N22°11'29.10"	E113°59'09.18"
6	N22°09'45.75"	E113°54'58.02"
7R	N22°11'29.17"	E113°59'08.86"
7	N22°09'45.65"	E113°54'57.94"
8	N22°09'45.53"	E113°54'57.90"
9	N22°09'46.23"	E113°54'54.70"
10R	N22°11'29.18"	E113°59'08.91"

Notes:

Table 5.2 Re-tagged Natural Corals after Typhoon Manghkut at Indirect Impact Site near SKC

Coral # note i	GPS	Coordinates
11R	N22°11'29.14"	E113°59'08.92"
12R	N22°11'29.12"	E113°59'09.01"
13R	N22°11'29.11"	E113°59'09.07"
14R	N22°11'29.13"	E113°59'09.12"
15R	N22°11'29.10"	E113°59'09.18"
16R	N22°11'29.07"	E113°59'09.23"
17R	N22°11'29.17"	E113°59'08.86"
18R	N22°11'29.14"	E113°59'08.94"
19R	N22°11'29.20"	E113°59'08.81"
20R	N22°11'29.18"	E113°59'08.91"

Notes:

Table 5.3 GPS Coordinates of Recipient Site R3

Site	GPS	Coordinates			
R3	N22°11'43.69"	E113°28.99"			

5.3 Action and Limit Levels

5.3.1 Monitoring result was reviewed and compared against the below Action Level and Limit Level (AL/LL) as set with the below **Table 5.4** and **Table 5.5**.

i. The re-tagged corals were marked as #**R**.

i. The re-tagged corals were marked as ##**R**.

Table 5.4 Action and Limit Levels for Construction Phase Coral Monitoring

Parameter	Action Level	Limit Level
	If during Impact Monitoring	If during Impact Monitoring a
	a 15% increase in the	25% increase in the
	percentage of partial	percentage of partial
	mortality on the corals	mortality on the corals occurs
	occurs at more than 20% of	at more than 20% of the
Mortality	the tagged indirect impact	tagged indirect impact site
	site coral colonies that is not	coral colonies that is not
	recorded on the tagged	recorded on the tagged corals
	corals at the control site,	at the control site, then the
	then the Action Level is	Limit Level is exceeded.
	exceeded.	

Table 5.5 Action and Limit Levels for Post-Translocation Coral Monitoring

Parameter	Action Level	Limit Level
Mortality	If during Post-Translocation Monitoring a 15% increase in the percentage of partial mortality on the corals occurs at more than 20% of the translocated coral colonies that is not recorded on the original corals in the	If during Post-Translocation Monitoring a 25% increase in the percentage of partial mortality on the corals occurs at more than 20% of the translocated coral colonies that is not recorded on the original corals in the recipient
	recipient site, then the Action Level is exceeded.	site, then the Limit Level is exceeded.

5.4 Monitoring Results and Observations

- 5.4.1 Ten (10) hard coral colonies were monitored at each site of Control and Indirect Impact sites as suggested in the Construction Phase Monitoring Plan. The general health conditions (size, mortality, bleaching and sediment) were recorded and summarized in **Table 5.7** and **Table 5.8**. Photos of each tagged coral colonies were taken during the monitoring activities and shown in **Appendix F.**
- 5.4.2 The 10th quarterly coral monitoring during construction phase at both Indirect Impact Site and Control Site was conducted on 28 June 2021 and the weather condition was summarized in **Table 5.6**.

Table 5.6 Weather Condition for the $10^{\rm th}$ Quarterly Coral Monitoring during Construction Phase at both Indirect Impact Site and Control Site

Date	Condition	Average Underwater Visibility
28 June 2021	Southwest wind force 3-4,Raining Day	Less than 0.5m

Contract No. EP/SP/66/12 Integrated Waste Management Facilities, Phase 1 Keppel Seghers – Zhen Hua Joint Venture 12th Quarterly EM&A Report

Table 5.7 Sizes, Condition, Mortality, Bleaching and Sediment of 10 Natural Coral Colonies at Control Site of 10th Quarterly Coral Monitoring (28 June 2021) during 34th to 36th Months Construction Phase Monitoring

G 1 #	Smarias	Size (cm) – Max.	C 1'.c'	Mortality (%)		Bleachi	ng (%)	Dec 2018) 0	nt (%)
Coral #	Species	Diameter	Condition	Baseline (26 Jun 2018 & 3 Dec 2018)	28 Jun 2021	Baseline (26 Jun 2018 & 3 Dec 2018)	28 Jun 2021	(26 Jun 2018 & 3	28 Jun 2021
1	Goniopora stutchburyi	25	Fair	0	0	0	0	0	0
2R	Goniopora stutchburyi	10	Good	0	0	0	0	0	0
3	Psammocora superficialis	18	Fair	0	0	0	0	0	0
4	Turbinaria peltata	13	Good	0	0	0	0	0	0
5R	Goniopora stutchburyi	18	Good	0	0	0	0	0	0
6	Cyphastrea serailia	43	Fair	0	0	0	0	0	0
7R	Coscinaraea sp.	15	Good	0	0	0	0	0	0
8	Goniopora stutchburyi	21	Good	0	0	0	0	0	0
9	Goniopora stutchburyi	11	Fair	0	0	0	0	0	0
10R	Goniopora stutchburyi	20	Good	0	0	0	0	0	0

Notes:

i. The re-tagged corals were marked as ##R.

Contract No. EP/SP/66/12 Integrated Waste Management Facilities, Phase 1 Keppel Seghers – Zhen Hua Joint Venture 12th Quarterly EM&A Report

Table 5.8 Sizes, Condition, Mortality, Bleaching and Sediment of 10 Natural Coral Colonies at Indirect Impact Site of 10th Quarterly Coral Monitoring (28 June 2021) during 34th to 36th Months Construction Phase Monitoring

Coral #	Species	Size (cm) – Max.	Condition	Mortali	ity (%)	Bleach	ing (%)	Sedimer	nt (%)
		Diameter		Baseline (23 Nov 2018)	28 Jun 2021	Baseline (23 Nov 2018)	28 Jun 2021	Sediment (%) Baseline (23 Nov 2018) 28 Jun 2021 0 0 0 0 0 0 0 0 0 0 0 0 0 0 0 0 0 0 0 0 0 0 0 0 0 0 0 0 0 0	
11R	Cyphastrea serailia	48	Good	0	0	0	0	0	0
12R	Favites chinensis	27	Good	0	0	0	0	0	0
13R	Turbinaria peltata	21	Good	0	0	0	0	0	0
14R	Favites chinensis	8	Good	0	0	0	0	0	0
15R	Goniopora stutchburyi	11	Good	0	0	0	0	0	0
16R	Psammocora superficialis	27	Good	0	0	0	0	0	0
17R	Favites chinensis	15	Good	0	0	0	0	0	0
18R	Psammocora superficialis	39	Good	0	0	0	0	0	0
19R	Psammocora superficialis	42	Good	0	0	0	0	0	0
20R	Psammocora superficialis	29	Good	0	0	0	0	0	0

Notes:

i. The re-tagged corals were marked as ##R.

- 5.4.3 The re-tagging activity had been done at both Indirect Impact Site and Control Site on November 2018 and December 2018 respectively. A total of 20 tagged coral colonies (10 at control site and 10 at indirect impact site including the re-tagged coral colonies) were monitored. Similar to the baseline results performed in June, November and December 2018 and the results of the previous five quarterly coral monitoring during construction phase, the health condition of all tagged and re-tagged coral colonies at Indirect Impact Site and Control site were good in general. No increased mortality was recorded during the survey in June 2021.
- 5.4.4 No sediment, bleaching or increased mortality in the general condition of coral colonies were observed during the 10th quarterly coral monitoring period. No deterioration of the coral community was observed in the ecological monitoring results when compared with the baseline ecological monitoring results. There is no AL/LL exceedance during the monitoring period.

6. MARINE MAMMAL

6.1 Survey Methods

6.1.1 Vessel-based Line-transect Survey

For the vessel-based marine mammal surveys, the monitoring team adopted the standard line-transect method (Buckland et al. 2001) as same as that adopted during the EIA study and pre-construction phase monitoring to allow fair comparison of marine mammal monitoring results.

Eight transect lines are set at Southeast Lantau survey area, including Shek Kwu Chau, waters between Shek Kwu Chau and the Soko Islands, inshore waters of Lantau Island (e.g. Pui O Wan) as well as southwest corner of Cheung Chau as shown in **Figure 6.1** below:

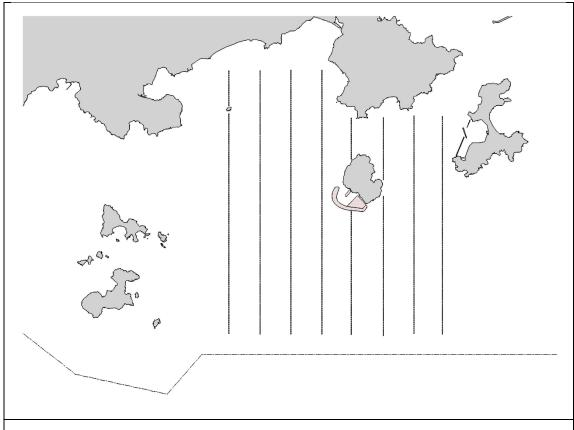


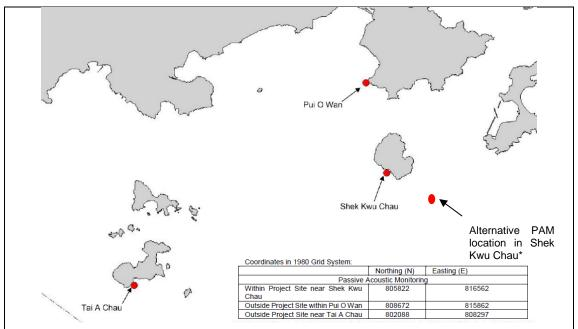
Figure 6.1 Line Transects for Marine Mammal Surveys

In comparison to the baseline monitoring results, results from the analyzed construction phase monitoring data would allow the detection of any changes of their usage of habitat, in response to the scheduled construction works.

6.1.2 Passive Acoustic Monitoring (PAM)

The PAM aims to study the usage of an area by Finless Porpoise by using an array of automated static porpoise detectors (e.g. C-POD) which would be deployed at different locations to detect the unique ultra-high frequency sounds produced by Finless Porpoise. During the construction period, the PAM survey will be conducted including placement of two passive porpoise detectors outside the Project Area as control site (i.e.

within Pui O Wan and to the south of Tai A Chau) and one porpoise detector within the Project Area (i.e. near Shek Kwu Chau) as shown in **Figure 6.2** below.



Note*: The alternative PAM device adjacent to the Project site was deployed from 5 Mar to 11 Apr 2019, which contained a full 37 days acoustic monitoring data set. After the confirmation of loss of the original PAM within the Project site, this data set was proposed to replace that of the original one, as consulted with AFCD accordingly.

Figure 6.2 Locations of Passive Acoustic Monitoring

These three detectors will be deployed on-site to carry out 24-hours monitoring for a period listed as **Table 6.1** below during the construction phase.

Table 6.1 PAM Deployment Period

Season	Months	Deployment Period
Peak Season	December, January, February,	At least 30 days during the peak
	March, April or May	months of porpoise occurrence
		in South Lantau waters

- 6.1.2.1 The automated static porpoise detectors shall detect the presence and number of finless porpoise and Chinese White Dolphins respectively over the deployment period, with the false signal such as boat sonar and sediment transport noise distinguished and filtered out. The detectors shall be deployed and retrieved by professional dive team on the seabed of the three selected location shown in **Figure 6.2**. During each deployment, the C-POD unit serial numbers as well as the time and date of deployments shall be recorded. Information including the GPS positions and water depth at each of the deployment locations shall also be obtained.
- 6.1.2.2 The diel patterns (i.e. 24-hour activity pattern) of finless porpoise occurrence among the three sites at Shek Kwu Chau, Tai A Chau and Pui O Wan shall be analyzed. Peaks and troughs of finless porpoise occurrence per hour of day would be identified and compared with the results obtained from pre-construction monitoring.
- 6.1.3 Land-based Theodolite Tracking

The Land-based Theodolite Tracking study would use the same station as in the AFCD monitoring study(same as the baseline monitoring location), which is situated at the southwest side of Shek Kwu Chau (GPS position: 22°11.47' N and 113°59.33' E) as shown in below **Figure 6.3**. The station was selected based on its height above

sea level (at least 20 metres), close proximity to shore, and relatively unobstructed views of the entire Project Area to the southwest of Shek Kwu Chau. The height of the Shek Kwu Chau Station established by the HKCRP team is 74.6 m high at mean low water, and only a few hundred metres to the IWMF reclamation site, which is ideal for the purpose for the present behavioural and movement monitoring of finless porpoises as well during construction phase considering there as an un-obstructed vantage point at a height above the Project Site.

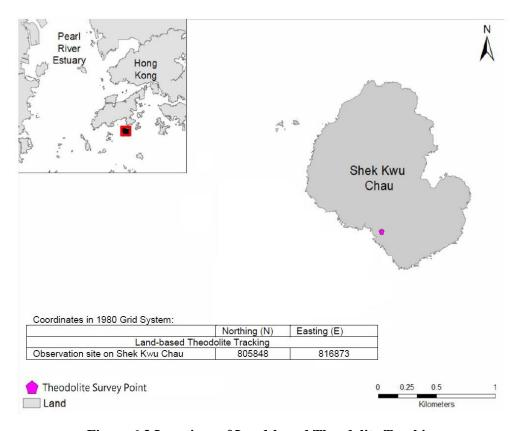


Figure 6.3 Locations of Land-based Theodolite Tracking

6.1.3.1 During the construction phase, Land-based Theodolite Tracking will be carried out for approximately six hours of tracking for each day of field work for a period listed as **Table 6.2** below, preferably at the initial stage of the construction period (i.e. December 2018 to May 2019).

Table 6.2 Land-based Theodolite Tracking Survey Period

Season	Months	Survey Period
Peak Season	December, January, February,	30 days during the peak months
	March, April or May	of porpoise occurrence in South
	-	Lantau waters

6.1.3.2 The monitoring period for land-based theodolite tracking will be proposed to be overlapped with the PAM. The monitoring team consists of one experienced theodolite operator and at least two field observers for assistance. To conduct theodolite tracking, the observers will search systematically for Finless Porpoise using the unaided eye and 7 x 50 handheld binoculars on each survey day throughout the study area. When an individual or group of porpoises is located, a theodolite tracking session will be initiated and focal follow methods will be used to track the porpoise(s). Behavioural state data (i.e. resting, milling, travelling, feeding and socializing) shall also be recorded every 5 minutes for the focal individual or group.

Positions of porpoises and boats shall be measured using a digital theodolite connected to a laptop computer. This tracking survey will be conducted during the peak season between December 2018 and May 2019 for 30 surveys spanning across 15-16 weeks during the peak season to provide good temporal coverage during the initial stage of the construction period.

6.2 Specific Mitigation Measures

6.2.1 Monitored exclusion zones

During the installation/re-installation/relocation process of floating type silt curtains, in order to avoid the accidental entrance and entrapment of marine mammals within the silt curtains, a monitored exclusion zone of 250 m radius from silt curtain should be implemented and monitored by competent Marine Mammal Observers (MMOs). Marine Mammal Exclusion Zone (MMEZ) would also be implemented for precautionary purpose for DCM works.

6.2.2 Marine mammal watching plan

Upon the completion of silt curtain installation/re-installation/relocation, marine mammal watching plan would be implemented to observe the presence of any marine mammal around the localized silt curtain or being trapped by the localized silt curtain.

6.3 Results and Observations

6.3.1 Vessel-based Line-transect Survey

Five monthly surveys were conducted during the reporting period. As this is covering designated peak season (December – May) and non-peak season (June-November), four surveys were completed in April and May 2021 while one survey was completed in June 2021 respectively. A total on effort (transects only) survey length of 202.9 km was completed, 132.8 km at Beaufort Sea State 2 or better (**Table 6.3**). One (1) opportunistic Finless Porpoise sighting was recorded; and the details of recorded sightings were summarized (**Table 6.4**).

Table 6.3 Summary	of Vessel-has	ed Line-transec	t Survey Effort
I airic v.s iyumma v	ui v cooci-iiao	cu miic-u ansce	t mui vev immut

Date	Area*	Beaufort	Effort (km)	Season	Vessel	Effort Type**	
		1	3.8		SEAMAR		
7 Apr 2021	SEL	2	26.4	SPRING	SEAMAK HK	P	
		3	10.0		пк		
		2	15.3		SEAMAR		
20 Apr 2021	SEL	3	17.1	SPRING	SEAWAK HK	P	
		4	8.5		пк		
4 May 2021	SEL	1	41.1	SPRING	SEAMAR HK	P	
		2	6.7		CEAMAD		
18 May 2021	SEL	3	14.6	SPRING	SEAMAR	P	
		4	18.9		HK		
		1	5.9		CEAMAD		
25 June 2021	SEL	2	33.6	SUMMER	SEAMAR HK	P	
	F: (1	3	1.0		111X		

^{*} As shown in **Figure. 6.1**

^{**} P (from AFCD) denotes the ON EFFORT survey on the transect line, not the adjoining passages

Table 6.4 Summary of Sightings Recorded during April 2021 to June 2021 of Vesselbased Line-transect Survey Effort

Date	Species	Sighting No.	Time	Group Size	PSD	Behaviour	Lat.	Long.	Area	Effort	Season
4 May 2021	Finless Porpoise	97	9:40	8	N/A	Travelling	22.21828	114.0667	SEL	Opp	SPRING

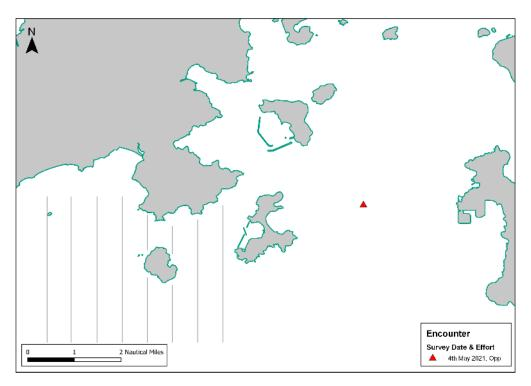


Figure 6.4 Location of sightings recorded during April to June 2021 Vessel-based Line-transect Survey

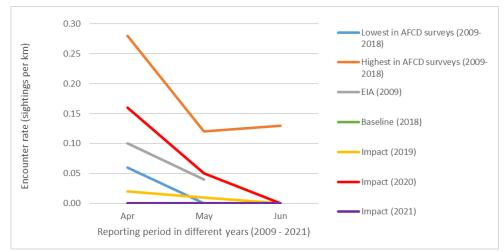


Figure 6.5 Plot of encounter rate during April to June in 2009 – 2021 from different surveys

6.3.1.1 A review of the long term AFCD marine mammal monitoring programme, the EIA and the pre-construction baseline monitoring report for this project was conducted. Both the EIA and the pre-construction baseline monitoring were conducted during the peak porpoise months Dec 2008 to May 2009 and Feb to April 2018, respectively.

The AFCD long term monitoring data and impact monitoring in 2019 and 2020 should be compared directly to Impact Survey results of the reporting periods.

- 6.3.1.2 A review of the Beaufort Sea state survey conditions between 2009 and 2019 (only data available from AFCD at time of writing; (AFCD 2018; 2017; 2016; 2015; 2014; 2013; 2012; 2011; 2010)) shows that survey conditions in April and June 2021 were within the % limits of previous AFCD surveys, similar to impact monitoring surveys conducted in 2021.
- 6.3.1.3 A review of all the porpoise sightings in the survey area for April to June between 2009-2020 indicates that there are fluctuations between the number of sightings usually recorded in April to June. Given the similar survey conditions and the encounter rate recorded for porpoise in the project area during the reporting period, the encounter rate in effort for April to June 2021 was 0.00km⁻¹ respectively (see **Figure 6.5**), it is noted that the encounter rate of impact survey is low when compared to other years and other survey types. It is noted that the peak season of finless porpoise is coming to an end and that works at IWMF are increasing, both which may impact encounter rates. It is also noted that the impact survey focuses on a relatively small populations of highly mobile individuals and the survey area conducted for this monitoring is very small.
- 6.3.1.4 Data and records of the implemented mitigation measures, including construction vessel routing and speed control, marine mammal watching plan and avoidance of noisy work during the peak season, are collected form the Contractor and now under detail review. As surveys continue for this project, data shall be constantly reevaluated across survey months to discern trends and impacts, if any.
- 6.3.2 PAM and Land-based Theodolite Tracking
- 6.3.2.1 30 days of PAM surveys were started at 1 May 2019 and completed until the end of May 2019. Multiple PAM systems were deployed at three sites. The PAM system located at the IWMF was lost, however, an alternative data set has been identified. The PAM systems at the two control sites Tai A Chau and Pui O were recovered on 3 August 2019. A summary of marine mammal detections shows that porpoise were recorded every day of deployment at each site, but at varying frequencies. The detailed theodolite result was presented in 17th Monthly EM&A report (November 2019) while detailed PAM result was presented in 18th Monthly EM&A report (December 2019).
- 6.3.2.2 For the baseline study, the DPM for each site was 11,160 (Shek Kwu Chau), 16,089 (Tai A Chau) and 3645 (Pui O Wan), totalling 30,894 DPM across all three sites, compared to DPMs of 4740 (Shek Kwu Chau), 7725 (Tai A Chau) and 23,986 (Pui O Wan), totalling 36,451 DPM, for the impact phase study. As the impact phase study was longer than the baseline study, it is not appropriate to directly compare total counts of DPM, however, the DPM rate (the average number of detections per day) for each site can be more directly compared. During the baseline study, Shek Kwu Chau averaged 338.2 DPM per day compared to 124.8 DPM per day, during the impact phase study. This showed a decrease in the daily average of porpoise detection at Shek Kwu Chau. During the baseline study, Tai A Chau averaged 487.6 DPM per day compared to 179.7 DPM per day, during the impact phase study. This showed a decrease in the daily average of porpoise detection at Tai A Chau. During the baseline study, Pui O Wan averaged 98.5 DPM per day compared to 557.8 DPM per day, during the impact phase study. This showed a significant increase in the daily average of porpoise detections at Pui O Wan (Table 6.6).

6.3.2.3 Overall, the PAM study showed that porpoise continue to consistently utilise the Shek Kwu Chau habitat immediately adjacent to the IWMF construction activities, although to a lesser degree than that prior to construction activities. In addition, the Pui O Wan site, which is 2.5 km away from the IWMF construction area, was also consistently utilised during the impact phase PAM study. A continued assessment of fine scale habitat use, particularly through PAM which yields large quantities of data, would allow a more comprehensive assessment of the EIA predictions.

Table 6.6 Summary Statistic Comparison of Baseline (2018) and Impact Phase (2019)

Passive Acoustic Monitoring

			Baseline data						
Site	Unit ID	Start	End	Days	DPD % Days	Total DPM	DPM /Day	% False Positive DPM	Time Lost %
Shek Kwu Chau	2891	2018/02/09	2018/03/13	32.11	100	11160	338.2	0.0	1.00
Tai A Chau	2868	2018/02/09	2018/03/13	32.5	100	16089	487.6	1.0	2.00
Pui O Wan	2891	2018/03/13	2018/04/17	34.85	97.3	3645	98.5	2.0	31.87
Total				99.01		30894	312.0		
			Impact Phase						
Site	Unit ID	Start	End	Days	DPD % Days	Total DPM	DPM /Day	% False Positive DPM	Time Lost %
Shek Kwu Chau	IWMF_BU_20190305_01	2019/03/05	2019/04/11	37.91	100	4740	124.8	0.0	0
Tai A Chau	IWMF_20190411_02	2019/04/11	2019/05/23	41.94	100	7725	179.7	0.0	0
Pui O Wan	IWMF_20190411_01	2019/04/11	2019/05/23	42.02	100	23986	557.8	0.0	0
Total				121.9		36451	299.1		

- 6.3.2.4 Theodolite surveys were completed in May 2019. In total, thirty four days of theodolite tracking were completed between February May 2019, comprising 167 hours and 49 minutes of observation. No Chinese white dolphin was observed and only one finless was recorded. The finless porpoise encounter rate was calculated as 0.006 finless porpoise per hour, in all weather conditions.
- 6.3.2.5 A total of 2620 vessels of ten different types were observed and tracked within or in the proximity of the IWMF construction site. These comprised fishing boats (236), speed boats (29), container boats (155), government boats (22), high speed ferries (53), others (13) and IWMF-Related construction platforms (974), tug boats(240), transportation boats (363), construction boats (531 and approximately 8 buoys were present marking the site boundary. The detailed Land-based Theodolite Tracking Report was presented in 5th Quarterly EM&A report and 17th Monthly EM&A report.
- 6.3.2.6 The baseline theodolite tracking was conducted immediately prior to and during the site preparation activities of the site. The baseline data records a decrease in porpoise sightings as site preparation activities commenced and notes that the decrease was most likely due to the onset of site preparation activities. The impact theodolite tracking conducted for this study records a marked increase in the number of Project related vessels and platforms and, in agreement with baseline conclusions, shows a concomitant decrease in finless porpoise sightings.
- 6.3.2.7 Photo records of the marine mammal monitoring taken during the reporting period are presented in **Appendix G**.

7. WHITE-BELLIED SEA EAGLE

7.1 WBSE Monitoring Parameters

- 7.1.1 The objective of the construction phase monitoring should be to verify the utilisation of the area by WBSE, their responses to construction disturbance, as well as the effectiveness of the proposed mitigation measures. Throughout the construction phase, field surveys should be conducted twice per month during their core breeding season (from December to May), and once per month outside their core breeding season (from June to November). The monitoring frequency should be increased to weekly during the incubation period of each year. In order to confirm their foraging ground near the construction site, it is necessary to conduct daily monitoring during the first week of nestling period in each year.
- 7.1.2 Since the location of the WBSE nest was located at the southwest of SKC within the hillside shrubland, it is impossible to observe the eggs during incubation period. Therefore, monitoring with increased frequency during incubation period could not be carried out. Daily monitoring will be carried out once any chick is recorded during the monitoring day.

7.2 Results and Observations

7.2.1 Five monitoring surveys for monthly construction phase were conducted during the reporting period. Since there is no landing point along the western part of SKC, boat survey was used for the monitoring survey. In order to increase the chance of finding the WBSEs, monitoring survey was carried out either early in the morning or later in the afternoon. The weather conditions of monitoring survey were shown in **Table 7.1**.

Condition Temperature ($^{\circ}$ C) Date North-east wind force 4 15th April 2021 27 Sunny Southwest wind force 4 to 5 29th April 2021 31 Sunny South wind force 3 to 4 13th May 2021 32 Sunny South wind force 4 27th May 2021 30 Sunny Southwest wind force 3 to 4 28th June 2021 27 Raining Day

Table 7.1 Weather Conditions during the WBSE Monitoring (Monthly)

- 7.2.2 Two WBSE adults were recorded near SKC island during the survey in April, May and June 2021. No abnormal behaviour of the adults was recorded during the reporting period. All marine works during the monitoring period did not show any impact to the WBSE.
- 7.2.3 No disturbances from anthropogenic activities on the island were recorded during the monitoring survey. No invasion of other fauna species was recorded as well.

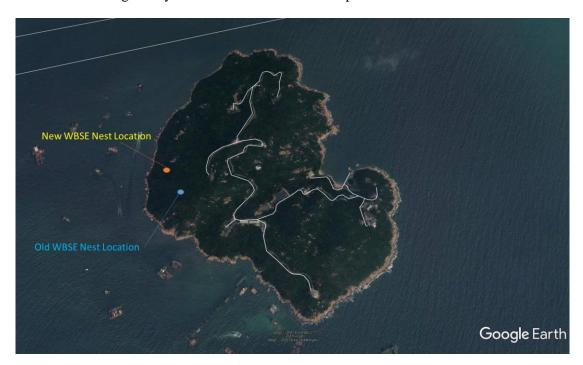


Figure 7.1 Location of WBSE Nest on SKC

- 7.2.4 No invasion of other fauna species was recorded and no sign of using the construction site as a foraging ground was recorded as well.
- 7.2.5 During the reporting period, no abnormal behaviour of the recorded adults and chick was shown. All marine works during the thirty-fourth to thirty-sixth months construction period did not show any influence on the WBSE.
- 7.2.6 Photo records of the WBSE taken during the reporting period are presented in **Appendix H**.

8. SUMMARY OF MONITORING EXCEEDANCE, COMPLAINTS, NOTIFICATION OF SUMMONS AND PROSECUTIONS

- 8.1 No exceedance of the Action and Limit Levels of the regular construction noise, coral and WBSE monitoring was recorded during the reporting period.
- 8.2 During the general water quality monitoring period for April to June 2021, two (2) of general water quality monitoring results of suspended solids (SS) obtained had exceeded Action Level. None of general water quality monitoring results of SS obtained during the reporting period had exceeded the Limit Level.
- 8.3 Investigations carried out immediately for each of the exceedance cases during the reporting period had shown that these exceedances were unrelated to the Project.
- 8.4 The Contractor has been reminded that all measures recommended in the deposited Silt Curtain Deployment Plan shall be fully and properly implemented for the Project as per Clause 2.6A of the FEP.
- 8.5 No notification of summons and prosecution was received in the reporting period.
- 8.6 Statistics on complaints, notifications of summons and successful prosecutions are summarized in **Appendix I**.

9. EM&A SITE INSPECTION

- 9.1 Site inspections were carried out on a weekly basis to monitor the implementation of proper environmental pollution control and mitigation measures under the Contract. Site inspections were carried out at the Site Portions 1, 1A, 1B during the reporting period. Portions 1, 1A & 1B were the sites near SKC within the Site boundary.
- 9.2 Joint site inspection with IEC was carried out on a monthly basis.
- 9.3 Minor deficiencies were observed during weekly site inspection. Key observations during the site inspections are summarized below:
 - Soil was accumulated on the edge of the barge
 - Prevention actions for oil/chemical spillage were not carried out properly
 - Chemical was not stored properly at designated storage place
 - The updated Construction Noise Permit (CNP) was not presented on-site
 - Construction Noise Permit (CNP) and Environmental Permit (EP) were not presented on the barge
 - Excessive black smoke was emitted from engine of the barge
 - Dust control measures to exposed earth surface and stockpile of dusty material were not carried out properly
 - Filling material was not stored properly at loading points
 - Recyclable material was not separately stored from the general waste
 - Soil was accumulated on the surface of the concrete block at loading points for filling material
- 9.4 The Contractor had rectified all of the observations identified during environmental site inspections in the reporting period.
- 9.5 According to the EIA Study Report, Environmental Permit, contract documents and Updated EM&A Manual, the mitigation measures detailed in the documents, except the silt curtain system, are implemented as much as practical during the reporting period. An updated Implementation Status of Environmental Mitigation Measures (EMIS) is provided in **Appendix B**.

10. CONCLUSION AND RECOMMENDATIONS

- 10.1 This 12th Quarterly Environmental Monitoring and Audit (EM&A) Report summarizes the EM&A works undertaken during the period from 1 April 2021 to 30 June 2021 in accordance with the Updated EM&A Manual and the requirement under EP- 429/2012/A and FEP-01/429/2012/A.
- 10.2 Construction noise, water quality, construction waste, coral, marine mammal and White-Bellied Sea Eagle (WBSE) monitoring were carried out in the reporting period. No project-related exceedance of the Action and Limit Levels was recorded during the reporting period.
- 10.3 Weekly environmental site inspections were conducted during the reporting period. Environmental deficiencies were observed during site inspection and were rectified.
- 10.4 According to the environmental site inspections performed in the reporting period, the Contractor was reminded to pay attention on on-site housekeeping, and the proper storage of the chemicals and construction waste.
- 10.5 Regarding to the deployment of silt curtains as a principal water quality impact mitigation measures on various marine works, the Contractor has been reminded to follow strictly to the design and checking procedure as specified in the Silt Curtain Deployment Plan. The Contractor has been reminded to pay extra attention on the status of deployed silt curtain. The Contractor is reminded that all measures recommended in the deposited silt curtain deployment plan shall be fully and properly implemented for the Project as per EP condition 2.6 of the FEP.
- 10.6 No environmental complaint was received in the reporting period.
- 10.7 No notification of summons or prosecution was received since commencement of the Contract.
- 10.8 The ET will keep track on the construction works to confirm compliance of environmental requirements and the proper implementation of all necessary mitigation measures.

Contract No. EP/SP/66 Integrated Waste Mana	/12 gement Facilities, Phase 1	Keppel Seghers – Zhen Hua Joint Venture
Appendix A	Master Programme	

さ買る格数- KEPPELSEGHERS-ZHE	NAMES ASSOCIATION OF THE PROPERTY OF THE PROPE													
ID	Activity Name	Original Duration	At Completion Duration	Duration % Complete	Activity % Complete	Remaining Primary Constraint Duration	Current Start	Current Finish	Late Start	Late Finish	Total Floa	M43 Remarks	Jun	cilities, Phase 1
EP SP 66 12-WP6	6A-M43 Programme for Design and Construction Works WP6-M43	2564	2712	44.54%		1422	18-Dec-17 A	21-May-25	30-Jun-21	21-May-27	730	0	43	44 45 46
<u></u>	WP6A-M43.02 Contract Preliminaries	180	361	16.67%		150	01-Dec-20 A	26-Nov-21	09-Jul-21	31-Dec-21	35	5		
	P6A-M43.02.3 Erection of Concrete Batching Plant on Artificial Island	63	244	47.62%		33	01-Dec-20 A	01-Aug-21	09-Jul-21	01-Aug-21	(0		
02-1080	Erection of Concrete Batching Plant	60	235	60%	60%	24	01-Dec-20 A	23-Jul-21	09-Jul-21	01-Aug-21	9	9		23-Jul-21, Erection of Concrete Batching Plant, E
O2-1090	Commissioning of Concrete Batching Plant	0	0	0%	0%			01-Aug-21*		01-Aug-21	(0		◆ Commissioning of Concrete Batching Pla
	P6A-M43.02.4 Establishment of Public Relation Office	150	150	0%		150	30-Jun-21	26-Nov-21	04-Aug-21		35	5		
	P6A-M43.02.4.2 South Lantau (SLIO)	150	150	0%		150	30-Jun-21	26-Nov-21	04-Aug-21			5		
02-1070-1(6C)	Submission and approval for location, layout and details of IWMF Information Office(s)	60	60	0%	0%		30-Jun-21	28-Aug-21	04-Aug-21			5 New Activity	30-Jun-21	28-Aug-21, Submi
02-1070-1(6C)	Establishment of IWMF Information Office(s)	90	90	0%	0%		29-Aug-21	26-Nov-21*		31-Dec-21		5 New Activity	30-3411-21	
<u> </u>	N. C.				0%	Before						·		29-Aug-21
	WP6A-M43.03 Licence/Permit Applications	2190	2338	35.07%		1422	27-Dec-18 A			21-May-27	730			
	P6A-M43.03.1 License/Permit for Construction	2120	2120			1422	02-Aug-19 A		26-Nov-21	.,	730			
3-1090	EPD APCO (SP) License for Concrete Batching Plant	120	120	0%	0%	120	30-Jun-21	27-Oct-21	26-Nov-21	25-Mar-22	149	9	30-Jun-21	
03-1360(2)	CNP for 24Hrs	2120	2120	32.92%	32.92%	1422	02-Aug-19 A	21-May-25	30-Jun-23	21-May-27	730	0		
3-1370_1 (M34)	Landscape and Visual Plan	180	478	66.67%	66.67%	60	08-May-20 A	28-Aug-21	13-Mar-22	11-May-22	256	6		28-Aug-21, Landso
EP_SP_66_12-WI	P6A-M43.03.4 Fire Services Installations (FSI) Certificatie	679	1004	71.72%		192	10-Apr-19 A	07-Jan-22	30-Jun-21	07-Jan-22	(0		
EP_SP_66_12-WP	6A-M43.03.4.3 Fire Engineering Report	550	828	97.09%		16	10-Apr-19 A	15-Jul-21	21-Jul-21	05-Aug-21	21	1		
o5-3000	Perparation and Submission of Fire Engineering Report to FSD	550	814	99.64%	99.64%	2	10-Apr-19 A	01-Jul-21	21-Jul-21	22-Jul-21	21	1		01-Jul-21, Perparation and Submission of Fire Engineering Report
o 5-4450	Approval of Fire Engineering Report by FSD	14	14	0%	0%	14	02-Jul-21	15-Jul-21	23-Jul-21	05-Aug-21	2	1	02-Jul-21	15-Jul-21, Approval of Fire Engineering Report by FSD
EP_SP_66_12-WP	PGA-M43.03.4.1 Fire Services Installations Certificate Inspection	145	403	0%		192	01-Dec-20 A	07-Jan-22	30-Jun-21	07-Jan-22	(0		
03-1555(5a)	General Building Plans and FSI Provision Design Submission to FSD	90	298	3.33%	3.33%	87	01-Dec-20 A	24-Sep-21	30-Jun-21	24-Sep-21	(0		
a 03-1555-1(5a)	Approval of General Building Plans and FSI Provision Design Submission	105	105	0%	0%	105	25-Sep-21	07-Jan-22	25-Sep-21	07-Jan-22	(Revised durtation 135 to		25-Sep-21
EP_SP_66_12-WI	P6A-M43.03.5 Air Pollution Control (Specified Processes) License	600	1021	82.5%		105	27-Dec-18 A	12-Oct-21	30-Jul-21	11-Nov-21	30	105		
03-1730(3)	Early Engagement With EPD SP Licensing Department for Information exchange	600	1021	82.5%	82.5%	105	27-Dec-18 A	12-Oct-21	30-Jul-21	11-Nov-21	30	0		
FD SD 66 12-1	WP6A-M43.04 General Submissions	1470	1475	87.41%		185	18-Dec-17 A	31-Dec-21	21-Nov-21	21-May-25	1237	7		
	P6A-M43.04.1 Contractor's Plans Submission and Approval	1470	1475	87.41%		185	18-Dec-17 A	31-Dec-21	21-Nov-21		1237	7		
	Technical Resources Plan (TRP)	240	1474		30%	185	19-Dec-17 A	31-Dec-21		16-Sep-23	624			
04-1200(1)	Works Plan (WP)	90	1475	0%	30%		18-Dec-17 A			16-Sep-23	624			
	Operation Plan (OP)	240	1320	87.5%	87.5%		18-Dec-17 A			26-Sep-23	789			29-Jul-21, Operation Plan (OP), Operation P
04-1400(1)										<u> </u>			20 1 04*	29-Jul-21, Operation Flatt (OF), Operation F
04-1450(1)	Asset Management Plan (AMP)	120	120	0%	0%			27-Oct-21		20-Mar-22	144		30-Jun-21*	
04-1500(1)	Handback Plan (HP)	120	120	0%	0%			27-Oct-21		20-Mar-22	144		30-Jun-21*	
_	6A-M43.04.1.1 Provisional Assessment (PA)	180	180	0%		180	30-Jun-21	26-Dec-21	23-Nov-24	21-May-25	1242	2		
04-1500-1(1)	Preliminary As sess mant	180	180	0%	0%	180	30-Jun-21	26-Dec-21	23-Nov-24	21-May-25	1242	2	30-Jun-21	
EP_SP_66_12-	WP6A-M43.1 Submission & Approval of General Building Plan	135	194	44.44%		75	03-Mar-21 A	12-Sep-21	12-Jul-21	24-Sep-21	12	2		
o4-1600(M42)	Process Building & Wastewater Treatment Plant	135	105	44.44%	44.44%	75	31-May-21 A	12-Sep-21	12-Jul-21	24-Sep-21	12	2 New Activity		12-Se
o4-1610(M42)	Turbine Hall	135	135	88.15%	88.15%	16	03-Mar-21 A	15-Jul-21	09-Sep-21	24-Sep-21	71	1 New Activity		15-Jul-21, Turbine Hall, Turbine Hall, 15-Jul-21
o4-1620(M42)	cccw	135	135	88.15%	88.15%	16	03-Mar-21 A	15-Jul-21	09-Sep-21	24-Sep-21	71	1 New Activity		15-Jul-21, CCCW, CCCW, 15-Jul-21
9 04-1630(M42)	Chimney	135	135	88.15%	88.15%	16	03-Mar-21 A	15-Jul-21	09-Sep-21	24-Sep-21	71	1 New Activity		15-Jul-21, Chimney, Chimney, 15-Jul-21
o4-1640(M42)	M T & Water Treatment Plant	135	102	44.44%	44.44%	75	03-Jun-21 A	12-Sep-21	12-Jul-21	24-Sep-21	12	2 New Activity		12-Se
							H	+	10.1.104	10.0		0 N A - 45-54		400
o4-1650(M42)	Reception Pavilion	135	102	44.44%	44.44%	75	03-Jun-21 A	12-Sep-21	12-Jul-21	24-Sep-21	12	New Activity		12-Se
04-1650(M42) 04-1660(M42)	Reception Pavilion Administration building	135	102		44.44%		03-Jun-21 A 03-Jun-21 A			24-Sep-21 24-Sep-21		2 New Activity 2 New Activity		12-58

135 88.15% 88.15%


135

3-Month Rolling Programme (June 2021)

IWMF Substation

Page 1 of 15

04-1680(M42)



03-Mar-21 A 15-Jul-21 09-Sep-21 24-Sep-21

71 New Activity

15-Jul-21, IWMF Substation, IWMF Substation, 15-Jul-21



Contract No. EP/SP/66/12 Integrated Waste Management Facilities, Phase 1

2	eP.	環境保護署
1		Environmental Protection Departme

REPFEL SEGREPS - ZHEN HUA FORT VENTURE Activity Name	Original	At Completion	Duration %	Activity %	Remaining Primary Constraint	Current Start	Current Finish	Late Start	Late Finish	Total Float I	M43 Remarks	nagement Fa i	2	21	
	Duration	Duration	Complete	Activity % Complete	Duration							Jun 43	Jul 44	Aug 45	Sep 46
EP_SP_66_12-WP6A-M43.05 Design Submissions	1624	1763	58.25%		678	11-Jul-18 A	08-May-23	30-Jun-21	13-Dec-24	585					
EP_SP_66_12-WP6A-M43.05.01 AIP Design Package Submissions	1149	1241	86.42%		156	11-Jul-18 A	02-Dec-21	30-Jun-21	01-Sep-23	638					
EP_SP_66_12-WP6A-M43.05.01.01 AIP Process and Layout Design (2.1)	284	908	66.2%		96	10-Apr-19 A	03-Oct-21	04-Jul-21	07-Dec-21	65					
EP_SP_66_12-WP6A-M43.05.01.01.2 MSW treatment process design for mechanical treatment (2.1.02)	96	96	0%		96	30-Jun-21	03-Oct-21	04-Jul-21	07-Oct-21	4					
o5-1090 Mechanical Treatment Plant	96	96	0%	0%	96 Finish On or After	30-Jun-21	03-Oct-21*	04-Jul-21	07-Oct-21	4		30-Jun-21	!		
EP_SP_66_12-WP6A-M43.05.01.01.6 Site Master Layout Plan and Plant Layout (2.1.06)	105	149	71.43%		30	03-Mar-21 A	29-Jul-21	26-Aug-21	24-Sep-21	57			<u>;</u>		
5ite Master Layout Plan and Plant Layout	105	149	71.43%	25%	30	03-Mar-21 A	29-Jul-21	26-Aug-21	24-Sep-21	57				29-Jul-21, Site Master Layo	out Plan and Plan
EP_SP_66_12-WP6A-M43.05.01.01.7 Statutory Fire Compliance (2.1.25)	30	846	0%		34	10-Apr-19 A	02-Aug-21	04-Nov-21	07-Dec-21	127					
o5-2990 Fire Safety Compliance	30	846	0%	25%	34	10-Apr-19 A	02-Aug-21	04-Nov-21	07-Dec-21	127				02-Aug-21, Fire Safety	Compliance, Fire
EP_SP_66_12-WP6A-M43.05.01.02 AIP Ground Treatment, Reclamation, Seawall, Breakwater, Berth (2.2)	165	443	18.18%		135	26-Aug-20 A	11-Nov-21	03-Jul-21	14-Nov-21	3			 		
05-2970 Onshore crane Facility (2.2.11)	135	135	0%	0%	135	30-Jun-21	11-Nov-21	03-Jul-21		3		30-Jun-21			
05-2980 Onshore vessel power supply system (2.2.12)	135	338	77.78%	65%	30	26-Aug-20 A		16-Oct-21		108		00 00 2.		29-Jul-21, Onshore vessel	nower cumbly eve
														29-Jul-21, Olishore vessel	
EP_SP_66_12-WP6A-M43.05.01.03 AIP Incineration Plant Buildings (2.3)	1100	1239	86%		154		30-Nov-21		11-Apr-22	132					
EP_SP_66_12-WP6A-M43.05.01.03.1 General Layout Drawings and Fire Saftey Strategy (2.3.00)	135	1149	35.56%		87	03-Aug-18 A		30-Jun-21		0				<u></u>	
o5-1210 Process Building	135	1149	35.56%	25%	87	03-Aug-18 A			24-Sep-21	0					
O5-1220 ACC Equipment Yard	135	357	35.56%	25%	87	03-Oct-20 A	24-Sep-21	30-Jun-21	24-Sep-21	0					
05-1250 Chimney	135	117	35.56%	25%	87	31-May-21 A	24-Sep-21	30-Jun-21	24-Sep-21		Revised durtation 135 to 120				
EP_SP_66_12-WP6A-M43.05.01.03.2 Foundation design (2.3.01)	95	135	0%		95	21-May-21 A	02-Oct-21	10-Oct-21	12-Jan-22	102			 		
05-3070 Chimney	95	135	0%	5%	95	21-May-21 A	02-Oct-21	10-Oct-21	12-Jan-22	102					
EP_SP_66_12-WP6A-M43.05.01.03.3 Structural design (2.3.02)	0	135	0%		38	25-Mar-21 A	06-Aug-21	23-Nov-21	30-Dec-21	146					
05-1330 Chimney	0	135	0%	45%	38	25-Mar-21 A	06-Aug-21	23-Nov-21	30-Dec-21	146			1	06-Aug-21, Chimney	y, Chimney, 06-A
EP_SP_66_12-WP6A-M43.05.01.03.8 Operation Management System (2.3.03.04)	105	215	28.57%		75	10-Feb-21 A	12-Sep-21	18-Sep-21	01-Dec-21	80					
5 Supervisory Control/Data Acquisition/Distributed Control (SCADA/DCS) System (12 Packages)	105	215	28.57%	25%	75 Start On or After	10-Feb-21 A	12-Sep-21	18-Sep-21	01-Dec-21	80					12-Se
EP_SP_66_12-WP6A-M43.05.01.03.6 Fire services installation design (2.3.05)	384	960	88.28%		45	28-Dec-18 A	13-Aug-21	24-Oct-21	07-Dec-21	116					
EP_SP_66_12-WP6A-M43.05.01.03.6.1 Process Building (2.3.05.01)	105	947	57.14%		45	10-Jan-19 A	13-Aug-21	24-Oct-21	07-Dec-21	116					
05-1510 Fire Systems	105	947	57.14%	5%	45	10-Jan-19 A	13-Aug-21	24-Oct-21	07-Dec-21	116				13-Aug-21, Fir	re Systems, Fire
EP SP 66 12-WP6A-M43.05.01.03.6.3 Turbin Hall Building (2.3.05.03)	105	960	57.14%		45	28-Dec-18 A		24-Oct-21		116			 		
© 05-5400 Fire Systems (2.3.05.03.01)	105	960	57.14%	5%	45	28-Dec-18 A	Ū	24-Oct-21		116				13-Aug-21, Fir	re Systems (2.3.0
		607	75%	0,0	45	16-Dec-19 A	_	24-Oct-21		116				10 Adg _1, 11	
EP_SP_66_12-WP6A-M43.05.01.03.6.5 Elevated Drive Way and Associated Structures (2.3.05.05)	180			F0/			-							40 A 04 E	Ot Fi
■ 05-5445(M22) Fire Systems	180	607	75%	5%	45	16-Dec-19 A	_	24-Oct-21		116			 	13-Aug-21, Fir	re Systems, Fire
EP_SP_66_12-WP6A-M43.05.01.03.6.6 Reception Pavilion (2.3.05.06)	270	680	83.33%		45	04-Oct-19 A		24-Oct-21		116				<u></u>	
o5-5460(M22) Fire Systems (2.3.05.06.01)	270	680	83.33%	5%	45	04-Oct-19 A	13-Aug-21	24-Oct-21		116				13-Aug-21, Fir	re Systems (2.3.0
EP_SP_66_12-WP6A-M43.05.01.03.6.7 Compressor & Closed Circuit (2.3.05.07)	140	703	67.86%		45	11-Sep-19 A	13-Aug-21	24-Oct-21	07-Dec-21	116					
o5-5480-1(M22) Fire Systems (2.3.05.07.01)	140	703	67.86%	5%	45	11-Sep-19 A	13-Aug-21	24-Oct-21	07-Dec-21	116				13-Aug-21, Fir	re Systems (2.3.
EP_SP_66_12-WP6A-M43.05.01.03.7 Building services design (excluding fire services installation design) (2.3.06) 1093	1239	85.91%		154	11-Jul-18 A	30-Nov-21	11-Jul-21	11-Apr-22	132					
305-1560 MVAC (6 Packages)	105	937	66.67%	66.67%	35 Start On or After	10-Jan-19 A	03-Aug-21	04-Oct-21	07-Nov-21	96				03-Aug-21, MVAC (6 P	Packages), MVA
o5-1570 Odour Control	135	1095	92.59%	5%	10 Start On or After	11-Jul-18 A	09-Jul-21	14-Sep-21	23-Sep-21	76			09-Jul-21, Odou	Control, Odour Control, 09-)-Jul-21
Drainage (7 Packages)	135	972	44.44%	25%	75 Start On or After	15-Jan-19 A	12-Sep-21	11-Jul-21	23-Sep-21	11			 		12-Se
05-1600 ELV (7 Packages)	135	907	96.3%	65%	5 Start On or After	10-Jan-19 A	04-Jul-21	21-Jul-21	25-Jul-21	21			04-Jul-21, ELV (7 P	ckages), ELV (7 Packages	s), 04-Jul-21
up 05-1610 Lifts and Escalators (2 Packages)	135	594	65.93%	5%	46 Start On or After	30-Dec-19 A	14-Aug-21	14-Jul-21	28-Aug-21	14			1	14-Aug-21, Li	ifts and Escalato
■ 05-1770 Vehicle & Container Wash System	154	154	0%	0%	154	30-Jun-21	30-Nov-21	25-Sep-21	25-Feb-22	87		30-Jun-21			
■ 05-1770-2 (5a) Process CCTV System	135	135	0%	0%	135	30-Jun-21	11-Nov-21	28-Nov-21		151		30-Jun-21			

3-Month Rolling Programme (June 2021)

Page 2 of 15

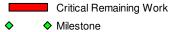
Remaining Work

Actual Work

Critical Remaining W

Actual Milestone

◆ Critical Milestone





Contract No. EP/SP/66/12 環境保護署 Integrated Waste Management Facilities, Phase 1



KEPPEL SEGMERS - 2	ZHEN HUA JOINT VENTURI ACTIVITY Name	Original	At Completion	Duration %	Activity %	Remaining Primary Constraint	Current Start	Current Finish	Late Start	II I I	Total Float M43 F		agement	acilities, Phas	2021	
	reality realic	Duration	Duration	Complete	Activity % Complete	Duration	Our Gir Otal	Current man	Late Otal t	Late I III oil	Total Float WHO I	onaro	Jun 43	Jul 44	Aug 45	Sep 46
EP_SP_66_12-\	WP6A-M43.05.01.04 AIP Mechanical Treatment Plant Building (2.4)	948	989	83.54%		156	20-Mar-19 A	02-Dec-21	30-Jun-21	08-Dec-21	6				<u>'</u>	<u>'</u>
05-1650	Foundation design (2.4.01)	135	799	44.44%	5%	75 Start On or After	07-Jul-19 A	12-Sep-21	25-Sep-21	08-Dec-21	87					12-Sep
05-1660	Structural design (2.4.02)	457	846	83.59%	5%	75 Start On or After	21-May-19 A	12-Sep-21	26-Aug-21	08-Nov-21	57					12-Se _l
05-1670	Electrical and instrumentation works design (2.4.03)	96	96	0%	0%	96	30-Jun-21	03-Oct-21	28-Aug-21	01-Dec-21	59		30-Jun-21	-		
05-1680	Mechanical works design (2.4.04)	96	96	0%	0%	96	29-Aug-21	02-Dec-21	02-Sep-21	06-Dec-21	4				29-Aug-21	
05-1690	Fire services installation design (2.4.05) (3 Packages)	135	893	55.56%	5%	60	20-Mar-19 A	28-Aug-21	10-Aug-21	08-Oct-21	41					28-Aug-21, Fire se
EP_SP_66_12-	-WP6A-M43.05.01.04.7 Building services design (excluding fire services installation design) (2.4.	06) 927	968	85.44%		135	20-Mar-19 A	11-Nov-21	30-Jun-21	28-Nov-21	17			-		
05-1710	MVAC	135	948	11.11%	5%	120 Start On or After	25-Mar-19 A	27-Oct-21	11-Jul-21	07-Nov-21	11			- i		
05-1720	Odour Control	75	75	0%	0%	75 Start On or After	30-Jun-21*	12-Sep-21	11-Jul-21	23-Sep-21	11		30-Jun-21*			12-Se
05-1740	Drainage	135	908	44.44%	5%	75 Start On or After		12-Sep-21		23-Sep-21	11					12-Se
05-1750	ELV	135	859	80.74%	5%	26 Start On or After			30-Jun-21		0			-	ELV, 25-Jul-21, 25-Jul-21	
											-					, LLV
05-1760	Lifts	135	645	28.15%	5%	97 Start On or After				27-Oct-21	23			- <u> </u>		
■ 05-1760-1(M20		135	135	0%	0%	135	30-Jun-21	11-Nov-21		28-Nov-21	17		30-Jun-21			
EP_SP_66_12-\ _	WP6A-M43.05.01.05 AIP Wastewater Treatment Plant (2.5)	986	1016	87.83%		120	16-Jan-19 A	27-Oct-21	30-Jun-21	07-Nov-21	11					
05-2790	Fire services installation design (2.5.05)	135	956	55.56%	5%	60	16-Jan-19 A	28-Aug-21	10-Aug-21	08-Oct-21	41					28-Aug-21, Fire se
EP_SP_66_12-	-WP6A-M43.05.01.05.7 Building services design (excluding fire services installation design) (2.5.	06) 986	1016	87.83%		120	16-Jan-19 A	27-Oct-21	30-Jun-21	07-Nov-21	11					
05-1840	MVAC (2.5.06.02)	135	1016	11.11%	25%	120 Start On or After	16-Jan-19 A	27-Oct-21	11-Jul-21	07-Nov-21	11					
05-1850	Odour Control (2.5.06.03)	105	105	0%	0%	105 Start On or After	30-Jun-21*	12-Oct-21	11-Jul-21	23-Oct-21	11		30-Jun-21*	- i		
05-1870	Drainage (2.5.06.05)	135	971	44.44%	25%	75 Start On or After	16-Jan-19 A	12-Sep-21	11-Jul-21	23-Sep-21	11			!		12-S
05-1880	ELV (2.5.06.06)	135	922	80.74%	25%	26 Start On or After	16-Jan-19 A	25-Jul-21	30-Jun-21	25-Jul-21	0				ELV (2.5.06.06), 25-Jul-2	1, 25-Jul-21, ELV (2.5
EP_SP_66_12-\	WP6A-M43.05.01.06 AIP Water Treatment Plant Building (2.6)	927	968	85.44%		135	20-Mar-19 A	11-Nov-21	30-Jun-21	08-Dec-21	27					
05-1910	Foundation design (2.6.01)	135	135	0%	0%	135	30-Jun-21	11-Nov-21	27-Jul-21	08-Dec-21	27		30-Jun-21			
05-1920	Structural design (2.6.02)	105	105	0%	0%	105	30-Jun-21	12-Oct-21	26-Aug-21	08-Dec-21	57		30-Jun-21			
05-1950	Fire services installation design (2.6.05) (3 Packages)	135	893	55.56%	5%	60	20-Mar-19 A	28-Aug-21	10-Aug-21	08-Oct-21	41					28-Aug-21, Fire s
	-WP6A-M43.05.01.06.7 Building services design (excluding fire services installation design) (2.6.	06) 135	953	11.11%		120	20-Mar-19 A	27-Oct-21	30-Jun-21	07-Nov-21	11					
05-1960	Electrical Services and Lighting (2.6.06.01)	135	859	80.74%	5%	26 Start On or After			30-Jun-21		0				Electrical Services and L	ighting (2.6.06.01), 29
05-1970	MVAC	135	948	11.11%	5%	120 Start On or After	1 11 11			07-Nov-21	11					
05-2000	Drainage	135	908	44.44%	5%	75 Start On or After					11					12-Se
	·								11-Jul-21							
05-2010	ELV	135	859	80.74%	5%	26 Start On or After			30-Jun-21		0			Ti.	ELV, 25-Jul-21, 25-Jul-21	
	WP6A-M43.05.01.07 AIP Administration Building (2.7)	743	942			135	15-Apr-19 A			14-Aug-22	276					
05-2030	Foundation design (2.7.01)	135	135	0%	0%	135	30-Jun-21	11-Nov-21	27-Jul-21	08-Dec-21	27		30-Jun-21			
05-2040	Structural design (2.7.02)	135	807	22.22%	65%	105 Start On or After	29-Jul-19 A	12-Oct-21	27-Jul-21	08-Nov-21	27					
05-2060	Fire services installation design (3 Packages) (2.7.04)	135	756	33.33%	5%	90 Start On or After	03-Sep-19 A	27-Sep-21	11-Jul-21	08-Oct-21	11					
EP_SP_66_12-	-WP6A-M43.05.01.07.6 Building services design (excluding fire services installation design) (2.7.	05) 713	927	83.17%		120	15-Apr-19 A	27-Oct-21	30-Jun-21	14-Aug-22	291					
05-2070	Electrical Services and Lighting (2.7.05.01)	135	692	80.74%	5%	26 Start On or After	03-Sep-19 A	25-Jul-21	30-Jun-21	25-Jul-21	0				Electrical Services and L	ighting (2.7.05.01), 25
05-2080	MVAC	135	786	11.11%	5%	120 Start On or After	03-Sep-19 A	27-Oct-21	11-Jul-21	07-Nov-21	11					
05-2110	Drainage	135	741	44.44%	5%	75 Start On or After	03-Sep-19 A	12-Sep-21	11-Jul-21	23-Sep-21	11					12-S
05-2120	ELV	135	682	88.15%	5%	16 Start On or After	03-Sep-19 A	15-Jul-21	10-Jul-21	25-Jul-21	10			15-Jul-2	1, ELV, ELV, 15-J ul-21	
05-2130	Lifts and Escalators	135	593	66.67%	5%	45	30-Dec-19 A	13-Aug-21	15-Jul-21	28-Aug-21	15				13-Aug-2	1, Lifts and Escalator
05-2130-1(M20	0) Building Management System (BMS)	135	912	22.22%	5%	105	15-Apr-19 A	12-Oct-21	02-May-22	14-Aug-22	306			i		
EP_SP_66_12-\	WP6A-M43.05.01.08 AIP IVMF Substation (2.8)	139	1066	13.67%		120	27-Nov-18 A	27-Oct-21	23-Nov-21	06-Apr-22	161					
				55.56%										1		

3-Month Rolling Programme (June 2021)

Page 3 of 15





Contract No. EP/SP/66/12 Integrated Waste Management Facilities, Phase 1

2	F	環境保護署 Environmental Protection Departm
1		Environmental Protection Departm

ID KEPPEL SEGMERS - 2001	Activity Name	Original	At Completion	Duration %	Activity %	Remaining	Primary Constraint	Current Start	Current Finish	Late Start	Late Finish	Total Float	M43 Remarks	l	aciilles, Phase	021	
		Duration	Duration	Complete	Complete	Duration								Jun 43	Jul 44	Aug 45	Sep 46
EP_SP_66_12-W	VP6A-M43.05.01.08.7 Building services design (excluding fire services installation design) (2.8.06)	135	1066	11.11%		120		27-Nov-18 A	27-Oct-21	08-Dec-21	06-Apr-22	161					
o5-2210	MVAC	135	1066	11.11%	5%	120	Start On or After	27-Nov-18 A	27-Oct-21	08-Dec-21	06-Apr-22	161					
EP_SP_66_12-WF	P6A-M43.05.01.1 AIP Chirm ey	135	135	0%		135		30-Jun-21	11-Nov-21	18-Aug-21	29-Jan-22	79					
EP_SP_66_12-W	VP6A-M43.05.01.1.1 Building services design (excluding fire services installation design)	135	135	0%		135		30-Jun-21	11-Nov-21	18-Aug-21	29-Jan-22	79					
05-5430(5a)	Electrical Services and Lighting	135	135	0%	0%	135		30-Jun-21	11-Nov-21	18-Aug-21	30-Dec-21	49		30-Jun-21			
o 5-5440(5a)	MVAC	135	135	0%	0%	135		30-Jun-21	11-Nov-21	25-Aug-21	06-Jan-22	56		30-Jun-21			
o5-5450(5a)	Plumbing	105	105	0%	0%	105		30-Jun-21	12-Oct-21	17-Sep-21	30-Dec-21	79		30-Jun-21			
■ 05-5460-1(5a)	Drainage	135	135	0%	0%	135		30-Jun-21	11-Nov-21	17-Sep-21	29-Jan-22	79		30-Jun-21			
05-5470(5a)	ELV	135	135	0%	0%	135		30-Jun-21	11-Nov-21	18-Aug-21	30-Dec-21	49		30-Jun-21			
o5-5480-2(5a)	Lift	135	135	0%	0%	135		30-Jun-21	11-Nov-21	18-Aug-21	30-Dec-21	49		30-Jun-21			
o5-5490(5a)	Building Management System (BMS)	135	135	0%	0%	135		30-Jun-21	11-Nov-21	18-Aug-21	30-Dec-21	49		30-Jun-21			
EP_SP_66_12-WF	P6A-M43.05.01.2 AIP Weighbridge	135	135	0%		135		30-Jun-21	11-Nov-21	28-Sep-21	12-Jul-22	243					
 EP_SP_66_12-W	VP6A-M43.05.01.2.1 Building services design (excluding fire services installation design)	135	135	0%		135		30-Jun-21	11-Nov-21	28-Sep-21	12-Jul-22	243					
05-5520-1(5a)	Plumbing	105	105	0%	0%	105		30-Jun-21	12-Oct-21	28-Feb-22	12-Jun-22	243		30-Jun-21			
05-5530-1(5a)	Drainage	135	135	0%	0%	135		30-Jun-21	11-Nov-21	28-Feb-22	12-Jul-22	243		30-Jun-21			
05-5540-1(5a)	ELV	105	105	0%	0%	105		30-Jun-21	12-Oct-21	28-Feb-22	12-Jun-22	243		30-Jun-21	-		
■ 05-5550-1(5a)	Lift	105	105	0%	0%	105		30-Jun-21	12-Oct-21	28-Sep-21	10-Jan-22	90		30-Jun-21			
EP_SP_66_12-WF	P6A-M43.05.01.09 AIP Air Quality Monitoring Stations (2.9)	120	120	0%		120		30-Jun-21	27-Oct-21	26-Nov-22	25-Mar-23	514					
<u> </u>	Design of the Air Quality Monitoring Stations (2.9.01)	120	120	0%	0%	120	Start On or After	30-Jun-21*	27-Oct-21	26-Nov-22	25-Mar-23	514		30-Jun-21*			
EP_SP_66_12-WF	P6A-M43.05.01.10 AIP Roadsand Utilities (2.10)	868	1081	84.45%		135		27-Nov-18 A	11-Nov-21	05-Jul-21	02-Feb-23	448					
EP SP 66 12-W	VP6A-M43.05.01.10.4 Water supply system design on the Artificial Island (2.10.04)	713	739	81.07%		135		04-Nov-19 A	11-Nov-21	30-Jul-21	10-Apr-22	150					
05-2360	Water Tanks (2.10.04.05)	135	135	0%	0%	135	Start On or After	30-Jun-21*	11-Nov-21	27-Nov-21	10-Apr-22	150		30-Jun-21*			
o5-2370	External FS Systems (2.10.04.06)	135	709	22.22%	5%	105		04-Nov-19 A	12-Oct-21	27-Dec-21	10-Apr-22	180					
05-2370-2(M24)		90	506	66.67%	5%	30		11-Mar-20 A		09-Sep-21		71				29-Jul-21, Building Servi	ices system for seav
05-2370-3(5a)	Chemical scrubber system for odour control (2.10.04.10)	90	218	37.78%	37.78%	56		19-Jan-21 A		30-Jul-21		30			II.		•
	VP6A-M43.05.01.10.6 Design of telecommunication and other utilities (2.10.06)	868	1081	84.45%		135		27-Nov-18 A	_	05-Jul-21	·				-		•
05-2380	Power Distribution System concept / schematics (2.10.06.01)	135	289	22.22%	5%		Start On or After	28-Dec-20 A			26-Jan-22						
o5-2410	Site ELV Network System - Communications System concept / schematics (2.10.06.04)	135	583	22.22%	5%		Start On or After				26-Jan-22						
o5-2420	Site ELV Network System - Security Systems concept / schematics (2.10.06.05)	135	583	22.22%	5%		Start On or After	09-Mar-20 A			26-Jan-22						
05-2430	Site ELV Network System - Navigation aids concept / schematics (2.10.06.06)	135	135	0%	0%			30-Jun-21*	11-Nov-21		11-Jan-22			30-Jun-21*			
05-2440	Microwave transmission of FS direct link (2.10.06.07)	135	976	77.78%	77.78%	30		27-Nov-18 A			27-Nov-21			50 Gail 21		29-Jul-21, Microwave tra	nemission of FS dire
05-2450	Fuel Handling System concept / schematics (2.10.06.08)	135	628	22.22%	5%		Start On or After	24-Jan-20 A	12-Oct-21		12-Jan-23						
05-2430	Computerised Maintenance Management System (CMMS)	105	796	57.14%	65%		Start On or After	10-Jun-19 A	13-Aug-21	05-Jul-21						12 Aug 21	Computerised Mainte
05-3190 05-3840-1(M22)		90	90	0%	0%	90		30-Jun-21	27-Sep-21	05-Nov-22				30-Jun-21		13-Aug-21, V	
					0 /8									30-3un-21			
<u>-</u>	VP6A-M43.05.01.10.7 Utility ducts/Pipebridges design (2.10.25)	105	366	42.86%	F0/	60		28-Aug-20 A	Į		11-Aug-22						00 Ava 01 Decima
05-2460	Design of Pipe / Utilities Trenches concept (2.10.06.09.01)	105	366	42.86%	5%	60		28-Aug-20 A			11-Aug-22						28-Aug-21, Design of
05-2470	Sitewide Utilities Trenches Design (2.10.06.09.02)	105	366	42.86%	5%	60		28-Aug-20 A			11-Aug-22						28-Aug-21, Sitewide
<u> </u>	P6A-M43.05.01.11 AIP Architectural, Finishes and Landscaping Works (2.11)	476	592	71.64%		135		30-Mar-20 A			18-Nov-22						
<u> </u>	VP6A-M43.05.01.11.1 External and internal finishes design for Incineration Plant Buildings	445	592	69.66%		135		30-Mar-20 A		13-Sep-21	<u> </u>						<u></u>
o 5-2510	External and internal finishes design for Incineration Plant Building (2.11.01)	135	529	20.74%	5%		Start On or After				28-Dec-21						
o 5-2520	External and internal finishes design for ACC Equipment Yard	135	135	0%	0%	135		30-Jun-21	11-Nov-21	03-Jan-22	17-May-22	187		30-Jun-21			
o5-2530	External and internal finishes design for Turbine Hall Building	135	529	20.74%	5%	107	Start On or After	04-May-20 A	1/L-Oct-21	16 Dog 21	01-Apr-22	169					

3-Month Rolling Programme (June 2021)

Page 4 of 15



Képpel Seg	hers													No. EP/SP/66/12
き背五格斯-i KEPPELSEGMERS-ZMES	長等職券会司 BEA-FOINT VENTURE									<u> </u>	tegrate	ed Waste Mar	nagement Fa	acilities, Phase 1
rity ID	Activity Name	Original Duration	At Completion Duration	Duration % Complete	Activity % Complete	Remaining Primary Constraint Duration	Current Start	Current Finish	Late Start	Late Finish	Total Float	M43 Remarks	Jun 43	2021 Aug Sep 44 45 46
o5-2540	External and internal finishes design for CCCW Building	135	529	20.74%	5%	107 Start On or After	04-May-20 A	14-Oct-21	02-Nov-21	16-Feb-22	125		40	
<u> </u>	External and internal finishes design for Chimney	135	135	47.41%	5%	71	27-Apr-21 A	08-Sep-21	25-Jun-22	03-Sep-22	360			08-Sep
o5-2560	External and internal finishes design for Reception Pavilion	135	564	20.74%	5%	107 Start On or After	30-Mar-20 A	14-Oct-21	05-Jan-22	21-Apr-22	189			
<u> </u>	External and internal finishes design for MT Plant Building (2.11.02)	136	535	22.06%	5%	106 Start On or After	27-Apr-20 A	13-Oct-21	08-Jan-22	23-Apr-22	192			
a 05-2580	External and internal finishes design for the Wastewater Treatment Plant (2.11.03)	135	135	0%	0%	135 Start On or After	30-Jun-21*	11-Nov-21	30-Sep-21	11-Feb-22	92		30-Jun-21*	
a 05-2590	External and internal finishes design for the Water Treatment Plant Building (2.11.04)	135	135	0%	0%	135 Start On or After	30-Jun-21*	11-Nov-21	13-Oct-21	24-Feb-22	105		30-Jun-21*	
<u> </u>	External and internal finishes design for the Administration Building (2.11.05)	135	534	22.22%	5%	105 Start On or After	27-Apr-20 A	12-Oct-21	19-Dec-21	02-Apr-22	172			
<u> </u>	External and internal finishes design for the IWMF Substation (2.11.06)	135	461	97.04%	5%	4 Start On or After	30-Mar-20 A	03-Jul-21	30-Jan-22	02-Feb-22	214			03-Jul-21, External and internal finishes design for the IWMF Su
EP_SP_66_12-WF	6A-M43.05.01.11.7 Lands cape masterplan (2.11.07)	180	493	58.33%		75	08-May-20 A	12-Sep-21	05-Sep-22	18-Nov-22	432			
05-2620	Water Feature (2.11.07.01)	105	451	28.57%	5%	75 Start On or After	19-Jun-20 A	12-Sep-21	05-Sep-22	18-Nov-22	432			12-5
05-2920_1(M34)	Turbine Hall Building (2.11.07.04)	105	493	28.57%	5%	75	08-May-20 A	12-Sep-21	05-Sep-22	18-Nov-22	432			12-5
05-2920_2(M34)	Reception Pavilion (2.11.07.06)	105	493	28.57%	5%	75	08-May-20 A			18-Nov-22	432			12-5
05-2920_3(M34)	· · · · · · · · · · · · · · · · · · ·	105	493	28.57%	5%	75	08-May-20 A	·	05-Sep-22	18-Nov-22	432			12-5
	Administration Building (2.11.07.08)	105	493	28.57%	5%	75	08-May-20 A			18-Nov-22	432			12-5
	IWMF Substation (2.11.07.09)	105	493	28.57%	5%	75	08-May-20 A			18-Nov-22	432			12-5
	Process Building (2.11.07.10)	105	493	28.57%	5%	75	08-May-20 A	-		18-Nov-22	432			12-5
_					J /6		-							
<u> </u>	P6A-M43.05.01.11.8 Architectural Detailing - Site Wide (2.11.29)	43	43	0%	50/	43	30-Jun-21	11-Aug-21		13-Feb-22	186		00 l 04	
5-2640	Architectural Detailing - Site Wide Concept	43	43	0%	5%	43	30-Jun-21	11-Aug-21		13-Feb-22	186		30-Jun-21	11-Aug-21, Architectural Detail
<u> </u>	6A-M43.05.01.11.9 External and internal finishes design for Elavated Driveway	24	24	0%		24	30-Jun-21	23-Jul-21		13-Sep-22	417			
05-5410	External and internal finishes design for Elevated Driveway	24	24	0%	0%	24 Start On or After		23-Jul-21		13-Sep-22	417		30-Jun-21*	23-Jul-21, External and internal finishes design
EP_SP_66_12-WP	6A-M43.05.01.12 AIP Testing and Commissioning (2.12)	105	105	0%		105	30-Jun-21	12-Oct-21	19-May-22	01-Sep-23	689			
05-2660	Site Acceptance Testing plan (2.12.02)	75	75	0%	0%	75 Start On or After	30-Jun-21*	12-Sep-21	19-Feb-23	04-May-23	599		30-Jun-21*	12-5
o 5-2670	System commissioning plan (2.12.03)	105	105	0%	0%	105 Start On or After	30-Jun-21*	12-Oct-21	20-May-23	01-Sep-23	689		30-Jun-21*	
o 05-2680	Plant commissioning plan (2.12.04)	105	105	0%	0%	105	30-Jun-21	12-Oct-21	19-May-22	31-Aug-22	323		30-Jun-21	
EP_SP_66_12-WP	6A-M43.05.01.13 AIP Transportation Facilities for the Operation (2.13)	136	411	66.91%		45	29-Jun-20 A	13-Aug-21	23-Dec-22	15-Apr-23	610			
o 5-2690	Design of vehicles for MSW and Ash and Residues delivery (2.13.01)	105	411	57.14%	5%	45	29-Jun-20 A	13-Aug-21	23-Dec-22	05-Feb-23	541			13-Aug-21, Design of vehicles
5-2700	Design of marine vessels for the use of the Employer and visitors (2.13.02)	105	340	57.14%	5%	45	08-Sep-20 A	13-Aug-21	02-Mar-23	15-Apr-23	610			13-Aug-21, Design of marine
EP_SP_66_12-WP	6A-M43.05.01.14 AIP Miscellaneous Works (2.14)	105	434	28.57%		75	06-Jul-20 A	12-Sep-21	23-Aug-22	05-Nov-22	419			
o5-2720	Design of visitors and environmental education facilities (2.14.02)	105	434	28.57%	5%	75	06-Jul-20 A	12-Sep-21	23-Aug-22	05-Nov-22	419			12-5
EP_SP_66_12-WP	6A-M43.05.01.15 AIP Miscellaneous Detailing (2.15)	135	135	0%		135	30-Jun-21	11-Nov-21	16-Sep-21	05-Sep-22	298			
o 5-2730	Covered walkway at passenger berth (2.15.02)	105	105	0%	0%	105	30-Jun-21	12-Oct-21	16-Sep-21	29-Dec-21	78		30-Jun-21	- \(\)
o 5-2740	Gatehouses (2.15.03)	135	135	0%	0%	135 Start On or After	30-Jun-21*	11-Nov-21	24-Apr-22	05-Sep-22	298		30-Jun-21*	
o 5-2750	Weighbridge office (2.15.04)	105	105	0%	0%	105 Start On or After	30-Jun-21*	12-Oct-21	29-Apr-22	11-Aug-22	303		30-Jun-21*	- 1
EP_SP_66_12-WP	6A-M43.05.01.16 AIP Auxiliary Plant Systems (2.16)	377	422	64.19%		135	16-Sep-20 A	11-Nov-21	06-Jan-22	25-Aug-22	287			-
<u> </u>	Vehicle Fuel Filling Station (2.16.02)	135	135	0%	0%	135	30-Jun-21	11-Nov-21	13-Apr-22	25-Aug-22	287		30-Jun-21	- 1
o 05-2780	Stores systems (2.16.03)	135	135	0%	0%	135 Start On or After	30-Jun-21*	11-Nov-21	06-Jan-22	20-May-22	190		30-Jun-21*	
o5-2780-2(5a)	hoisting systems (2.16.09)	135	315	79.26%	5%	28	16-Sep-20 A	27-Jul-21	13-Jan-22	09-Feb-22	197			27-Jul-21, hoisting systems (2.16.09), hoisti
EP_SP_66 12-WP	6A-M43.05.02 DDA Design Package Submissions	1531	1667	55.72%		678	15-Oct-18 A	08-May-23	03-Jul-21	13-Dec-24	585			
	6A-M43.05.02.3 DDA General Building Plan	120	288	0%		120	13-Jan-21 A	•		19-Jun-22	235			
1	Process Building & Wastewater Treatment Plant	105	105	0%	0%	105	15-Jul-21	27-Oct-21		19-Jun-22		New Activity		
= 00 0000-1 (IVIAZ)		103	103	0 /0	0 /0	100	15 001-21	2, 000-21	07-IVIQI-22	10 0011-22	200			10000.21

5%

5%

105

105

167

168

0%

0%

105


105

3-Month Rolling Programme (June 2021)

Page 5 of 15

o5-6010-1(M42) Turbine Hall

■ 05-6020-2(M42) CCCW



29-Apr-21 A 12-Oct-21 07-Mar-22 19-Jun-22

28-Apr-21 A 12-Oct-21 07-Mar-22 19-Jun-22

250 New Activity

250 New Activity

Keppel Se	ghers ==													No. EP/SP/66/12 環境保護署 Environmental Protection
KEPPEL SEGMERS - 200	板 筆 慰 曼 会 等 EN HULATONET VENTERRE											egrated Waste Mar	nagement Fa	acilities, Phase 1
ID	Activity Name	Original Duration	At Completion Duration	Duration % Complete	Activity % Complete	Remaining Pri Duration	imary Constraint C	Current Start	Current Finish	Late Start	Late Finish	Total Float M43 Remarks	Jun 43	2021 Aug Sep 44 45 46
■ 05-6030-2(M42)	Chimney	105	105	0%	0%	105	3	30-Jun-21	12-Oct-21	07-Mar-22	19-Jun-22	250 New Activity	30-Jun-21	
■ 05-6040-2(M42)	M T & Water Treatment Plant	105	105	0%	0%	105	1	15-Jul-21	27-Oct-21	07-Mar-22	19-Jun-22	235 New Activity		15-Jul-21
■ 05-6050-2(M42)	Reception Pavilion	105	105	0%	0%	105	1	15-Jul-21	27-Oct-21	07-Mar-22	19-Jun-22	235 New Activity		15-Jul-21
■ 05-6060-2(M42)	Administration building	105	105	0%	0%	105	1	15-Jul-21	27-Oct-21	07-Mar-22	19-Jun-22	235 New Activity		15-Jul-21
o5-6070-1(M42)	Elevated Driveway	105	156	0%	5%	105	1	10-May-21 A	12-Oct-21	07-Mar-22	19-Jun-22	250 New Activity		
o5-6080-1(M42)	IW MF Substation	105	273	0%	5%	105	1	13-Jan-21 A	12-Oct-21	07-Mar-22	19-Jun-22	250 New Activity		
o5-6090(M42)	Side Wide Arch Details	105	168	0%	5%	105	2	28-Apr-21 A	12-Oct-21	07-Mar-22	19-Jun-22	250 New Activity		
EP SP 66 12-WF	P6A-M43.05.02.01 DDA Process and Layout Design (2.1)	408	947	66.91%		135	1	10-Apr-19 A	11-Nov-21	07-Jul-21	19-Jun-22	220		
-	/P6A-M43.05.02.01.1 MSW treatment process design for incineration (2.1.13)	347	466	61.1%		135		03-Aug-20 A			26-Apr-22	166		
05-5120	Leachate Collection and Treatment (2.1.13.05) (2 Packages)	105	105	0%	0%	105		30-Jun-21	12-Oct-21		26-Apr-22	196	30-Jun-21	
						135					04-Dec-21	23	50-0un-21	
05-5130	Waste Water Treatment System (2.1.13.06) (2 Packages)	105	296	0%	5%			20-Jan-21 A	11-Nov-21					
05-5140	Overall Plan Water Scheme (2.1.13.07)	105	236	28.57%	5%	75		20-Jan-21 A	12-Sep-21	23-Jul-21		23		12
o5-5150	Boiler Feed Water System (2.1.13.03) (2 Pack ages)	105	346	85.71%	45%	15 Si		03-Aug-20 A			22-Dec-21	161		14-Jul-21, Boiler Feed Water System (2.1.13.03) (2 F
<u> </u>	/P6A-M43.05.02.01.2 MSW treatment process design for mechanical treatment (2.1.14)	105	268	28.57%		75	1	19-Dec-20 A	12-Sep-21	07-Jul-21	19-Sep-21	7		
o5-3510	Water Treatment Plant and Boiler Water Treatment (Demin Unit) Plant	105	268	28.57%	5%	75	1	19-Dec-20 A	12-Sep-21	07-Jul-21	19-Sep-21	7		12
EP_SP_66_12-W	/P6A-M43.05.02.01.3 Waste heat recovery and Power generation system (21.15)	408	541	74.26%		105	2	20-Apr-20 A	12-Oct-21	25-Aug-21	19-Jun-22	250		
<u> </u>	Power Island (Steam Turbine Generator, Pressure Reducing and Desuperheating Station, Air Cooled Condenser)	105	446	57.14%	5%	45	2	25-May-20 A	13-Aug-21	06-May-22	19-Jun-22	310		13-Aug-21, Power Island (S
o5-5230	Closed Circuit Cooling Water System	105	511	28.57%	5%	75	2	20-Apr-20 A	12-Sep-21	25-Aug-21	07-Nov-21	56		12
o5-5240	Compressed Air Plants	105	180	0%	5%	105	1	16-Apr-21 A	12-Oct-21	24-Oct-21	05-Feb-22	116		
EP_SP_66_12-W	/P6A-M43.05.02.01.5 Logistic arrangement design for MSW and Ash and Residues (21.17)	105	105	0%		105	3	30-Jun-21	12-Oct-21	16-Oct-21	27-Feb-22	138		
<u> </u>	Weighbridge Systems	105	105	0%	0%	105	3	30-Jun-21	12-Oct-21	15-Nov-21	27-Feb-22	138	30-Jun-21	
5-4410	Mechanical Shredder	105	105	0%	0%	105	3	30-Jun-21	12-Oct-21	16-Oct-21	28-Jan-22	108	30-Jun-21	
EP_SP_66_12-W	/P6A-M43.05.02.01.6 Site Master Layout Plan and Plant Layout (2.1.18)	105	105	0%		105	3	30-Jun-21	12-Oct-21	07-Mar-22	19-Jun-22	250		
05-3520	Site Master Layout Plan and Plant Layout	105	105	0%	0%	105	3	30-Jun-21	12-Oct-21	07-Mar-22	19-Jun-22	250	30-Jun-21	
EP SP 66 12-W	/P6A-M43.05.02.01.7 Statutory Fire Compliance (2.1.26)	60	844	46.67%		32	1	10-Apr-19 A	31-Jul-21	06-Nov-21	07-Dec-21	129		
<u> </u>	Fire Safety Compliance	60	844	46.67%	5%	32	1	10-Apr-19 A	31-Jul-21	06-Nov-21	07-Dec-21	129		31-Jul-21, Fire Safety Compliance, Fir
	P6A-M43.05.02.02 DDA Ground Treatment, Reclamation, Seawall, Breakwater, Berth (2.2)	346	1154	52.31%		165			11-Dec-21		29-Mar-22	108		
05-3430-2(M37)		105	1049	42.86%	65%	60		15-Oct-18 A		, j	17-Oct-21	50		28-Aug-21, Ge
■ 05-3490						135			11-Dec-21			108		30-Jul-21
	Onshore vessel power supply system (2.2.24)	135	135	0%	0%			30-Jul-21			29-Mar-22			30-Jui-21
	P6A-M43.05.02.03 DDA Incineration Plant Buildings (23)	1093	1108	78.04%		240		13-Feb-19 A	24-Feb-22		06-Apr-23	406		
	/P6A-M43.05.02.03.1 General Layout Drawings and Fire Saftey Strategy (2.3.25)	105	105	0%		105		30-Jun-21	12-Oct-21	26-Feb-22		250		
o 5-3290	Process Building	105	105	0%	0%	105	3	30-Jun-21	12-Oct-21	26-Feb-22	10-Jun-22	241 Revised durtation 135 to 105	30-Jun-21	
o 5-3300	ACC Equipment Yard	105	105	0%	0%	105	3	30-Jun-21	12-Oct-21	07-Mar-22	19-Jun-22	250 Revised durtation 135 to 105	30-Jun-21	
o 5-3310	Turbine Hall Building	105	105	0%	0%	105	3	30-Jun-21	12-Oct-21	07-Mar-22	19-Jun-22	250	30-Jun-21	
o 5-3320	CCCW Building	105	105	0%	0%	105	3	30-Jun-21	12-Oct-21	07-Mar-22	19-Jun-22	250	30-Jun-21	
o 5-3330	Chimney	105	105	0%	0%	105	3	30-Jun-21	12-Oct-21	07-Mar-22	19-Jun-22	250	30-Jun-21	
o 5-3340	Elevated Drive Way and Associated Structures	105	105	0%	0%	105	3	30-Jun-21	12-Oct-21	07-Mar-22	19-Jun-22	250	30-Jun-21	
05-3350	Reception Pavilion	105	105	0%	0%	105	3	30-Jun-21	12-Oct-21	07-Mar-22	19-Jun-22	250	30-Jun-21	;
EP_SP_66_12-W	P6A-M43.05.02.03.2 Foundation design (2.3.13)	137	137	0%		137	3	30-Jun-21	13-Nov-21	23-Oct-21	21-Jan-23	434		
<u> </u>	Process Building Waste Bunker, Tipping Hall, Basin Area and Workshop	137	137	0%	0%	137	3	30-Jun-21	13-Nov-21	23-Oct-21	08-Mar-22	115	30-Jun-21	
o 5-3230	ACC Equipment Yard	137	137	0%	0%	137	3	30-Jun-21	13-Nov-21	05-Jan-22	21-May-22	189	30-Jun-21	

135

3-Month Rolling Programme (June 2021)

Turbin Hall Building

Page 6 of 15

a 05-3240

Remaining Work

Actual Work

Critical Remaining Work

Milestone

30-Jun-21 11-Nov-21 08-Jan-22 22-May-22

30-Jun-21

Képpel S	eghers eghers											Contract No.	. EP/SP/66/12	2
さ宵五格斯 KEPPELSEGHERS-2	- 板 筆 慰 夢 会 さ CHEN (ULA FORT VENTURE									Int		Management Faci	lities, Phase 1	
ity ID	Activity Name	Original Duration	At Completion Duration	Duration % Complete	Activity % Complete	Remaining Primary Constraint Duration	Current Start	Current Finish	Late Start	Late Finish	Total Float M43 Remarks	Jun 43	2021 Jul 44	
<u> </u>	Compressor and CCCW Building	137	137	0%	0%	137	30-Jun-21	13-Nov-21	12-Jan-22	28-May-22	196	30-Jun-21		
= 05-3270	Elevated Drive Way and Associated Structures	137	137	0%	0%	137	30-Jun-21	13-Nov-21	23-Feb-22	09-Jul-22	238	30-Jun-21		
05-3280	Reception Pavilion	137	137	0%	0%	137	30-Jun-21	13-Nov-21	07-Sep-22	21-Jan-23	434	30-Jun-21		
EP_SP_66_12-	WP6A-M43.05.02.03.3 Structural design (2.3.14)	189	189	0%		189	30-Jun-21	04-Jan-22	17-Jul-21	06-Apr-23	457			
o 5-5330	Process Building	189	189	0%	0%	189	30-Jun-21	04-Jan-22	24-Jan-22	31-Jul-22	208	30-Jun-21		
o 05-5350	Turbin Hall Building (2.3.14.03)	189	189	0%	0%	189	30-Jun-21	04-Jan-22	21-Apr-22	26-Oct-22	295	30-Jun-21		
o 05-5360	Compressor and CCCW Building	189	189	0%	0%	189	30-Jun-21	04-Jan-22	17-Jul-21	21-Jan-22	17	30-Jun-21		
a 05-5370	Chimney	135	135	0%	0%	135	07-Aug-21	19-Dec-21	31-Dec-21	14-May-22	146		07-Aug-2	
o 05-5380	Elevated Drive Way and associated structures	189	189	0%	0%	189	30-Jun-21	04-Jan-22	02-Jan-22	09-Jul-22	186	30-Jun-21		
a 05-5390	Reception Pavilion Structural Design	159	159	0%	0%	159 Start On or Aft	r 30-Jun-21*	05-Dec-21	30-Oct-22	06-Apr-23	487	30-Jun-21*		

0-Jun-21 0-Jun-21 0-.lun-21 0-Jun-21 0-Jun-21 07-Aug-21 0-Jun-21 -Jun-21 11kV/380V Power Transformers and 11kV Earthing Transformer 11-May-21 A 14-Jul-21 14-Jul-21, 11kV/380V Power Transformers and 11kV Earthing o5-3360 85.71% 15-Jul-22 29-Jul-22 105 65 5% 15 380 120 30-Jun-21 120 05-3370 E&IC Package 1 (Process Island) 120 0% 0% 30-Jun-21 27-Oct-21 17-Sep-21 14-Jan-22 o5-3380 165 324 135 Finish On 05-Feb-22 19-Jun-22 E&IC Package 2 (Power Island) 23-Dec-20 A 11-Nov-21* WP6A-M43.05.02.03.8 Operation Management System (2.3.15.04) 05-3390 Supervisory Control/Data Acquisition/Distributed Control (SCADA/DCS) System (12 Packages) 105 28.57% 5% 08-Jun-20 A 12-Sep-21 18-Sep-21 01-Dec-21 12-Sep-21 **a** 05-3420 Automatic License Plate and Container Recoginition System (ALPCRS) 105 105 0% 0% 105 30-Jun-21 12-Oct-21 19-Aug-21 01-Dec-21 30-Jun-21 WP6A-M43.05.02.03.5 Mechanical works design (2.3.16) EP_SP_66_12-WP6A-M43.05.02.03.5.1 Plant and Equipment 1093 03-Jul-21 05-3580 Weighbridge Systems 240 240 0% 240 24-Feb-22 03-Jul-21 27-Feb-22 30-Jun-21 0% 30-Jun-21 **o**5-3590 Waste Crane and Grapple System 105 356 20.95% 5% 83 30-Sep-20 A 20-Sep-21 07-Nov-21 28-Jan-22 130 20-S 105 **o**5-3600 Mechanical Shredder 452 0% 5% 188 09-Oct-20 A 03-Jan-22 25-Jul-21 28-Jan-22 25 228 127 05-3610 Incineration System (9 Packages) 105 1096 0% 5% 13-Feb-19 A 12-Feb-22 04-Nov-21 19-Jun-22 05-3620 Heat Recovery Boiler (8 Packages) 105 1003 0% 5% 228 17-May-19 A 12-Feb-22 11-Jul-21 23-Feb-22 o5-3630 105 720 16-Jul-19 A 14-Nov-21 18-Nov-21 137 ■ 04-Jul-21, Boiler Feed Water Systems (4 Packages), Boiler Feed Wa Boiler Feed Water Systems (4 Packages) 95.24% 5% 04-Jul-21 **o**5-3640 Ash cranes 30 298 0% 65% 157 09-Feb-21 A 03-Dec-21 25-Aug-21 28-Jan-22 56 105 293 19-Jul-21, Leachate collection and treatment, Leachate col **o**5-3650 Leachate collection and treatment 80.95% 45% 30-Sep-20 A 19-Jul-21 07-Apr-22 26-Apr-22 04-Jul-21, Flue Gas Treatment System (12 Packages), Flue Gas Treat o5-3790 Flue Gas Treatment System (12 Packages) 105 629 95.24% 5% 15-Oct-19 A 04-Jul-21 15-Jun-22 19-Jun-22 350 05-3800 Boiler ash and APC residue handling and solidification 105 434 54.29% 5% 48 Start On or After 09-Jun-20 A 16-Aug-21 10-Mar-22 26-Apr-22 253 16-Aug-21, Boiler ash and APC res Steam Turbine Generator (STG) and Pressure Reducing and Desuperheating Station (PRDS) 105 57.14% 45 310 13-Aug-21, Steam Turbine Generato o5-3810 380 5% 30-Jul-20 A 13-Aug-21 06-May-22 19-Jun-22 o5-3820 Air cooled condenser 105 435 4 76% 5% 100 30-Jul-20 A 07-Oct-21 14-Oct-21 21-Jan-22 106 05-3825(3) Closed Circuit Cooling Water System 105 478 0% 5% 143 30-Jul-20 A 19-Nov-21 15-Dec-21 06-May-22 168 o5-3830 Compressed Air Plants 105 0% 210 101 1078 5% 13-Feb-19 A 25-Jan-22 09-Oct-21 06-May-22 EP_SP_66_12-WP6A-M43.05.02.03.5.2 Process Pipeworks (Incl. Ductworks) and Valves 851 86.65% 16-May-19 A 22-Jul-21 19-Jun-22 52 20-Aug-21, Process island (fur o5-3840 Process island (furnace-boiler-FGC) 105 828 50.48% 5% 16-May-19 A 20-Aug-21 29-Apr-22 19-Jun-22 303 57 14% 45 22 13-Aug-21, Pipebridge A (Between F **o**5-4350 Pipebridge A (Between Process island & Turbine Hall) 105 351 5% 28-Aug-20 A 13-Aug-21 22-Jul-21 04-Sep-21 **o**5-4360 Compressed Air Plantarea 105 381 28.57% 5% 75 28-Aug-20 A 12-Sep-21 04-Oct-21 17-Dec-21 12-Sep-21, Pipebridge B (Between CCCW Area & Turbine Hall) 14-Jul-21, Pipebridge B (Between CCCW Area & Turbine Hall **o**5-4370 105 321 85.71% 5% 15 14-Jul-21 29-Jul-21 12-Aug-21 28-Aug-20 A 29 13-Aug-21, Pipebridge C (Between Tu 05-4380 Pipebridge C (Between Turbine Hall & ACC Equipment Yard) 105 351 57.14% 5% 45 28-Aug-20 A 13-Aug-21 22-Jul-21 04-Sep-21 22 **o**5-4950 105 28.57% 75 28-Aug-20 A 12-Sep-21 06-Jan-22 21-Mar-22 12-Sep-21 o5-4960 ACC Equipment Yard 105 381 28.57% 5% 75 28-Aug-20 A 12-Sep-21 04-Oct-21 17-Dec-21 05-4970 CCCW Area 105 381 28.57% 5% 75 28-Aug-20 A 12-Sep-21 04-Oct-21 17-Dec-21 12-Sep-21,

3-Month Rolling Programme (June 2021)

Page 7 of 15



環境保護署

Contract No. EP/SP/66/12 Keppel Seghers 背面格斯一根草雕管会 Integrated Waste Management Facilities, Phase 1 EP_SP_66_12-WP6A-M43.05.02.03.5.3 Process steel structure support (For eqipment, piping & duct, cable tray e 30-Jul-20 A 05-3530-1(M42) Process island (furnace-boiler-FGC) (Prefab 2) 75 167 0% 45% 75 30-Mar-21 A 12-Sep-21 08-Aug-21 21-Oct-21 39 Extracted Activity o5-3550 Turbine Hal 105 339 96.19% 5% 30-Jul-20 A 03-Jul-21 23-Oct-22 26-Oct-22 480 Pipebridge (Between CCCW Area & Turbine Hall) o5-3560 105 321 85.71% 15 28-Aug-20 A 14-Jul-21 29-Jul-21 12-Aug-21 05-3570 Pipebridge (Between Turbine Hall & ACC Equipment Yard) 105 351 57 14% 5% 45 28-Aug-20 A 13-Aug-21 22-Jul-21 04-Sep-21 22 12-WP6A-M43.05.02.03.5.4 Equipment and piping insulation **a** 05-4500 Incineration System 105 105 105 Start On or After 30-Jun-21* 12-Oct-21 04-Sep-21 17-Dec-21 0% 0% 05-4510 Heat Recovery Boiler 105 105 0% 0% 105 Start On or After 30-Jun-21* 12-Oct-21 04-Sep-21 17-Dec-21

12-Sep-21 3-Jul-21, Turbine Hall, Turbine Hall, 03-Jul-21 14-Jul-21, Pipebridge (Between CCCW Area & Turbine Hall), 13-Aug-21, Pipebridge (Between Turb 30-Jun-21* 30-Jun-21 **a** 05-4520 Boiler Feed Water Systems 105 105 0% 0% 105 Start On or After 30-Jun-21* 12-Oct-21 04-Sep-21 17-Dec-21 30-Jun-21 105 0% 30-Jun-21 05-4530 Flue Gas Treatment System 105 0% 105 Start On or After 30-Jun-21* 12-Oct-21 04-Sep-21 17-Dec-21 **a** 05-4540 Boiler ash and APC residue handling and solidification 105 105 0% 0% 105 Start On or After 30-Jun-21* 12-Oct-21 04-Sep-21 17-Dec-21 30-Jun-21 o5-4550 Steam Turbine Generator (STG) and Pressure Reducing and Desuperheating Station (PRDS) 105 252 28.57% 45% 75 12-Sep-21 12-Sep-21 04-Oct-21 17-Dec-21 04-Jan-21 A **o**5-4560 Air cooled condenser 105 252 28 57% 45% 75 04-Jan-21 A 12-Sep-21 04-Oct-21 17-Dec-21 12-Sep-21. **o**5-4570 Closed Circuit Cooling Water System 105 105 105 0% 30-Jun-21 12-Oct-21 04-Sep-21 17-Dec-21 P6A-M43.05.02.03.6. Fire services installation design (2.3.17) 05-3660 Fire Systems 5% 10-Apr-19 A 01-Jul-21 06-Dec-21 07-Dec-21 01-Jul-21, Fire Systems, Fire Systems, 01-Jul-21 **o**5-3680 FS schematics 105 105 0% 0% 105 25-Aug-21 07-Dec-21 30-Jun-21 30-Jun-21 12-Oct-21 WP6A-M43.05.02.03.7 Building services design (excluding fire services installation design) (2.3.18 **05-3690** Electrical Services and Lighting (7 Packages) 135 135 0% 0% 135 30-Jun-21 26-Jul-21 30-Jun-21 13-Sep-21 05-3710 Odour Control 135 135 0% 135 24-Sep-21 05-Feb-22 0% 13-Sep-21 25-Jan-22 **o**5-3720 Plumbing (7 Packages) 135 135 0% 0% 135 Start On or After 30-Jun-21* 11-Nov-21 25-Aug-21 06-Jan-22 30-Jun-21 Drainage (7 Packages) 105 13-Sep-21 05-3730 105 0% 0% 13-Sep-21 26-Dec-21 24-Sep-21 06-Jan-22 ELV (7 Packages) 26-Jul-21 — 05-3740 135 135 0% 0% 135 26-Jul-21 07-Dec-21 26-Jul-21 07-Dec-21 05-3750 Lifts and Escalators 135 135 0% 0% 135 15-Aug-21 27-Dec-21 29-Aug-21 10-Jan-22 15-Aug-21 **o**5-3770 Building Management System (BMS) 135 135 135 20-Sep-21 01-Feb-22 30-Jun-21 0% 30-Jun-21 11-Nov-21 0% 05-3780 Vehicle & Container Wash System 105 105 0% 0% 105 Start On 15-Jul-21* 27-Oct-21 15-Jul-21 27-Oct-21 0 Revised duration 135 to 15-Jul-21* 05-3780-1(5a) Process CCTV System 135 135 0% 135 Start On 15-Jul-21* 26-Nov-21 15-Jul-21 26-Nov-21 05-3780-2(M20) Water Cannon System 28-Aug-21, Water Can 60 60 0% 0% 60 30-Jun-21 28-Aug-21 27-Jul-21 24-Sep-21 30-Jun-21 EP_SP_66_12-WP6A-M43.05.02.9.7 Building services design (excluding fire services installation design) (2.3.06) **05-5510** Electrical Services and Lighting 135 135 0% 0% 135 30-Jun-21 11-Nov-21 26-Jul-21 07-Dec-21 26 30-.lun-21 05-5520 135 135 0% 0% 135 30-Jun-21 11-Nov-21 25-Aug-21 06-Jan-22 30-Jun-21 05-5530 ELV 135 0% 135 11-Nov-21 30-Jun-21 135 0% 30-Jun-21 02-Sep-21 14-Jan-22 05-5540 Building Management System (BMS) 135 135 0% 0% 135 30-Jun-21 11-Nov-21 22-May-22 03-Oct-22 326 30-Jun-21 6A-M43.05.02.04 DDA Me chanical Treatment Plant Building (2.4) **a** 05-5160 Architectural Design (2.4.25) 105 Start On or After 30-Jun-21* 105 105 0% 0% 12-Oct-21 26-Aug-21 08-Dec-21 30-Jun-21 **a** 05-5170 Foundation design (2.4.13) 135 135 0% 0% 135 13-Sep-21 25-Jan-22 05-Feb-22 19-Jun-22 145 13-Sep-21 **o**5-5210 Fire services installation design (2.4.17) 0% 0% 60 29-Aug-21 60 60 27-Oct-21 09-Oct-21 07-Dec-21 29-Aug-21 WP6A-M43.05.02.04.7 Building services design (excluding fire services installation design) (2.4.18) **o**5-3850 LV and Emergency Power Distribution Design 135 0% 135 Start On or After 30-Jun-21* 26-Jul-21 07-Dec-21 13-Sep-21 — 05-3870 Odour Control 135 135 0% 0% 135 13-Sep-21 25-Jan-22 24-Sep-21 05-Feb-22 **5-3880** Plumbing 1 4 1 135 135 0% 0% 135 30-Jun-21 11-Nov-21 25-Aug-21 06-Jan-22 30-Jun-21

3-Month Rolling Programme (June 2021)

Page 8 of 15

Remaining Work Actual Milestone Actual Work ◆ Critical Milestone Critical Remaining Work Milestone

環境保護署

Keppel Seg 专事品格數 - ↓ KEPPEL SEGMES - ZHE	板 華剛 夢 公司									In	tegrated Waste Man		lo. EP/SP/66 cilities, Phas		環境保護署 Environmental Protection De
D	Activity Name	Original Duration	At Completion Duration	Duration % Complete	Activity % Complete	Remaining Primary Constraint Duration	Current Start	Current Finish	Late Start	Late Finish	Total Float M43 Remarks	Jun 43	Jul 44	2021 Aug 45	Sep 40
o 05-3890	Drainage	105	105	0%	0%	105	13-Sep-21	26-Dec-21	24-Sep-21	06-Jan-22	11			10	13-Sep-21
o 05-3900	Lighting and small power	135	135	0%	0%	135	26-Jul-21	07-Dec-21	26-Jul-21	07-Dec-21	0		26-Jul-21		
EP_SP_66_12-WP6	6A-M43.05.02.05 DDA Wastewater Treatment Plant (2.5)	254	254	0%		254	30-Jun-21	10-Mar-22	04-Jul-21	09-Aug-22	152				
o5-3920	Architectural Design (2.5.25)	135	135	0%	0%	135	30-Jun-21	11-Nov-21	05-Feb-22	19-Jun-22	220	30-Jun-21			
o 05-3930	Foundation design (2.5.13)	135	135	0%	0%	135	30-Jun-21	11-Nov-21	27-Sep-21	08-Feb-22	89	30-Jun-21	1		
o 5-3940	Structural design (2.5.14)	135	135	0%	0%	135	30-Jun-21	11-Nov-21	27-Sep-21	08-Feb-22	89	30-Jun-21			
o 5-3950	Electrical and instrumentation works design (2.5.15)	254	254	0%	0%	254	30-Jun-21	10-Mar-22	29-Nov-21	09-Aug-22	152	30-Jun-21			
o 05-3960	Mechanical works design (2.5.16) (2 Packages)	234	234	0%	0%	234	30-Jun-21	18-Feb-22	04-Jul-21	22-Feb-22	4	30-Jun-21	 		
o 05-3970	Fire services installation design (2.5.17) (2 Packages)	60	60	0%	0%	60 Start On or After	29-Aug-21*	27-Oct-21	09-Oct-21	07-Dec-21	41		! ! !	29-Au	ıg-21*
_	P6A-M43.05.02.05.7 Building services design (excluding fire services installation design) (2.5.18)	180	180	0%		180	30-Jun-21	26-Dec-21	26-Jul-21	06-Jan-22	11				
o5-3980	LV and Emergency Power Distribution Design for IWMF Waste Water Treatment Plant	135	135	0%	0%	135	30-Jun-21	11-Nov-21	26-Jul-21	07-Dec-21	26	30-Jun-21			
o 5-4010	Plumbing	135	135	0%	0%	135	30-Jun-21	11-Nov-21	25-Aug-21	06-Jan-22	56	30-Jun-21			
o 5-4020	Drainage	105	105	0%	0%	105	13-Sep-21	26-Dec-21	24-Sep-21	06-Jan-22	11				13-Sep-21
o 5-4030	ELV	135	135	0%	0%	135	26-Jul-21	07-Dec-21	26-Jul-21	07-Dec-21	0		26-Jul-21		
EP_SP_66_12-WP	6A-M43.05.02.06 DDA Water Treatment Plant Building (2.6)	399	399	0%		399	30-Jun-21	02-Aug-22	26-Jul-21	09-Aug-22	7				
o 5-4050	Architectural Design (2.6.25)	135	135	0%	0%	135	30-Jun-21	11-Nov-21	05-Feb-22	19-Jun-22	220	30-Jun-21	<u> </u>		
05-4080	Electrical and instrumentation works design (2.6.15)	324	324	0%	0%	324	13-Sep-21	02-Aug-22	20-Sep-21	09-Aug-22	7				13-Sep-21
05-4090	Mechanical works design (2.6.16)	256	256	0%	0%	256	13-Sep-21	26-May-22	27-Nov-21	09-Aug-22	75				13-Sep-21
05-4100	Fire services installation design (2.6.17)	60	60	0%	0%	60	29-Aug-21	27-Oct-21	09-Oct-21	07-Dec-21	41				ug-21
<u>—</u>	P6A-M43.05.02.06.7 Building services design (excluding fire services installation design) (2.6.18)	180	180	0%		180	30-Jun-21	26-Dec-21	26-Jul-21	06-Jan-22	11		 		
o 5-4110	Electrical Services and Lighting	135	135	0%	0%	135	26-Jul-21	07-Dec-21	26-Jul-21	07-Dec-21	0		26-Jul-21		
o 5-4140	Plumbing	135	135	0%	0%	135	30-Jun-21	11-Nov-21	25-Aug-21	06-Jan-22	56	30-Jun-21	<u> </u>		
o5-4150	Drainage	105	105	0%	0%	105	13-Sep-21	26-Dec-21	24-Sep-21	06-Jan-22	11		 		13-Sep-21
o 5-4160	ELV	135	135	0%	0%	135	26-Jul-21	07-Dec-21	26-Jul-21	07-Dec-21	0		26-Jul-21		
	6A-M43.05.02.07 DDA Administration Building (2.7)	180	180	0%		180	30-Jun-21	26-Dec-21	26-Jul-21	10-Jan-22	15				
05-4170	Architectural Design (2.7.21)	105	105	0%	0%	105 Start On or After	30-Jun-21*	12-Oct-21	26-Aug-21	08-Dec-21	57	30-Jun-21*	<u> </u>		
05-4210	Fire services installation design (2.7.14)	60	60	0%	0%	60	28-Sep-21	26-Nov-21	09-Oct-21	07-Dec-21	11		 		28-Se
	P6A-M43.05.02.07.6 Building services design (excluding fire services installation design) (2.7.15)	180	180	0%		180	30-Jun-21	26-Dec-21	26-Jul-21	10-Jan-22	15		! ! !		
o5-4220	Electrical Services and Lighting	135	135	0%	0%	135	26-Jul-21	07-Dec-21	26-Jul-21	07-Dec-21	0		26-Jul-21		
o 5-4250	Plumbing	135	135	0%	0%	135	30-Jun-21	11-Nov-21	25-Aug-21	06-Jan-22	56	30-Jun-21			
o 5-4260	Drainage	105	105	0%	0%	105	13-Sep-21	26-Dec-21	24-Sep-21	06-Jan-22	11				13-Sep-21
o 5-4270	ELV	135	135	0%	0%	135	16-Jul-21	27-Nov-21	26-Jul-21	07-Dec-21	10		16-Jul-21		
5-4280	Lifts and Escalators	135	135	0%	0%	135	14-Aug-21	26-Dec-21	29-Aug-21	10-Jan-22	15			14-Aug-21	
_	6A-M43.05.02.08 DDA IWMF Substation (2.8)	272	776	0%		287	27-Feb-20 A	12-Apr-22	26-Jul-21	27-Sep-22	168		<u> </u>		
05-4290	Architectural Design (2.8.25)	105	105	0%	0%	105 Start On or After	30-Jun-21*	12-Oct-21		08-Dec-21	57	30-Jun-21*			
05-4300	Foundation design (2.8.13)	135	135	0%	0%	135	30-Jun-21	11-Nov-21		01-Jul-22	232	30-Jun-21	 		
o 5-4310	Structural design (2.8.14)	195	776	0%	65%	287	27-Feb-20 A	12-Apr-22	15-Dec-21	27-Sep-22	168				
05-4320	Electrical and instrumentation works design (2.8.15)	75	75	0%	0%	75	30-Jun-21	12-Sep-21	14-Aug-21	27-Oct-21	45 Revised durtation 135 to 105	30-Jun-21	1		12-S
05-4340	Fire services installation design (2.8.17)	60	60	0%	0%	60	29-Aug-21	27-Oct-21	22-Jan-22	22-Mar-22	146			29-A	ug-21
	P6A-M43.05.02.08.7 Building services design (excluding fire services installation design) (2.8.18)	135	135	0%		135	30-Jun-21	11-Nov-21	26-Jul-21	20-Jul-22	251				
o5-4990	Electrical Services and Lighting	135	135	0%	0%	135	30-Jun-21	11-Nov-21	26-Jul-21	07-Dec-21	26	30-Jun-21			
o 5-5010	Plumbing	135	135	0%	0%	135	30-Jun-21	11-Nov-21	25-Aug-21	06-Jan-22	56	30-Jun-21			

Actual Work

♦ Milestone

Critical Remaining Work

◆ ◆ Critical Milestone

Page 9 of 15

Keppel Se	eghers ==											Contract No	o. EP/SP/66/12 環境保護署
古寶五格斯	- 紙 筆 慰 夢 会 ブ BMEN HULA CONT VENTURE									In	tegrated Was	ste Management Fac	
REPPEL SEGMENS - 2	Activity Name	Original Duration	At Completion Duration	Duration % Complete	Activity % Complete	Remaining Primary Constrai	int Current Start	Current Finish	Late Start	Late Finish	Total Float M43 Remarks	Jun	2021 Jul Aug :
05-5020	Drainage	105	105	0%	0%	105	30-Jun-21	12-Oct-21	07-Apr-22	20-Jul-22	281	43 30-Jun-21	44 45
05-5030	ELV	135	135	0%	0%	135	30-Jun-21	11-Nov-21	26-Jul-21	07-Dec-21	26	30-Jun-21	
05-5030-1	Building Management System (BMS)	135	135	0%	0%	135	30-Jun-21	11-Nov-21	17-Nov-21	31-Mar-22	140	30-Jun-21	
EP_SP_66_12-V	VP6A-M43.05.02.4 DDA Elevated Drive Way and Associated Structures Foundation	135	135	0%		135	30-Jun-21	11-Nov-21	20-Mar-22	01-Aug-22	263		
EP_SP_66_12-	WP6A-M43.05.02.4.1 Building services design (excluding fire services installation design)	135	135	0%		135	30-Jun-21	11-Nov-21	20-Mar-22	01-Aug-22	263		
05-5560	Building Management System (BMS)	135	135	0%	0%	135	30-Jun-21	11-Nov-21	20-Mar-22	01-Aug-22	263	30-Jun-21	
EP_SP_66_12-V	VP6A-M43.05.02.5 DDA Reception Pavilion	135	135	0%		135	30-Jun-21	11-Nov-21	27-May-22	08-Oct-22	331		
EP_SP_66_12-	WP6A-M43.05.02.5.1 Building services design (excluding fire services installation design)	135	135	0%		135	30-Jun-21	11-Nov-21	27-May-22	08-Oct-22	331		
05-2130-1	Building Management System (BMS)	135	135	0%	0%	135	30-Jun-21	11-Nov-21	27-May-22	08-Oct-22	331	30-Jun-21	
EP_SP_66_12-V	VP6A-M43.05.02.6 DDA CCCW Building	135	135	0%		135	30-Jun-21	11-Nov-21	06-Aug-22	18-Dec-22	402		
EP_SP_66_12-	WP6A-M43.05.02.6.1 Building services design (excluding fire services installation design)	135	135	0%		135	30-Jun-21	11-Nov-21	06-Aug-22	18-Dec-22	402		
05-2130-2	Building Management System (BMS)	135	135	0%	0%	135	30-Jun-21	11-Nov-21	06-Aug-22	18-Dec-22	402	30-Jun-21	
P_SP_66_12-V	VP6A-M43.05.02.10 DDA Roads and Utilities (210)	270	532	16.3%		226	28-Aug-20 A	10-Feb-22	07-Jul-21	19-Dec-23	677		
EP_SP_66_12-	WP6A-M43.05.02.10.1 Permanent road works layout on the Artificial Island (2 10.13)	135	135	0%		135	30-Jun-21	11-Nov-21	25-Mar-23	19-Dec-23	768		
05-4470	Roads and hardstandings layout	135	135	0%	0%	135	30-Jun-21	11-Nov-21	25-Mar-23	06-Aug-23	633	30-Jun-21	
05-4480	Road signage and markings	135	135	0%	0%	135	30-Jun-21	11-Nov-21	07-Aug-23	19-Dec-23	768	30-Jun-21	
EP_SP_66_12-	WP6A-M43.05.02.10.2 Sewerage design on the Artificial Island (2.10.14)	135	135	0%		135	30-Jun-21	11-Nov-21	25-Aug-21	07-Sep-22	300		
05-4430	Foul Sewerage	135	135	0%	0%	135	30-Jun-21	11-Nov-21	25-Aug-21	06-Jan-22	56	30-Jun-21	
05-4440	Contaminated Sewerage	135	135	0%	0%	135	30-Jun-21	11-Nov-21	26-Apr-22	07-Sep-22	300	30-Jun-21	
EP_SP_66_12-	WP6A-M43.05.02.10.3 Drainage system design on the Artificial Island (2.10.15)	105	105	0%		105	30-Jun-21	12-Oct-21	30-Jul-21	06-Jan-22	86		
05-5310	Surface water Drainage System	105	105	0%	0%	105	30-Jun-21	12-Oct-21	24-Sep-21	06-Jan-22	86	30-Jun-21	
05-5320	First Flush Drainage System concept	105	105	0%	0%	105	30-Jun-21	12-Oct-21	30-Jul-21	11-Nov-21	30	30-Jun-21	
EP_SP_66_12-	WP6A-M43.05.02.10.4 Water supply system design on the Artificial Island (2.10.16)	191	191	0%		191	30-Jun-21	06-Jan-22	25-Aug-21	18-Aug-22	224		
05-5250	Potable Water Distribution System	135	135	0%	0%	135	30-Jun-21	11-Nov-21	06-Apr-22	18-Aug-22	280	30-Jun-21	
05-5260	Recycled Water System	135	135	0%	0%	135	30-Jun-21	11-Nov-21	06-Apr-22	18-Aug-22	280	30-Jun-21	
05-5270	Irrigation System	135	135	0%	0%	135	30-Jun-21	11-Nov-21	25-Aug-21	06-Jan-22	56	30-Jun-21	
05-5280	Rainwater harvesting System	135	135	0%	0%	135	30-Jun-21	11-Nov-21	25-Aug-21	06-Jan-22	56	30-Jun-21	
05-5300-2(M24	Building Services system for seawater intake (2.10.04.09)	90	90	0%	0%	90	30-Jul-21	27-Oct-21	09-Oct-21	06-Jan-22	71		30-Jul-21
05-5300-3(5a)	Chemical scrubber system for odour control (2.10.16.10)	135	135	0%	0%	135	25-Aug-21	06-Jan-22	24-Sep-21	05-Feb-22	30		25-Aug-21
EP_SP_66_12-	WP6A-M43.05.02.10.6 Design of telecommunication and other utilities (2.10.18)	226	226	0%		226	30-Jun-21	10-Feb-22	19-Aug-21	03-Aug-23	539		
05-3400 (M21)	Computerised Maintenance Management System (CMMS)	105	105	0%	0%	105	14-Aug-21	26-Nov-21	19-Aug-21	01-Dec-21	5		14-Aug-21
05-3410 (M21)	Information and Document Management System (IDMS)	105	105	0%	0%	105	30-Jun-21	12-Oct-21	19-Aug-21	01-Dec-21	50	30-Jun-21	
05-4590	Site Lighting Concept / Schematics	135	135	0%	0%	135	30-Jun-21	11-Nov-21	22-Mar-23	03-Aug-23	630	30-Jun-21	
0F 4000													

3-Month Rolling Programme (June 2021)

Lightning Protection System concept / schematics

Microwave transmission of FS direct link

05-5400-1(M22) Automatic Traffic Control System (ATCS)

Pipebridge A

Fuel Handling System concept / schematics

Design of Pipe / Utilities Trenches concept

Sitewide Utilities Trenches Design

EP_SP_66_12-WP6A-M43.05.02.10.7.3 Layout Plan for Pipe Bridge Network

135

135

135

135

135

135

135

135

135

135

135

135

135

366

0%

0%

0%

0%

0%

0%

55.56%

324 55.56%

0%

0%

0%

0%

0%

5%

135

135

135

135

135

135

60

Page 10 of 15

5-4600

o5-4640

o5-4650

6 05-5040

o5-5050

o5-7000

Remaining Work

Actual Milestone

Actual Work

Critical Remaining Work

Milestone

30-Jun-21 11-Nov-21 02-Sep-21 14-Jan-22

28-Nov-21 11-Apr-22

12-Aug-22 24-Dec-22

12-Aug-22 24-Dec-22

10-Feb-22 30-Dec-22 13-May-23

09-Feb-22 03-Feb-23 17-Jun-23

121

457

493

348

7 Extracted Activity

11-Dec-21

10-Jan-22

10-Jan-22

28-Aug-20 A 28-Aug-21 07-Jul-21 04-Sep-21

09-Oct-20 A 28-Aug-21 07-Jul-21 04-Sep-21

30-Jul-21

29-Sep-21

28-Sep-21

29-Aug-21

29-Aug-21

30-Jun-21

30-Jul-21

29-Sep-21

28-Sep-21

28-Aug-21, Pipebridge A

29-Aug-21 🔲

29-Aug-21

Keppel Seg	phers 上										l.a		to al 14/a a to 14/a		lo. EP/SP/6		環境保護署 Environmental Protection Department
Activity ID	Activity Name	Original Duration	At Completion Duration	Duration % Complete	Activity % Complete	Remaining Duration	Primary Constraint C	Current Start	Current Finish	Late Start	Late Finish		M43 Remarks	anagement Fa	Cililles, Pha	2021	Sen
<u> </u>	Pipebridge B	135	366	55.56%	5%	60	2	28-Aug-20 A	28-Aug-21	07-Jul-21	04-Sep-21	7	Extracted Activity	43	44	45	28-Aug-21, Pipebridge B,
05-7020	Pipebridge C	135	366	55.56%	5%	60		28-Aug-20 A			04-Sep-21		Extracted Activity				28-Aug-21, Pipebridge C,
					378	60			-		·	7	Extracted Activity				
	/P6A-M43.05.02.10.7.1 Foundaion Plan for Pipe Bridge Network	135	366	55.56%	F0/			28-Aug-20 A	_		04-Sep-21	,	Established Astroits				00 Ave 04 Bisshides A
05-7030	Pipebridge A	135	324	55.56%	5%	60			28-Aug-21		04-Sep-21		Extracted Activity				28-Aug-21, Pipebridge A,
<u> </u>	Pipebridge B	60	366	0%	5%	60			28-Aug-21		04-Sep-21		Extracted Activity				28-Aug-21, Pipebridge B,
o5-7050	Pipebridge C	60	366	0%	5%	60		28-Aug-20 A			04-Sep-21	7	Extracted Activity				28-Aug-21, Pipebridge C,
<u> </u>	/P6A-M43.05.02.10.7.2 Structure Plan for Pipe Bridge Network	135	366	55.56%		60	2	28-Aug-20 A	_	07-Jul-21	04-Sep-21	7					
05-7060	Pipebridge A	135	324	55.56%	5%	60	0	09-Oct-20 A	28-Aug-21		04-Sep-21	7	Extracted Activity				28-Aug-21, Pipebridge A,
<u> </u>	Pipebridge B	135	366	55.56%	5%	60	2	28-Aug-20 A	28-Aug-21	07-Jul-21	04-Sep-21	7	Extracted Activity				28-Aug-21, Pipebridge B,
<u> </u>	Pipebridge C	135	366	55.56%	5%	60	2	28-Aug-20 A	28-Aug-21	07-Jul-21	04-Sep-21	7	Extracted Activity				28-Aug-21, Pipebridge C,
EP_SP_66_12-WP	6A-M43.05.02.11 DDA Architectural, Finishes and Landscaping Works (2.11)	202	202	0%		202	0)4-Jul-21	21-Jan-22	03-Feb-22	03-Mar-23	406					
EP_SP_66_12-WF	P6A-M43.05.02.11.1 External and internal finishes design for Incineration Plant Buildings	202	202	0%		202	0	04-Jul-21	21-Jan-22	03-Feb-22	16-Jan-23	360					
<u> </u>	External and internal finishes design for Chimney	135	135	0%	0%	135	0)9-Sep-21	21-Jan-22	04-Sep-22	16-Jan-23	360					09-Sep-21
a 05-4770	External and internal finishes design for the IWMF Substation (2.11.20)	137	137	0%	0%	137	0	04-Jul-21	17-Nov-21	03-Feb-22	19-Jun-22	214		04-Jul-2			
EP_SP_66_12-WF	P6A-M43.05.02.11.7 Lands cape masterplan (2.11.21)	105	105	0%		105	1	13-Sep-21	26-Dec-21	19-Nov-22	03-Mar-23	432					
<u> </u>	WaterFeature	105	105	0%	0%	105	1	13-Sep-21	26-Dec-21	19-Nov-22	03-Mar-23	432					13-Sep-21
■ 05-4780-1(6C)	Turbine Hall Building (2.11.07.04)	105	105	0%	0%	105	1	13-Sep-21	26-Dec-21	19-Nov-22	03-Mar-23	432			<u> </u>		13-Sep-21
05-4780-2(6C)	Reception Pavilion (2.11.07.06)	105	105	0%	0%	105	1	13-Sep-21	26-Dec-21	19-Nov-22	03-Mar-23	432					13-Sep-21
05-4780-3(6C)	MT Plant Building and Water Treatment Plant Building (2.11.07.07)	105	105	0%	0%	105	1	13-Sep-21	26-Dec-21	19-Nov-22	03-Mar-23	432					13-Sep-21
05-4780-4(6C)	Administration Building (2.11.07.08)	105	105	0%	0%	105	1	13-Sep-21	26-Dec-21	19-Nov-22	03-Mar-23	432					13-Sep-21
□ 05-4780-5(6C)	IWMF Substation (2.11.07.09)	105	105	0%	0%	105	1	13-Sep-21	26-Dec-21	19-Nov-22	03-Mar-23	432					13-Sep-21
05-4780-6(6C)	Process Building (2.11.07.10)	105	105	0%	0%	105	1	13-Sep-21	26-Dec-21	19-Nov-22	03-Mar-23	432					13-Sep-21
EP_SP_66_12-WF	P6A-M43.05.02.11.8 Architectural Detailing - Site Wide (2.11.30)	135	135	0%		135	1	12-Aug-21	24-Dec-21	14-Feb-22	28-Jun-22	186					
05-4800	Architectural Detailing - Site Wide Concept	135	135	0%	0%	135	1	12-Aug-21	24-Dec-21	14-Feb-22	28-Jun-22	186			<u>;</u>	12-Aug-21	
EP SP 66 12-WP	6A-M43.05.02.12 DDA Testing and Commissioning (2.12)	180	979	0%		180	2	23-Apr-19 A	26-Dec-21	15-Jun-22	17-Aug-23	599			!		
05-4810-1(5a)	Factory Acceptance Testing plan (2.12.09.02-07) (8 Packages)	105	904	0%	5%	105	2	23-Apr-19 A	12-Oct-21	15-Jun-22	27-Sep-22	350					
<u> </u>	Site Acceptance Testing plan (2.12.10)	105	105	0%	0%	105		13-Sep-21	26-Dec-21	05-May-23	17-Aug-23	599					13-Sep-21
	6A-M43.05.02.13 DDA Transportation Facilities for the Operation (2.13)	608	608	0%		608		I4-Aug-21	13-Apr-23	· ·	13-Dec-24	610			<u> </u>		
05-4850	Design of vehicles for MSW and Ash and Residue's delivery (2.13.05)	493	493	0%	0%	493		14-Aug-21	19-Dec-22		12-Jun-24	541			-	14-Aug-21	
05-4860	Design of marine vessels for the use of the Employer and visitors (2.13.06)	608	608	0%	0%	608		14-Aug-21	13-Apr-23		13-Dec-24	610				14-Aug-21	
	6A-M43.05.02.14 DDA Miscellaneous Works (2.14)	588	588	0%		588		28-Sep-21	08-May-23	·	30-Jun-24				-		
05-4880	Design of visitors and environmental education facilities (2.14.06)	588	588	0%	0%	588		28-Sep-21	08-May-23	21-Nov-22		419					28-Sep-21 □
	6A-M43.05.02.16 DDA Auxiliary Plant Systems (2.16)	297	297	0%		297		30-Jun-21	22-Apr-22		21-Nov-22	213			!		20-3ep-21 L
05-4940-1(5a)	IWMF Laboratory (2.16.08)	135	135	0%	0%	135		80-Jun-21	11-Nov-21		21-Nov-22	375		30-Jun-21			
						269		28-Jul-21			05-Nov-22	197		50-5un-21	28-Jul-21		
05-4940-2(5a)	hoisting systems (2.16.10)	269	269	62.86%	0%				22-Apr-22						28-Jui-21		
	WP6A-M43.06 Procurement of Major Equipment	1357	1612	62.86%		504		18-Jun-18 A	15-Nov-22	30-Jun-21		1648			!		
-	PGA-M43.06.1 Off-site Fabrication of Incineration Modules	1357	1601	62.86%		504				30-Jun-21		1648					
100	6A-M43.06.1.25 Material Procurement	911	1157	93.41%	00.075	60			28-Aug-21		21-May-27	2092					
06-1000-1(1)	Mechanical Equipment Material Submission and Approval	180	1147	66.67%	66.67%	60			28-Aug-21		21-May-27				 		28-Aug-21, Mechanical E
06-1000-2(1)	Pipe Material Submission and Approval	180	670	66.67%	92%	60			28-Aug-21		21-May-27	2092			-		28-Aug-21, Pipe Material
o6-1000-3(1)	Electrical and Instrumentation Material Submission and Approval	180	670	66.67%	66.67%	60			28-Aug-21	23-Mar-27	21-May-27	2092					28-Aug-21, Electrical and
a 06-1010-1(1)	Mechanical Equipment Procurement (incl. FAT)	90	1002	100%	45%	0	2	29-Jun-18 A	27-Mar-21 A					ar-21 A			
3-Month Ro	olling Programme (June 2021)						*	Actual \	Remaining	♦ ♦ Work		tual Miles					



Contract No. EP/SP/66/12 Integrated Waste Management Facilities, Phase 1

2	P	環境保護署 Environmental Protection Departm
1		

	EN HUA JOINT VENTURE										10 9 . 011			<u>ciilles, Phase</u>		
0	Activity Name	Original Duration	At Completion Duration	Duration % Complete	Activity % Complete	Remaining Primary Constraint Duration	Current Start	Current Finish	Late Start	Late Finish	Total Float	M43 Remarks	Jun	Jul 2	21 Aug	Sep
EP_SP_66_12-WF	P6A-M43.06.1.26 Fabrication of Module (TPU)	544	707	22.43%		422	18-Sep-20 A	25-Aug-22	30-Jun-21	25-Aug-22	0		43	44	45	46
FP SP 66 12-W	VP6A-M43.06.1.26.1 Process Island Furnace Boiler Line 1	442	604	27.83%		319	18-Sep-20 A	14-May-22	30-Jun-21	14-May-22	0			! ! !		
06-2010(6)	Process Island Furnace Boiler Line 1 Structure Cutting, Painting, Pre-assembly & Erection	390	548		32.56%	263	18-Sep-20 A	,		19-Mar-22	0			! ! !		
				32.56%			·							<u> </u>		
06-2020(6)	Process Island Furnace Boiler Line 1 Equipment Fabrication	300	341	62%	62%	114	15-Nov-20 A	21-Oct-21	30-Jun-21	21-Oct-21	0					
06-2030(6)	Process Island Furnace Boiler Line 1 Equipment Installation	264	389	9.47%	9.47%	239	31-Jan-21 A	23-Feb-22	30-Jun-21	23-Feb-22	0			1 1 1		
o 06-2040(6)	Process Island Furnace Boiler Line 1 Piping Fabrication & installation	350	459	8.86%	8.86%	319	10-Feb-21 A	14-May-22	30-Jun-21	14-May-22	0					
EP_SP_66_12-W	/P6A-M43.06.1.26.2 Process Island Furnace Boiler Line 2	439	559	27.79%		317	31-Oct-20 A	12-May-22	30-Jun-21	12-May-22	0			:		
o6-2100(6)	Process Island Furnace Boiler Line 2 Structure Cutting, Painting, Pre-assembly & Erection	390	519	28.97%	28.97%	277	31-Oct-20 A	02-Apr-22	30-Jun-21	02-Apr-22	0			!		
06-2110(6)	Process Island Furnace Boiler Line 2 Equipment Fabrication	300	354	57.67%	57.67%	127	15-Nov-20 A	03-Nov-21	30-Jun-21	03-Nov-21	0					
o6-2120(6)	Process Island Furnace Boiler Line 2 Equipment Installation	256	387	7.42%	7.42%	237	31-Jan-21 A	21-Feb-22	30-Jun-21	21-Feb-22	0					
a 06-2130(6)	Process Island Furnace Boiler Line 2 Piping Fabrication & installation	317	317	0%	0%	317	30-Jun-21	12-May-22	30-Jun-21	12-May-22	0		30-Jun-21			
_	VP6A-M43.06.1.26.3 Process Island Furnace Boiler Line 3	427	523			305		30-Apr-22		30-Apr-22	0					
<u> </u>				25.13%		292	24-Nov-20 A	<u>'</u>		<u> </u>	0			! ! !		
06-2190(6)	Process Island Furnace Boiler Line 3 Structure Cutting, Painting, Pre-assembly & Erection	390	510					· ·		17-Apr-22	0					
o 06-2200-1(6)	Process Island Furnace Boiler Line 3 Equipment Fabrication	300	355	50.67%	50.67%	148	05-Dec-20 A	24-Nov-21	15-Aug-21	09-Jan-22	46					
6 06-2210-1(6)	Process Island Furnace Boiler Line 3 Equipment Installation	218	218	0%	0%	218	10-Aug-21	15-Mar-22	25-Sep-21	30-Apr-22	46			10-A	ug-21	
6 06-2220-1(6)	Process Island Furnace Boiler Line 3 Piping Fabrication & installation	305	305	0%	0%	305	30-Jun-21	30-Apr-22	30-Jun-21	30-Apr-22	0		30-Jun-21			
EP_SP_66_12-W	VP6A-M43.06.1.26.4 Process Island Furnace Boiler Line 4	475	555	25.68%		353	10-Dec-20 A	17-Jun-22	30-Jun-21	17-Jun-22	0					
o6-2280(6)	Process Island Furnace Boiler Line 4 Structure Cutting, Painting, Pre-assembly & Erection	390	515	19.74%	19.74%	313	10-Dec-20 A	08-May-22	30-Jun-21	08-May-22	0			1		
06-2290-1(6)	Process Island Furnace Boiler Line 4 Equipment Fabrication	300	393	35%	35%	195	14-Dec-20 A	10-Jan-22	19-Aug-21	01-Mar-22	50					
o 06-2300-1(6)	Process Island Furnace Boiler Line 4 Equipment Installation	225	225	0%	0%	225	17-Aug-21	29-Mar-22	06-Oct-21	18-May-22	50			; 	17-Aug-21	
o 6-2310-1(6)	Process Island Furnace Boiler Line 4 Piping Fabrication & installation	353	353	0%	0%	353	30-Jun-21	17-Jun-22	30-Jun-21	17-Jun-22	0		30-Jun-21			
■ EP SP 66 12-W	/P6A-M43.06.1.26.5 Process Island Furnace Boiler Line 5	514	594	23.74%		392	10-Dec-20 A	26-Jul-22	30-Jun-21	26-Jul-22	0					
o6-2370(6)	Process Island Furnace Boiler Line 5 Structure Cutting, Painting, Pre-assembly & Erection	390	554	9.74%	9.74%	352	10-Dec-20 A	16-Jun-22	30-Jun-21	16-Jun-22	0					
06-2380(6)	Process Island Furnace Boiler Line 5 Equipment Fabrication	300	407	30.33%	30.33%	209	14-Dec-20 A			04-Apr-22	70					
	```													 		
<b>6-2400-1(6)</b>	Process Island Furnace Boiler Line 5 Piping Fabrication & installation	392	392	0%	0%	392	30-Jun-21	26-Jul-22	11111	26-Jul-22	0		30-Jun-21			
EP_SP_66_12-W	/P6A-M43.06.1.26.6 Process Island Furnace Boiler Line 6	544	609	22.43%		422	25-Dec-20 A	25-Aug-22	30-Jun-21	25-Aug-22	0					
06-2460(6)	Process Island Furnace Boiler Line 6 Structure Cutting, Painting, Pre-assembly & Erection	390	529	2.05%	2.05%	382	03-Feb-21 A	16-Jul-22	30-Jun-21	16-Jul-22	0					
<b>o</b> 6-2470(6)	Process Island Furnace Boiler Line 6 Equipment Fabrication	300	466	7%	7%	279	25-Dec-20 A	04-Apr-22	18-Sep-21	23-Jun-22	80					
<b>6-2490(6)</b>	Process Island Furnace Boiler Line 6 Piping Fabrication & installation	422	422	0%	0%	422	30-Jun-21	25-Aug-22	30-Jun-21	25-Aug-22	0		30-Jun-21			
EP_SP_66_12-WF	P6A-M43.06.1.7 Fabrication of Module (FGC)	626	638	19.49%		504	16-Feb-21 A	15-Nov-22	30-Jun-21	15-Nov-22	0					
EP_SP_66_12-W	VP6A-M43.06.1.7.1 Process Island FGC Line 1	500	505	24.4%		378	23-Feb-21 A	12-Jul-22	30-Jun-21	12-Jul-22	0					
06-2000(6)	Process Island FGC Line 1 Structure Cutting, Painting, Pre-assembly & Erection	460	369	47.39%	47.39%	242	23-Feb-21 A	26-Feb-22	30-Jun-21	26-Feb-22	0					
o6-2550(6)	Process Island FGC Line 1 Equipment Fabrication	199	199	0%	0%	199	30-Jun-21	14-Jan-22	19-Aug-21	05-Mar-22	50		30-Jun-21	! !		
<b>o</b> 06-2560(6)	Process Island FGC Line 1 Equipment Installation	229	229	0%			19-Jul-21	04-Mar-22		23-Apr-22	50		-	19-Jul-21		
06-2570(6)	Process Island FGC Line 1 Piping Fabrication & installation	351	351	0%		351	27-Jul-21	12-Jul-22		12-Jul-22	0		ļ	27-Jul-21		
_														2,-001-21		
<u> </u>	/P6A-M43.06.1.7.2 Process Island FGC Line 2	460	384			250		06-Mar-22		25-Apr-22	50			<u> </u>	<u></u>	
06-2630(6)	Process Island FGC Line 2 Structure Cutting, Painting, Pre-assembly & Erection	460	384	45.65%		250	16-Feb-21 A			06-Mar-22	0					
<b>6-2640(6)</b>	Process Island FGC Line 2 Equipment Fabrication	216	216	0%	0%	216	30-Jun-21	31-Jan-22	20-Aug-21	23-Mar-22	51		30-Jun-21			
<b>o</b> 06-2650(6)	Process Island FGC Line 2 Equipment Installation	223	223	0%	0%	223	26-Jul-21	05-Mar-22	15-Sep-21	25-Apr-22	51			26-Jul-21		
EP_SP_66_12-W	VP6A-M43.06.1.7.3 Process Island FGC Line 3	582	593	20.96%		460	17-Feb-21 A	02-Oct-22	30-Jun-21	02-Oct-22	0					
			445	20.70/	38.7%	282	47.5 1.04.4	07.400	20 1 01	07 Amr 00	0			<del> </del>		
o6-2720(6)	Process Island FGC Line 3 Structure Cutting, Painting, Pre-assembly & Erection	460	415	38.7%	30.7%	262	17-Feb-21 A	07-Apr-22	30-Jun-21	07-Apr-22	0					

**3-Month Rolling Programme (June 2021)** 

Page 12 of 15

Remaining Work Actual Work

◆ Actual Milestone

Critical Milestone

Critical Remaining Work

Milestone



Contract No. EP/SP/66/12 Integrated Waste Management Facilities, Phase

2	FR	環境保護署 Environmental Protection Departm
1		

D	Activity Name						A	0	1 -1 - 01	A CONTRACTOR	Table Class March Co. 1	e Management Fa		0001	
		Duration	Duration Duration	Duration % Complete	Activity % Complete	Remaining Primary Duration	Constraint Current Start	Gurrent Finish	Late Start	Late Finish	iotai ⊢ioat   M43 Hemarks	Jun 43	Jul 44	2021 Aug 45	Sep 46
<b>6-2740(6)</b>	Process Island FGC Line 3 Equipment Installation	220	220	0%	0%	220	24-Sep-21	01-May-22	23-Nov-21	30-Jun-22	60				24-Sep-21
<b>o</b> 06-2750(6)	Process Island FGC Line 3 Piping Fabrication & installation	396	396	0%	0%	396	30-Jun-21	30-Jul-22	30-Jun-21	30-Jul-22	0	30-Jun-21			
o6-2760(6)	Process Island FGC Line 3 Electircal & Instrumentation Fabrication & installation	460	460	0%	0%	460	30-Jun-21	02-Oct-22	30-Jun-21	02-Oct-22	0	30-Jun-21	-;		
EP_SP_66_12-W	P6A-M43.06.1.7.4 Process Island FGC Line 4	467	467	0%		467	30-Jun-21	09-Oct-22	30-Jun-21	09-Oct-22	0				
06-2810(6)	Process Island FGC Line 4 Structure Cutting, Painting, Pre-assembly & Erection	322	322	0%	0%	322	30-Jun-21	17-May-22	30-Jun-21	17-May-22	0	30-Jun-21	:		
<b>o</b> 6-2820(6)	Process Island FGC Line 4 Equipment Fabrication	261	261	0%	0%	261	30-Jun-21	17-Mar-22	09-Aug-21	26-Apr-22	40	30-Jun-21			
<b>o</b> 6-2840(6)	Process Island FGC Line 4 Piping Fabrication & installation	392	392	0%	0%	392	30-Jun-21	26-Jul-22	30-Jun-21	26-Jul-22	0	30-Jun-21			
<b>o</b> 06-2850(6)	Process Island FGC Line 4 Electircal & Instrumentation Fabrication & installation	460	460	0%	0%	460	07-Jul-21	09-Oct-22	07-Jul-21	09-Oct-22	0	07-Ju	21		
EP_SP_66_12-W	/P6A-M43.06.1.7.5 Process Island FGC Line 5	477	477	0%		477	30-Jun-21	19-Oct-22	30-Jun-21	19-Oct-22	0		<u> </u>		
06-2900(6)	Process Island FGC Line 5 Structure Cutting, Painting, Pre-assembly & Erection	352	352	0%	0%	352	30-Jun-21	16-Jun-22	30-Jun-21	16-Jun-22	0	30-Jun-21			
<b>o</b> 06-2910(6)	Process Island FGC Line 5 Equipment Fabrication	267	267	0%	0%	267	30-Jun-21	23-Mar-22	30-Jul-21	22-Apr-22	30	30-Jun-21			
06-2930(6)	Process Island FGC Line 5 Piping Fabrication & installation	430	430	0%	0%	430	02-Jul-21	04-Sep-22	02-Jul-21	04-Sep-22	0	02-Jul-21			
06-2940(6)	Process Island FGC Line 5 Electircal & Instrumentation Fabrication & installation	460	460	0%		460	17-Jul-21	19-Oct-22		19-Oct-22	0		17-Jul-21		
	/P6A-M43.06.1.7.6 Process Island FGC Line 6	504	504	0%		504	30-Jun-21	15-Nov-22	30-Jun-21		0				
06-2990(6)	Process Island FGC Line 6 Structure Cutting, Painting, Pre-assembly & Erection	422	422	0%		422	30-Jun-21	25-Aug-22	30-Jun-21		0	30-Jun-21			
06-3000(6)	Process Island FGC Line 6 Equipment Fabrication	338	338	0%		338	30-Jun-21	02-Jun-22	17-Aug-21	-	48	30-Jun-21			
	Process Island FGC Line 6 Piping Fabrication & installation	430				430			29-Jul-21		0		20 Jul 21		
06-3020(6)	, ·		430	0%	0%		29-Jul-21	01-Oct-22					29-Jul-21		
06-3030(6)	Process Island FGC Line 6 Electircal & Instrumentation Fabrication & installation	460	460	0%	0%	460	13-Aug-21	15-Nov-22	13-Aug-21		0			13-Aug-21	
_	P6A-M43.06.2 Off-site Fabrication of Turbine Modules	648	1453	46.76%		345	18-Jun-18 A		30-Jun-21		53				
	P6A-M43.06.2.1 Material Procurement	546	1345	56.59%		237	18-Jun-18 A	21-Feb-22	11-Sep-21	, i	73				
06-1050-2(1)	Pipe Material Submission and Approval	90	90	0%	0%	90	30-Jun-21	27-Sep-21	22-Dec-21	21-Mar-22	175	30-Jun-21			
06-1050-3(1)	Electircal and Instrumentation Material Submission and Approval	90	90	0%	0%	90	30-Jun-21	27-Sep-21	05-Feb-22	05-May-22	220	30-Jun-21			
06-1060-1(1)	Mechanical Equipment Procurement (Incl. FAT)	380	1255	61.32%	61.32%	147	18-Jun-18 A	23-Nov-21	11-Sep-21	04-Feb-22	73				
06-1060-2(1)	Pipe Material Procurement (Incl. FAT)	180	612	14.44%	14.44%	154	29-Mar-20 A	30-Nov-21	19-Oct-21	21-Mar-22	111		!		
06-1060-3(1)	Electrical and Instrumentation Material Procurement (Incl. FAT)	365	695	35.07%	35.07%	237	29-Mar-20 A	21-Feb-22	11-Sep-21	05-May-22	73				
EP_SP_66_12-WP	P6A-M43.06.2.2 Fabrication of Module (Power Island)	345	345	0%		345	30-Jun-21	09-Jun-22	30-Jun-21	01-Aug-22	53				
EP_SP_66_12-W	/P6A-M43.06.2.2.1 Turbine Module 1	310	310	0%		310	30-Jun-21	05-May-22	30-Jun-21	05-May-22	0				
06-4000(6)	Turbine Module 1 - Structure Cutting, Painting, Pre-assembly & Erection	265	265	0%	0%	265	30-Jun-21	21-Mar-22	30-Jun-21	21-Mar-22	0	30-Jun-21			
06-4010(6)	Turbine Module 1 - Equipment Fabrication	300	300	0%	0%	300	10-Jul-21	05-May-22	10-Jul-21	05-May-22	0	10-	Jul-21		
06-4020(6)	Turbine Module 1 - Equipment Installation	300	300	0%	0%	300	10-Jul-21	05-May-22	10-Jul-21	05-May-22	0	10-	Jul-21		
EP_SP_66_12-W	/P6A-M43.06.2.2.2 Turbine Module 2	345	345	0%		345	30-Jun-21	09-Jun-22	07-Aug-21	17-Jul-22	38				
06-4200(6)	Turbine Module 2 - Structure Cutting, Painting, Pre-assembly & Erection	300	300	0%	0%	300	30-Jun-21	25-Apr-22	07-Aug-21	02-Jun-22	38	30-Jun-21	-!		
06-4210(6)	Turbine Module 2 - Equipment Fabrication	300	300	0%	0%	300	14-Aug-21	09-Jun-22	21-Sep-21	17-Jul-22	38			14-Aug-21	
06-4220(6)	Turbine Module 2 - Equipment Installation	300	300	0%	0%	300	14-Aug-21	09-Jun-22	21-Sep-21	17-Jul-22	38			14-Aug-21	
EP SP 66 12-W	/P6A-M43.06.2.2.3 Turbine Module 3	345	345	0%		345	30-Jun-21	09-Jun-22	22-Aug-21	01-Aug-22	53		 		
06-4400(6)	Turbine Module 3 - Structure Cutting, Painting, Pre-assembly & Erection	300	300	0%		300	30-Jun-21	25-Apr-22	22-Aug-21		53	30-Jun-21			
06-4410(6)	Turbine Module 3 - Equipment Fabrication	300	300	0%		300	14-Aug-21	09-Jun-22	06-Oct-21					14-Aug-21	
06-4420(6)	Turbine Module 3 - Equipment Installation	300	300	0%			14-Aug-21	09-Jun-22	06-Oct-21		53			-	
_		471	471	0%	0 /6	471					50			14-Aug-21	
_	P6A-M43.06.3 Procurement for ACC Units				00/		30-Jun-21	13-Oct-22	19-Aug-21			00 live 04			
06-1110	Material & Equipment Procurement	78	78 400	0%		78 400	30-Jun-21	15-Sep-21	19-Aug-21		50	30-Jun-21			15-
06-1120	Off-site Fabrication of ACC Units	400			0%		09-Sep-21	13-Oct-22	29-Oct-21						-Sep-21

## **3-Month Rolling Programme (June 2021)**

Page 13 of 15

Remaining Work Actual Work Critical Remaining Work ◆ Actual Milestone

◆ Critical Milestone

Milestone

	- 紙 等 財 費 会 ユ CMEN HELA CONTY VENTERIE											tegrated	d Waste Management		2 現境保護署 Environmental Protection D
·	Activity Name	Original Duration	At Completion Duration	Duration % Complete	Activity % Complete	Remaining Duration	Primary Constraint	Current Start	Current Finish	Late Start	Late Finish	Total Float M4	3 Remarks  Jun  43	202 Jul 44	1 Aug Sep
06-1190-3(1)	Electircal and Instrumentation Material Submission and Approval	180	180	0%	0%	180		30-Jun-21	26-Dec-21	17-Aug-21	12-Feb-22	48	30-Jun-		40 40
EP_SP_66_12-V	WP6A-M43.06.7 Procurement for HV Transformers and Associated Equipment	550	1020	44%		308		19-Jul-19 A	03-May-22	28-Oct-21	27-Sep-22	147			
EP_SP_66_12-W	VP6A-M43.06.7.1 Procurement of Transformers & EDG	550	1020	44%		308		19-Jul-19 A	03-May-22	24-Nov-21	27-Sep-22	147			
06-1280(1)	Procurement of Transfromers	550	1020	44%	44%	308		19-Jul-19 A	03-May-22	24-Nov-21	27-Sep-22	147			
EP_SP_66_12-W	NP6A-M43.06.7.2 Procurement of Switchboard/Pannels and Cables	90	90	0%		90		13-Sep-21	11-Dec-21	28-Oct-21	25-Jan-22	45			
06-2090(1)	Material Submission and Approval	90	90	0%	0%	90		13-Sep-21	11-Dec-21	28-Oct-21	25-Jan-22	45			13-Sep-21
EP_SP_66_12-V	WP6A-M43.06.10 Procruement and Off-site Fabrication of Pipe Bridges (Incl. Pipings)	439	623	27.79%		317		28-Aug-20 A	12-May-22	30-Jun-21	12-May-22	0			
06-1390(1)	Material Submission and Approval	90	348	53.33%	53.33%	42		28-Aug-20 A	10-Aug-21	30-Jun-21	10-Aug-21	0			Material Submission and Appro
06-1400	Material & Equipment Procurement	108	108	0%	0%	108		11-Aug-21	26-Nov-21	11-Aug-21	26-Nov-21	0		11-Aı	ıg-21
EP_SP_66_12-W	VP6A-M43.06.10.1 Fabrication of Pipe Bridge	250	250	0%		250		05-Sep-21	12-May-22	05-Sep-21	12-May-22	0			
EP_SP_66_12-\	WP6A-M43.06.10.1.1 Pipe Bridge C1 & D1	250	250	0%		250		05-Sep-21	12-May-22	05-Sep-21	12-May-22	0			
06-5000(6)	Process Island Pipebridge (C1) & Pipe Rack (D1) Structure Cutting, Painting, Pre-assembly &	250	250	0%	0%	250		05-Sep-21	12-May-22	05-Sep-21	12-May-22	0			05-Sep-21
<u> </u>	Erection 2-WP6A-M43.08 Maritime Works	849	881	68.08%		271		·	27-Mar-22	30-Jun-21	_	1881			· 
	WP6A-M43.08.1 Marine Construction	849	881	68.08%		271		29-Oct-19 A		30-Jun-21		1881			
	VP6A-M43.08.1.1 Phase I - Construction of Perimeter Seawalls	843	875			265		29-Oct-19 A	21-Mar-22		28-May-22	68			
	WP6A-M43.08.1.1.1 Seawall and Berth at DCM Area	843	875			265		29-Oct-19 A			28-May-22	68			
<u>-</u>	2-WP6A-M43.08.1.1.1.5 Seawall Structural Works	843	875	68.56%		265		29-Oct-19 A			28-May-22	68			
08-1115(3)	Caisson infill, Solid ballast, toe protection, precast concrete blocksetc Laying				939/	45		29-Oct-19 A			27-Aug-21	14			12 Aug 21 Coignon infill So
_		250	655	82%	82%	265			13-Aug-21						13-Aug-21, Caisson infill, Sc
_	2-WP6A-M43.08.1.1.1.5.1 Remain Works	295	414	10.17%				01-Feb-21 A	21-Mar-22	04-Aug-21		68			
	6) Precast Yard Setup	60	163	76.67%	76.67%			01-Feb-21 A	13-Jul-21	04-Aug-21		35			cast Yard Setup, Precast Yard Setup, 13-
<b>08-1105-08(6)</b>		140	140	0%	0%	140		14-Jul-21	30-Nov-21	18-Aug-21	04-Jan-22	35		14-Jul-21	
<b>08-1105-09(6)</b>	6) Prefabrication of Precast Beam & Slab for Seawall B	140	140	0%	0%	140		14-Jul-21	30-Nov-21	18-Aug-21	04-Jan-22	35		14-Jul-21	
<b>a</b> 08-1120	Construction of Seawall and Wave Wall Extension from +3mPD to Deck Level for Seawall A	220	220	0%	0%	220		14-Aug-21	21-Mar-22	21-Oct-21	28-May-22	68		14-	Aug-21
<b>08-1120-1(6)</b>	Construction of Seawall and Wave Wall Extension from +3mPD to Deck Level for Seawall B	220	220	0%	0%	220		14-Aug-21	21-Mar-22	28-Aug-21	04-Apr-22	14		14-	Aug-21
	WP6A-M43.08.1.2 Phase II - Reclamation, Breakwater and Berth Construction	511	647	46.94%		271		19-Jun-20 A	27-Mar-22	30-Jun-21	21-May-27	1881			
EP_SP_66_12-\	WP6A-M43.08.1.2.1 Reclamation	301	451	9.97%		271		01-Jan-21 A	27-Mar-22	30-Jun-21	21-May-27	1881			
EP_SP_66_12-	-WP6A-M43.08.1.2.1.6 Reclamation Works	271	361	0%		271		01-Apr-21 A	27-Mar-22	30-Jun-21	22-Apr-22	26			
EP_SP_66_12	2-WP6A-M43.08.1.2.1.6.1 Reclamation Fill	96	128	0%		96		29-May-21 A	03-Oct-21	17-Jul-21	17-Oct-21	14			
■ 08-1200-3 (M	M35) Reclamation fill for Marine Access from -9.0 mPD to +2.5 mPD (~300,000m3@4000m3/d)	75	60	61%	61%	29		30-May-21 A	29-Jul-21	17-Jul-21	15-Aug-21	18		2	9-Jul-21, Reclamation fill for Marine Acc
<b>a</b> 08-1220(6)	Reclamation fill for Marine Access from +25 to Formation Level (75,000m 3 @ 40 00 m3/d)	19	19	0%	0%	19		15-Sep-21	03-Oct-21	29-Sep-21	17-Oct-21	14			15-Sep-21
08-3030(6)	Fill up +2.5 to +7.5mPD at East Edge Area (Stage 3-2) (127,250m 3 @ 4000m3/d)	32	73	62%	62%	12		29-May-21 A	10-Aug-21	15-Aug-21	27-Aug-21	18			10-Aug-21, Fill up +2.5 to +7.5n
<b>08-3040(6)</b>	Fill up +2.5 to +7.5mPD at West Edge Area (Stage 3-3) (127,250m3@ 4000m3/d)	32	32	0%	0%	32		14-Aug-21	14-Sep-21	28-Aug-21	28-Sep-21	14		14-	Aug-21 14
EP_SP_66_12	2-WP6A-M43.08.1.2.1.6.3 Surcharge Filling	90	203	0%		113		01-Apr-21 A	20-Oct-21	30-Jun-21	20-Oct-21	0			
08-3010(6)	Fill up +6 to +11&12mPD at Process Building (West) (Stage 2) (75,000m3 @ 2000m3/d)	38	113	39.47%	39.47%	23		01-Apr-21 A	22-Jul-21	30-Jun-21	22-Jul-21	0		Fill up	+6 to +11&12mPD at Process Building (
<b>08-3020(6)</b>	Fill up +6 to +12mPD at TH & CCCW Building (Stage 3) (95,000m3 @ 2500m3/d)	48	48	0%	0%	48		23-Jul-21	08-Sep-21	23-Jul-21	08-Sep-21	0		23-Jul-21	08-Sep
<b>08-3020-1(6)</b>	Fill up +6 to +12mPD at ACC Building (Stage 4) (51,000m3 @ 2500m3/d)	20	20	0%	0%	20		09-Sep-21	28-Sep-21	09-Sep-21	28-Sep-21	0			09-Sep-21
<b>08-3060(6)</b>	Fill up +7.5 to +11&12mPD at West Edge Area (Stage 5) (55,000m3@ 2500m3/d)	22	22	0%	0%	22		29-Sep-21	20-Oct-21	29-Sep-21	20-Oct-21	0			29-S
EP_SP_66_12	2-WP6A-M43.08.1.2.1.6.4 Surcharge Period	271	303	0%		271		29-May-21 A	27-Mar-22	17-Jul-21	22-Apr-22	26			
08-3090(6)	Loading @ +11&12mPD at Process Building (East) (Stage 1)	180	180	17.78%	17.78%	148		29-May-21 A	24-Nov-21	17-Jul-21	11-Dec-21	17			
<b>08-3100(6)</b>	Loading @ +11&12mPD at Process Building (West) (Stage 2)	180	180	0%	0%	180		23-Jul-21	18-Jan-22	17-Sep-21	15-Mar-22	56		23-Jul-21	
08-3110(6)	Loading @ +12mPD at TH & CCCW Building (Stage 3)	180	180	0%	0%	180		09-Sep-21	07-Mar-22	09-Sep-21		0			09-Sep-21
08-3110-1(6)		180	180	0%	0%	180		29-Sep-21	27-Mar-22	25-Oct-21		26			29-S
- 00 0110 1(0)	actually german actions and ground gr			0,0	070	.00		20 OOP 21	27 11101 22	20 00( 2)					
<b>Month R</b>	Rolling Programme (June 2021)							Actual '	iing Work Vork Remaining	◆ ◆ Work		tual Milesto tical Milesto			




Contract No. EP/SP/66/12

2	PP	環境保護署 Environmental Protection Departm
1		Environmental Protection Departm

KEPPEL SEGILER - 22IEN IU.A FORT VENTURE Activity Name	Original	At Completion	Duration %	Activity %	Remaining Primary Constraint	Current Start	Current Finish	Late Start	Late Finish	tegrated Waste Ma			2021	_
	Duration	Duration	Complete	Complete	Duration						Jun 43	Jul 44	Aug 45	Sep 46
EP_SP_66_12-WP6A-M43.08.1.2.1.6.5 Retaining Wall	14	14	0%		14	30-Jun-21	13-Jul-21	09-Jul-21	16-Sep-21	65				
■ 08-3140(6) Temporary Gabion Retaining Wall for Surcharge Laying at Northern Edge (~50m)	0	0	0%	0%	0	30-Jun-21	30-Jun-21	16-Sep-21	16-Sep-21	79	30-Jun-21		Gabion Retaining Wall for Su	
■ 08-3160(6) Temporary Gabion Retaining Wall for Surcharge Laying at Southern Edge (~50m)	14	14	0%	0%	14	30-Jun-21	13-Jul-21	09-Jul-21	22-Jul-21	9	30-Jun-21	13-Jul-21,	Temporary Gabion Retaining \	Wall for Surcharge
EP_SP_66_12-WP6A-M43.08.1.2.1.1 Instrumentation	195	335	15.38%		165	11-Jan-21 A	11-Dec-21	05-Sep-21	21-May-27	1987				
08-1340 (M23) Placing Settlement Plates for Settlement Markers & Instrumentation on +2.5mPD (~42nrs)	121	151	50.41%	50.41%	60	31-Mar-21 A	28-Aug-21	23-Mar-27	21-May-27	2092				B-Aug-21, Placing S
EP_SP_66_12-WP6A-M43.08.1.2.1.1.1 Instruments above +2.5mPD	195	335	15.38%		165	11-Jan-21 A	11-Dec-21	05-Sep-21	16-Feb-22	67				
EP_SP_66_12-WP6A-M43.08.1.2.1.1.1.1 Adjacent Elevated Driv e Way	96	174	95.83%		4	11-Jan-21 A	03-Jul-21	12-Nov-21	15-Nov-21	135				
08-2000 (M42) Drilling and installation of Instrumentation (12nrs.)	96	174	95.83%	95.83%	4	11-Jan-21 A	03-Jul-21	12-Nov-21	15-Nov-21	135 Extracted Activity			and installation of Instrumenta	
EP_SP_66_12-WP6A-M43.08.1.2.1.1.1.5 ACC Equipment	72	130	94.44%		4	24-Feb-21 A	03-Jul-21	05-Sep-21	08-Sep-21	67				
08-2040 (M42) Drilling and installation of Instrumentation (9nrs.)	72	130	94.44%	94.44%	4	24-Feb-21 A	03-Jul-21	05-Sep-21	08-Sep-21	67 Extracted Activity			and installation of Instrumenta	, ,
EP_SP_66_12-WP6A-M43.08.1.2.1.1.1.6 CCCW Building	120	130	96.67%		4	24-Feb-21 A	03-Jul-21	05-Sep-21	08-Sep-21	67				
08-2050 (M42) Drilling and installation of Instrumentation (15nrs.)	120	130	96.67%	96.67%	4	24-Feb-21 A	03-Jul-21	05-Sep-21	08-Sep-21	67 Extracted Activity		03-Jul-21, Drilling a	and installation of Instrumenta	tion (15nrs.), Drillin
EP_SP_66_12-WP6A-M43.08.1.2.1.1.1.7 IWMF Substation (East)	88	88	0%		88	15-Sep-21	11-Dec-21	21-Nov-21	16-Feb-22	67				
08-2060 (M42) Drilling and installation of Instrumentation (11nrs.)	88	88	0%	0%	88	15-Sep-21	11-Dec-21	21-Nov-21	16-Feb-22	67 Extracted Activity		-	15	5-Sep-21
EP_SP_66_12-WP6A-M43.08.1.2.1.2 PVD Remedial Works	222	400	0.9%		220	01-Jan-21 A	04-Feb-22	02-Nov-21	09-Jun-22	125				
08-1390 (M34)15 Install Sand Drains at Zone D (approx. 62 nr @ 4nr/day/2 set of equipment)	16	16	0%	0%	16	30-Jun-21	15-Jul-21	26-Nov-21	11-Dec-21	149	30-Jun-21	15-Jul-21	, Install Sand Drains at Zone	D (approx. 62 nr @
08-1390 (M34)20 Gl for ground condition varification at other Zone for PVD (10 nr approx @0.5 nr/day) Inc Report	28	28	0%	0%	28	30-Jun-21	27-Jul-21	14-Nov-21	11-Dec-21	137	30-Jun-21		27-Jul-21, GI for ground cond	dition varification at
08-1390 (M34)25 Install Sand Drains at other Zones (approx. 549 nr @ 8nr/day/4 set of equipment)	90	190	88.89%	88.89%	10	01-Jan-21 A	09-Jul-21	02-Nov-21	11-Nov-21	125		09-Jul-21, Inst	all Sand Drains at other Zone	s (approx. 549 nr @
08-1390 (M34)30 Lay Surcharge at remetial works area	30	30	0%	0%	30	10-Jul-21	08-Aug-21	12-Nov-21	11-Dec-21	125	10	-Jul-21	08-Aug-21, Lay Su	rcharge at remetial
08-1390 (M34)40 Surcharge Period at remedial area	180	180	0%	0%	180	09-Aug-21	04-Feb-22	12-Dec-21	09-Jun-22	125		09-	Aug-21	
EP_SP_66_12-WP6A-M43.08.1.2.2 Breakwater	379	526	60.4%		150	19-Jun-20 A	26-Nov-21	23-Feb-22	06-Sep-22	284				
08-1280 Rubble Mound Laying (100,000m3 approx, @550m3/d)	188	342	76.06%	76.06%	45	06-Sep-20 A	13-Aug-21	26-Mar-22	09-May-22	269			13-Aug-21, Ru	ibble Mound Laying
08-1285(1) Prefabrication for Caission	180	452	57.78%	57.78%	76	19-Jun-20 A	13-Sep-21	23-Feb-22	09-May-22	238				13-Sep
08-1290 Caisson Laying (Total 29nrs, @2 nrs/week)	150	294	29.33%	29.33%	106	24-Dec-20 A	13-Oct-21	23-Feb-22	08-Jun-22	238				
08-1295(3) Caisson Infill, Solid ballast, toe protection, precast concrete blocksetc Laying	200	337	25%	25%	150	25-Dec-20 A	26-Nov-21	10-Apr-22	06-Sep-22	284				
EP_SP_66_12-WP6A-M43.08.1.2.3 Seawall and Berth at Marine Access	30	109	80%		6	19-Mar-21 A	05-Jul-21	15-Oct-21	20-Oct-21	107				
08-1320(5A) Caisson Infill, Solid ballast, toe protection, precast concrete blocksetc Laying	30	109	80%	80%	6	19-Mar-21 A	05-Jul-21	15-Oct-21	20-Oct-21	107		05-Jul-21, Caisso	on Infill, Solid ballast, toe prote	ection, precast conc

**3-Month Rolling Programme (June 2021)** 

Page 15 of 15



Contract No. EP/SP/66/12	
Integrated Waste Management Facilities, Phase	1

Keppel Seghers – Zhen Hua Joint Venture

# Appendix B Summary of Implementation Status of Environmental Mitigation

#### Appendix B

Table B.1 Implementation Schedule for Air Quality Measures for the IWMF at the artificial island near SKC

Table B.1	Implementation Schedule for Air Quality M	easures for the i	wivir at the artificial	isiand nea	ir SKC	,			
	English and a Brade diag Manager /			Impler	menta	tion St	ages*	Relevant	Implementati
EIA Ref	Environmental Protection Measures / Mitigation Measures	Location / Timing	Implementation Agent	Des	С	0	Dec	Legislation and Guidelines	on Status and Remarks
S3b.8.1	<ul> <li>Air Pollution Control (Construction Dust) Regulation &amp; Good Site Practices</li> <li>Use of regular watering, with complete coverage, to reduce dust emissions from exposed site surfaces and unpaved roads, particularly during dry weather.</li> <li>Use of frequent watering for particularly dusty construction areas and areas close to ASRs.</li> <li>Side enclosure and covering of any aggregate or dusty material storage piles to reduce emissions. Where this is not practicable owing to frequent usage, watering shall be applied to aggregate fines.</li> <li>Open stockpiles shall be avoided or covered. Where possible, prevent placing dusty material storage piles near ASRs.</li> <li>Tarpaulin covering of all dusty vehicle loads transported to, from and between site locations.</li> <li>Establishment and use of vehicle wheel and body washing facilities at the exit points of the site.</li> <li>Provision of wind shield and dust extraction units or similar dust mitigation measures at the loading</li> </ul>	Work site / During the construction period	Contractor					Air Pollution Control (Construction Dust) Regulation	Deficiency of Mitigation Measures but rectified by the Contractor. N/A for dust control measures for transportation outside site boundary.

				lmp	lementa	ation St	tages*	Relevant	Implementati
EIA Ref	Environmental Protection Measures / Mitigation Measures	Location / Timing	Implementation Agent	Des	С	0	Dec	Legislation and Guidelines	on Status and Remarks
	points, and use of water sprinklers at the loading area where dust generation is likely during the loading process of loose material, particularly in dry seasons/ periods.  Imposition of speed controls for vehicles on unpaved site roads. Ten kilometers per hour is the recommended limit.  Where possible, routing of vehicles and positioning of construction plant should be at the maximum possible distance from ASRs  Instigation of an environmental monitoring and auditing program to monitor the construction process in order to enforce controls and modify method of work if dusty conditions arise.								
S3b.6.3	Odour Removal by Deodorizers     Deodorizers with 95% odour removal efficiency would be installed for the air ventilated from the mechanical treatment plant before discharge to the atmosphere	Waste reception halls, the waste storage area, the mechanical treatment plant / During design & operation phase		<b>V</b>		✓		EIAO-TM	N/A
S3b.8.2	Air Pollution Control and Stack Monitoring	IWMF stack emissions / During	IWMF Operator	<b>√</b>		<b>√</b>		EIAO-TM, Supporting Document for	N/A

				lmp	lementa	ation S	tages*	Relevant	Implementati
EIA Ref	Environmental Protection Measures / Mitigation Measures	Location / Timing	Implementation Agent	Des	С	0	Dec	Legislation and Guidelines	on Status and Remarks
	<ul> <li>Air pollution control and stack monitoring system will be installed for the IWMF to ensure that the emissions from the IWMF stack will meet the proposed target emission limits.</li> <li>Voluntary Enhancement Measures in Flue Gas Cleaning and Emission Monitoring: <ol> <li>Two-stage bag filter system with reagent recirculation;</li> <li>In addition to SCR, provide SNCR for removal of NOx; tighten emission limit for half-hourly and daily NOx to 160 mg/m³ and 80 mg/m³ respectively;</li> <li>Well-mixed feed waste: to minimize the fluctuation of pollutant loading on the flue gas treatment system;</li> <li>Two more AQMSs would be set up at South Lantau and Shek Kwu Chau respectively;</li> <li>Limit levels will be set under the IWMF DBO contract to require that waste feed shall cease if any of the air pollutant has exceeded 95% of the emission concentration limit as stipulated in the Special Process license; and</li> <li>Each incineration chamber shall be fitted with auxiliary burners to ensure complete burn out of the combustion gases.</li> </ol> </li></ul>	design & operation phase						Application for Variation of Environmental Permit (EP-429/2012)	

				Imp	lementa	ation St	ages*	Relevant	Implementati
EIA Ref	Environmental Protection Measures / Mitigation Measures	Location / Timing	Implementation Agent	Des	С	0	Dec	Legislation and Guidelines	on Status and Remarks
	Treated Fly Ash and Air Pollution Control Residues:  During testing and commissioning, the Contractor shall sample and test every container of treated fly ash and air pollution control residues for conformance to the Incineration Residue Pollution Control Limits and leachability criteria shown in Table 2 of the Environmental Permit. If a test result confirms that any one of the samples does not conform to the limits and the criteria, the Contractor shall be required to sample and test every container of treated fly ash and air pollution control residues for conformance to the Incineration Residue Pollution Control Limits and leachability criteria for the next six months.  During the first six months of operation, if the requirements in (a) could be fully conformed with, the Contractor shall sample and test every shipload of treated fly ash and air pollution control residues for conformance to the Incineration Residue Pollution Control Limits and leachability criteria shown in Table 2 of the Environmental Permit. The Contractor shall take two samples from each shipload for testing and the Contractor shall not dispose of any of that shipload of treated fly ash and air	IWMF stack emissions / During design & operation phase	IWMF Operator					Supporting Document for Application for Variation of Environmental Permit (EP- 429/2012)	N/A

				Implementation Stages*			tages*	Relevant	Implementati
EIA Ref	Environmental Protection Measures / Mitigation Measures	Location / Timing	Implementation Agent	Des	С	0	Dec	Legislation and Guidelines	on Status and Remarks
	pollution control residues until the test								
	results confirm that the two samples								
	conform to the limits and the criteria. If								
	a test result confirms that any one of								
	the two samples does not conform to								
	the limits and the criteria, the								
	Contractor shall be required to sample								
	and test every shipload of treated fly								
	ash and air pollution control residues								
	for conformance to the Incineration								
	Residue Pollution Control Limits and								
	leachability criteria for the next six								
	months. The Contractor shall make								
	due allowance in the Design and the								
	Operation for the time to sample and								
	test treated fly ash and air pollution								
	control residues before disposal.								
	<ul> <li>Provided that there is no non-</li> </ul>								
	conformance to the Incineration								
	Residue Pollution Control Limits and								
	leachability criteria shown in Table 2 of								
	the Environmental Permit throughout a								
	continuous sixmonth period in the								
	Operation Period, the testing frequency								
	shall be reduced to monthly								
	interval.Two samples from one								
	shipload of treated fly ash and air								
	pollution control residues shall be								
	collected and tested for conformance								
	to the Incineration Residue Pollution								
	Control Limits and leachability criteria.								
	The Contractor shall not dispose of any								
	of the treated fly ash and air pollution								

				Imp	lement	ation S	tages*	Relevant Legislation and Guidelines  Supporting Document for Application for Variation of Environmental Permit (EP- 429/2012)	Implementati
EIA Ref	Environmental Protection Measures / Mitigation Measures	Location / Timing	Implementation Agent	Des	С	0	Dec	and	Implementati on Status and Remarks
	control residues in the shipload which the samples are taken until the test results confirm that the samples conform to the limits and the criteria. If the test result confirm that any one of the samples does not conform to the limits and the criteria, the Contractor shall be required to sample and test every shipload of treated fly ash and air pollution control residues for conformance to the Incineration Residue Pollution Control Limits and leachability criteria shown in Table 2 of the Environmental Permit for the next six months.								
-	During testing and commissioning, the Contractor shall sample and test every container of bottom ash for conformance to the leachability criteria shown in Table 2 of the Environmental Permit. If a test result confirms that any one of the samples does not conform to the criteria, the Contractor shall be required to sample and test every container of bottom ash for conformance to the leachability criteria for the next six months.      During the first six months of operation, if the requirements in (d) could be fully conformed with, the Contractor shall sample and test one shipload of bottom ash each month for	IWMF stack emissions / During design & operation phase	IWMF Operator	<b>✓</b>		<b>✓</b>		Document for Application for Variation of Environmental Permit (EP-	N/A

				Imp	lement	ation S	tages*	Relevant	Implementati
EIA Ref	Environmental Protection Measures / Mitigation Measures	Location / Timing	Implementation Agent	Des	С	0	Dec	Legislation and Guidelines	on Status and Remarks
	conformance to the leachability								
	criteria shown in Table 2 of the								
	Environmental Permit. The Contractor								
	shall take two samples from the								
	shipload for testing and the Contractor								
	shall not dispose of any of that								
	shipload of bottom ash until the test								
	results confirm that the two samples								
	conform to the criteria. If a test result								
	confirms that any one of the two								
	samples does not conform to the								
	criteria, the Contractor shall be								
	required to sample and test each								
	shipload of bottom ash for								
	conformance to the leachability								
	criteria for the next six months. The								
	Contractor shall make due allowance								
	in the Design and the Operation for the								
	time to sample and test bottom ash								
	before disposal.								
	<ul> <li>Provided that there is no non-</li> </ul>								
	conformance to the leachability								
	criteria shown in Table 2 of the								
	Environmental Permit throughout a								
	continuous six month period in the								
	Operation Period, the Contractor shall								
	be allowed to take two samples from								
	any one shipload of bottom ash once								
	every six months for conformance to								
	the leachability criteria. The								
	Contractor shall not dispose of any of								
	the bottom ash in the shipload which								
	the samples are taken until the test								

	English Manager			lmp	lementa	ation St	tages*	Relevant	Implementati
EIA Ref	Environmental Protection Measures / Mitigation Measures	Location / Timing	Implementation Agent	Des	С	0	Dec	Legislation and Guidelines	on Status and Remarks
	results confirm that the samples								
	conform to the criteria. If the test result								
	confirm that any one of the samples								
	does not conform to the criteria, the								
	Contractor shall be required to sample								
	and test one shipload of bottom ash								
	each month for conformance to the								
	leachability criteria shown in Table 2								
	of the Environmental Permit for the								
	next six months as stipulated above.								

^{*} Des - Design, C - Construction, O - Operation, and Dec - Decommissioning

Table B.2 Implementation Schedule for Noise Impact Measures for the IWMF at the artificial island near SKC

				Imple	ment	ation	Stages*		Implementatio
EIA Ref	Environmental Protection Measures / Mitigation Measures	Location / Timing	Implementation Agent	Des	С	0	Dec	Legislation and Guidelines	n Status and Remarks
S4b.8	Good site practices to limit noise emissions a source and use of quiet plant and working methods, whenever practicable.	Construction	EPD and its contractors		<b>√</b>			EIAO-TM	Implemented
S4b.6 & S4b.8	All the ventilation fans installed in the below will be provided with silencers or acoustics treatment.  (i) Stack of the incinerator  (ii) Ventilation systems within the IWMF Enclosure and discharge silencer or other acoustic treatment equipment should be installed in the air-cooled chillers  Other than provision of silencer or other acoustic treatment equipment for the stack of the incinerator and ventilation system, the detailed design should incorporate the following good practice in order to minimize the nuisance on the neighboring NSRs.  (i) The exhaust of the ventilation system and any opening of the building should be located facing away from any NSRs; and  (ii) Louver or other acoustic treatment equipment could also be applied to the exhaust of the ventilation system.	Within IWMF area / Construction Period	EPD and its contractors			<b>\</b>		EIAO-TM	N/A

Integrated Waste Management Facilities, Phase 1

- Voluntary Enhancement Measure	IWMF site	Design team,	✓	✓	Supporting	Implemented
Provision of air-conditioner and double glazed windows to nearby NSR at Shek Kwu Chau (i.e. SARDA) as precautionary measures.		contractor, IWMF operator			Document for Application for Variation of Environmental Permit (EP- 429/2012)	

^{*} Des - Design, C - Construction, O - Operation, and Dec - Decommissioning

Integrated Waste Management Facilities, Phase 1

Table B.3 Implementation Schedule for Water Quality Measures for the Artificial Island near SKC

				Imple	Implementation Sta				Implementation				
EIA Ref	Environmental Protection Measures / Mitigation Measures	Location / Timing	Implementation Agent	Des	С	0	Dec	Legislation and Guidelines	Status and Remarks				
S5b.8.1.1	Drainage and Construction Site Runoff The site practices outlined in ProPECC PN 1/94 "Construction Site Drainage" should be followed as far as practicable in order to minimise surface runoff and the chance of erosion. These practices include the following items:	Work site / During the construction period	Contractor		<b>*</b>			EIAO-TM; ProPECC PN 1/94; WPCO	Covering exposed slope/soil surfaces with tarpaulin and Compacting earthwork final surfaces were implemented. N/A for others.				
	<ul> <li>At the start of site establishment, perimeter cut-off drains to direct off-site water around the site should be constructed with internal drainage works and erosion and sedimentation control facilities implemented</li> </ul>												
	Channels (both temporary and permanent drainage pipes and culverts), earth bunds or sand bag barriers should be provided on site to direct storm water to silt removal facilities. The design of the temporary on-site drainage system will be undertaken by the contractor prior to the commencement of construction.	s), ld er of m											
	<ul> <li>Boundaries of earthworks should be surrounded by dykes or embankments for flood protection, as necessary.</li> <li>Sand/silt removal facilities such as sand/silt traps and sediment basins should be provided to remove sand/silt particles from runoff to meet the requirements of the TM-DSS. The design of efficient silt removal facilities</li> </ul>												

				Imple	menta	tion S	tages*	Relevant	Implementation
EIA Ref	Environmental Protection Measures / Mitigation Measures	Location / Timing	Implementation Agent	Des	С	0	Dec	Legislation and Guidelines	Status and Remarks
	should be based on the guidelines in Appendix A1 of ProPECC PN 1/94, which states that the retention time for silt/sand traps should be 5 minutes under maximum flow conditions. The detailed design of the sand/silt traps shall be undertaken by the contractor prior to the commencement of construction.								
	Water pumped out from foundation piles must be discharged into silt removal facilities.								
	Measures should be taken to minimize the ingress of site runoff and drainage into excavations. Drainage water pumped out from excavations should be discharged into storm drains via silt removal facilities.								
	<ul> <li>During rainstorms, exposed slope/soil surfaces should be covered by a tarpaulin or other means, as far as practicable. Other measures that need to be implemented before, during and after rainstorms are summarized in ProPECC PN 1/94.</li> </ul>								
	Exposed soil areas should be minimized to reduce potential for increased siltation and contamination of runoff.								
	Earthwork final surfaces should be well compacted and subsequent permanent work or surface protection should be immediately performed.								

				Impler	menta	tion S	tages*	Legislation and Guidelines  EIAO-TM; ProPECC PN 1/94; WPCO	Implementation
EIA Ref	Environmental Protection Measures / Mitigation Measures	Location / Timing	Implementation Agent	Des	С	0	Dec	and	Status and Remarks
	<ul> <li>Open stockpiles of construction materials or construction wastes on-site should be covered with tarpaulin or similar fabric during rainstorms.</li> </ul>								
S5b.8.1.2	General Construction Activities  Construction solid waste should be collected, handled and disposed of properly to avoid entering to the nearby watercourses and public drainage system. Rubbish and litter from construction sites should also be collected to prevent spreading of rubbish and litter from the site area.  It is recommended to clean the construction sites on a regular basis.	Work site / During the construction period	Contractor		<b>✓</b>			ProPECC PN 1/94;	Deficiency of Mitigation Measures but rectified by the Contractor.

				Imple	menta	tion S	tages*	Relevant	Implementation
EIA Ref	Environmental Protection Measures / Mitigation Measures	Location / Timing	Implementation Agent	Des	С	0	Dec	Legislation and Guidelines	Status and Remarks
S5b.8.1.3	There is a need to apply to EPD for a discharge license for discharge of effluent from the construction site under the WPCO. The discharge quality must meet the requirements specified in the discharge license. All the run-off and wastewater generated from the works areas should be treated so that it satisfies all the standards listed in the TM-DSS. The beneficial uses of the treated effluent for other on-site activities such as dust suppression and general cleaning etc., can minimize water consumption and reduce the effluent discharge volume. If monitoring of the treated effluent quality from the works areas is required during the construction phase of the Project, the monitoring should be carried out in accordance with the relevant WPCO license which is under the ambit of regional office of EPD.	Work site / During the construction period	Contractor					EIAO-TM; ProPECC PN 1/94; WPCO	Discharge License was issued on 22/08/2019.
S5b.8.1.4	Accidental Spillage  Contractor must register as a chemical waste producer if chemical wastes would be produced from construction activities. The Waste Disposal Ordinance (Cap 354) and its subsidiary regulations in particular the Waste Disposal (Chemical Waste) (General) Regulation should be observed and complied with for control of chemical wastes.	Work site / During the construction period	Contractor		<b>✓</b>			EIAO-TM; ProPECC PN 1/94; WPCO; WDO	Deficiency of Mitigation Measures but rectified by the Contractor.
S5b.8.1.5	Maintenance of vehicles and equipment involving activities with potential for leakage and spillage should only be undertaken within the areas which	Work site / During the construction period	Contractor		✓			EIAO-TM; ProPECC PN 1/94; WPCO; WDO	Implemented.

					menta	tion S	tages*	Relevant	Implementation
EIA Ref	Environmental Protection Measures / Mitigation Measures	Location / Timing	Implementation Agent	Des	С	0	Dec	Legislation and Guidelines	Status and Remarks
	appropriately equipped to control these discharges.								
S5b.8.1.6	Oils and fuels should only be used and stored in designated areas which have pollution prevention facilities. All fuel tanks and storage areas should be sited on sealed areas in order to prevent spillage of fuels and solvents to the nearby watercourses. All waste oils and fuels should be collected in designated tanks prior to disposal.	Work site / During the construction period	Contractor		✓			EIAO-TM; ProPECC PN 1/94; WPCO; WDO	Deficiency of Mitigation Measures but rectified by the Contractor.
S5b.8.1.7	Disposal of chemical wastes should be carried out in compliance with the Waste Disposal Ordinance. The Code of Practice on the Packaging, Labelling and Storage of Chemical Wastes published under the Waste Disposal Ordinance details the requirements to deal with chemical wastes. General requirements are given as follows:	Work site / During the construction period	Contractor		<b>✓</b>			EIAO-TM; ProPECC PN 1/94; WPCO; WDO	Deficiency of Mitigation Measures but rectified by the Contractor.
	<ul> <li>Suitable containers should be used to hold the chemical wastes to avoid leakage or spillage during storage, handling and transport.</li> <li>Chemical waste containers should be suitably labelled, to notify and warn the personnel who are handling the wastes, to avoid accidents.</li> <li>Storage area should be selected at a safe location on site and adequate space should be allocated to the storage area.</li> </ul>								
S5b.8.1.8	Sewage Effluent	Work site / During the	Contractor		✓			EIAO-TM; ProPECC PN 1/94;	N/A
	Temporary sanitary facilities, such as portable chemical toilets, should be employed on-site where necessary to	construction period						WPCO	

			Imple	menta	tion S	tages*	Relevant	Implementation	
EIA Ref	Environmental Protection Measures / Mitigation Measures	Location / Timing	Implementation Agent	Des	С	0	Dec	Legislation and Guidelines	Status and Remarks
	handle sewage from the workforce. A licensed contractor would be responsible. for appropriate disposal and maintenance of these facilities.								
S5b.8.1.9	Reclamation and Construction of Breakwaters  The proposed dredging and reclamation should be commenced in phases. The breakwaters and seawalls should be constructed and the reclamation should be started within the enclosed breakwaters after the completion of the breakwater. Silt curtain should be applied around caissons / blockwork during the filling of the cell to prevent the loss of fine in the filling material.  The maximum production rate for dredging for the anti-scouring protection layer shall not exceed the permitted maximum daily dredging rate and carried out within its respective distance from the nearest non-translocatable coral community by the dredging contractor as specified in S.2.18 of the Further Environmental Permit (no.:FEP-01/429/2012/A). It is recommended to employ closed grab with small capacity of 2 m³ to control the dredging rate.  Any gap that may need to be provided for marine access will be located at the middle of the North Western seawall, away from the identified coral communities and will be shielded by silt curtains systems to control sediment plume dispersion.  The silt curtain system at marine access		Contractor		✓			EIAO-TM; WPCO, Supporting Document for Application of Environmental Permit (EP- 429/2012) Further Environmental Permit No. FEP- 01/429/2012/A	Implemented.
	opening should be closed as soon as the								

				Imple	menta	tion S	tages*	Relevant	Implementation Status and Remarks
EIA Ref	Environmental Protection Measures / Mitigation Measures	Location / Timing	Implementation Agent	Des	С	0	Dec	Legislation and Guidelines	
	barges passes through the marine access opening in order to minimize the period of curtain opening. Filling should only be carried out behind the silt curtain when the silt curtain is completely closed.								
	To enhance the effectiveness of the silt curtain at the marine access, the northern breakwater would be built before the commencement of the reclamation to reduce the current velocity towards the marine access opening.								
	The silt curtain system at marine access opening should be regularly checked and maintained to ensure proper functioning.								
	Where public fill is proposed for filling below +2.5mPD, the fine content in the public fill will be controlled to 25% which is in line with the CEDD's General Specification;								
	• The filling for reclamation should be carried out behind the seawall. The filling material should only consist of public fill, rock and sand. The filling composition and filling rates at each filling area should follow those delineated in Table 1 of the FEP-01/429/2012/. The filling above high watermark is not restricted;								
	No dredging should be carried out within 16m to the nearest non-translocatable coral community;								
	Daily site audit including full-time on-site monitoring by the ET is recommended during the dredging for anti-scouring protection layer								

				Imple	menta	tion S	tages*	Relevant	Implementation
EIA Ref	Environmental Protection Measures / Mitigation Measures	Location / Timing	Implementation Agent	Des	С	0	Dec	Legislation and Guidelines	Status and Remarks
	for checking the compliance with the permitted no. of grab;								
	<ul> <li>Closed grab dredger should be used to minimize the loss of sediment during the raising of the loaded grabs through the water column;</li> </ul>								
	Frame-type silt curtains should be deployed around the dredging operations;								
	<ul> <li>Floating-type silt curtains should be used to surround the circular cell during the sheetpiling work;</li> </ul>								
	<ul> <li>The descent speed of grabs should be controlled to minimize the seabed impact speed;</li> </ul>								
	<ul> <li>Barges should be loaded carefully to avoid splashing of material;</li> </ul>								
	<ul> <li>All barges used for the transport of dredged materials should be fitted with tight bottom seals in order to prevent leakage of material during loading and transport;</li> </ul>								
	<ul> <li>No concurrence works between laying of submarine cables and dredging/reclamation works within the same location is allowed. For works close to each other, the construction program should be arranged so that the dredging/reclamation works within area bounded by the breakwaters and the laying of</li> </ul>								
	cables would not operate within a distance of 80m from each other to avoid any accumulative impact on the environment (in case if such tight schedule is necessary).								

			Implei	nenta	tion S		Relevant	Implementation	
EIA Ref	Environmental Protection Measures / Mitigation Measures	Location / Timing	Implementation Agent	Des	С	0	Dec	_egislation and Guidelines	Status and Remarks
	<ul> <li>All barges should be filled to a level which ensures that material does not spill over during loading and transport to the disposal site and that adequate freeboard is maintained to ensure that the decks are not washed by wave action.</li> </ul>								
	No DCM works should be carried out within 100m to the nearest non-translocatable coral colony / colonies.								
	Silt curtains should be employed to enclose DCM field trial and any full scale DCM work to minimize the potential impacts on water aspect.								
	<ul> <li>A sand blanket is to be placed on top of the marine deposit using tremie pipes prior to the DCM ground treatment to avoid seabed sediment disturbance.</li> </ul>								
S5b.8.2.3	Operational Phase Discharges  A pipeline drainage system will serve the development area collecting surface runoff from paved areas, roof, etc. Sustainable drainage principle would be adopted in the drainage system design to minimize peak surface runoff, maximize permeable surface and maximize beneficial use of rainwater.	Within IWMF site / During the operational phase	IWMF Operator	<b>✓</b>		<b>√</b>	WPC		N/A
S5b.8.2.4	Oil interceptors should be provided in the drainage system of any potentially contaminated areas (such as truck parking area and maintenance workshop) and regularly cleaned to prevent the release of oil products into the storm water drainage system in case of accidental spillages.	Within IWMF site / During the operational phase	IWMF Operator	<b>✓</b>		<b>✓</b>	WPC	CO; WDO	N/A

				Imple	menta	tion S	tages*		Implementation Status and Remarks
EIA Ref	Environmental Protection Measures / Mitigation Measures	Location / Timing	Implementation Agent	Des	С	0	Dec	Legislation and Guidelines	
	Accidental spillage should be cleaned up as soon as practicable and all waste oils and fuels should be collected and handled in compliance with the Waste Disposal Ordinance.								
S5b.8.2.5	Refuse Entrapment  Collection and removal of floating refuse should be performed at regular intervals for keeping the water within the Project site boundary and the neighboring water free from rubbish.	Within the Project site / During the operational phase	IWMF Operator			<b>✓</b>		WPCO	N/A
S5b.8.2.6	Transportation of bottom ash, fly ash and APC residues to WENT Landfill for disposal  Covered container should be used in the shipping of the incineration waste to limit the contact between the incineration waste and the marine water. A comprehensive emergency response plan for any accidental spillage should be submitted by the operation contractor to the EPD for agreement before the operation of the facilities. Salvage and cleanup action to recover the spilled incineration waste containers following the spillage should be carried out according to the emergency response plan to mitigate the environmental impact in case of spillage.	Transportat ion of Incineration Ash / During the operational phase	IWMF Operator			•			N/A

^{*} Des - Design, C - Construction, O - Operation, and Dec - Decommissioning

Integrated Waste Management Facilities, Phase 1

Table B.4 Implementation Schedule for Waste Management Measures for the IWMF at the artificial island near SKC

				Imple	menta	tion S	tages*		Implementation Status and Remarks
EIA Ref	Environmental Protection Measures / Mitigation Measures	Location / Timing	Implementation Agent	Des	С	0	Dec	Legislation and Guidelines	
6b.5.1.2	Adverse environmental impacts in relation to waste management are not expected, provided that good site practices are strictly followed. Recommendations for good site practices during the construction activities would include:  Obtain relevant waste disposal permits from appropriate authorities, in accordance with the Waste Disposal Ordinance (Cap. 354) and subsidiary Regulations and the Land (Miscellaneous Provisions) Ordinance (Cap. 28); Provide staff training for proper waste management and chemical handling procedures; Provide sufficient waste disposal points and regular waste collection; Provide appropriate measures to minimize windblown litter and dust during transportation of waste by either covering trucks or by transporting wastes in enclosed containers; and Carry out regular cleaning and maintenance programme for drainage systems, sumps and oil interceptors; Separate chemical wastes for special handling and disposed of to licensed facility for treatment; and Employ licensed waste collector to collect waste.	Work Site/ During Construction Period	Contractor		✓			WDO; LDO; ETWB TCW No. 19/2005; EIAO-TM	Implemented

				Imple	ementa	tion S	tages*	Relevant	Implementation
EIA Ref	Environmental Protection Measures / Mitigation Measures	Location / Timing	Implementation Agent	Des	С	0	Dec	Legislation and Guidelines	Status and Remarks
6b.5.1.3	Waste Reduction Measures  Good management and control can prevent the generation of a significant amount of waste. Waste reduction is best achieved at the planning and design stage, as well as by ensuring the implementation of good site practices.  Recommendations to achieve waste reduction include:  Design foundation works that could minimize the amount of excavated material to be generated.  Provide training to workers on the importance of site cleanliness and appropriate waste management procedures, including waste reduction, reuse and recycling;  Sort out demolition debris and excavated materials from demolition works to recover reusable/recyclable portions (i.e. soil, broken concrete, metal etc.);  Segregate and store different types of waste in different containers, skips or stockpiles to enhance reuse or recycling of materials and their proper disposal;  Encourage the collection of aluminum cans by providing separate labelled bins to enable this waste to be segregated from other general refuse generated by the work force;  Proper storage and site practices to minimize the potential for damage or contamination of construction materials; and	Work Site/ During Design & Construction Period	Contractor		✓				Deficiency of Mitigation Measures but rectified by the Contractor. N/A for foundation and demolition items

					Imple	menta	tion S	tages*	Relevant	Implementation
EIA Ref	Environmental Protection Measures / Mitigation Measures	Location / Timing	Implementa Agent	Implementation Agent			0	Dec	Legislation and Guidelines	Status and Remarks
	<ul> <li>Plan and stock construction materials carefully to minimize amount of waste to be generated and to avoid unnecessary generation of waste.</li> </ul>									
6b.5.1.7	Dredged Sediment – Application of Dumping Permit  The project proponent should agree in advance with MFC of CEDD on the site allocation. The project proponent or contractor for the dredging works shall then apply for the site allocations of marine sediment disposal based on the prior agreement with MFC/CEDD. The project proponent or contractor should also be responsible for the application of all necessary permits from relevant authorities, including the dumping permit as required under DASO from EPD, for the disposal of dredged sediment prior to the commencement of the dredging works.	Seawall and Reclamation site / Construction Period	EPD and contractor	its	<b>✓</b>	<b>✓</b>		-	DASO ETWB ICW 34/2002	Implemented
6b.5.1.8	Dredged Sediment – Sediment Quality Report  The project proponent or contractor will need to satisfy the appropriate authorities that the quality of the marine sediment to be dredged has been identified according to the requirements of ETWB TCW 34/2002. This should be completed well before the dredging works and would include at least the submission of a formal Sediment Quality Report under Tier I of ETWB TCW No. 34/2002 to DEP for approval. Subject to advice from DEP, it is possible that further marine SI in accordance with ETWB TCW 34/2002 might be necessary for the	Seawall and Reclamation site / Construction Period	EPD and contractor	its	<b>V</b>			-	DASO ETWB ICW 34/2002	Implemented

				Imple	menta	tion S	tages*	Relevant	Implementation Status and Remarks
EIA Ref	Environmental Protection Measures / Mitigation Measures	Location / Timing	Implementation Agent	Des	С	0	Dec	Legislation and Guidelines	
	application of dumping permit under DASO. In such case, a sediment sampling and testing proposal shall be submitted to and approved by DEP before the additional marine SI works.								
6b.5.1.9	Dredged Sediment – Sediment Transportation  The barge transporting the sediments to the designated disposal sites should be equipped with tight fitting seals to prevent leakage and should not be filled to a level that would cause overflow of materials or laden water during loading or transportation. In addition, monitoring of the barge loading shall be conducted to ensure that loss of material does not take place during transportation. Transport barges or vessels shall be equipped with automatic selfmonitoring devices as specified by the DEP.	Seawall and Reclamation site / Construction Period	EPD and its contractor		<b>✓</b>			DASO ETWB TCW 34/2002	Implemented
6b.5.1.10	Construction and Demolition Materials  In order to minimize the impact resulting from collection and transportation of C&D materials for off-site disposal, the excavated material arising from site formation and foundation works should be reused onsite as backfilling material and for landscaping works as far as practicable. Other mitigation requirements are listed below:  • A Waste Management Plan (WMP), which becomes part of the Environmental Management Plan (EMP), should be prepared in accordance with ETWB TCW No.19/2005;	Work Site/ During Design & Construction Period	Contractor	<b>✓</b>	<b>✓</b>			ETWB TCW No. 19/2005	Implemented

				Imple	menta	tion S	tages*	Relevant	Implementation Status and Remarks
EIA Ref	Environmental Protection Measures / Mitigation Measures	Location / Timing	Implementation Agent	Des	С	0	Dec	Legislation and Guidelines	
	<ul> <li>A recording system for the amount of wastes generated, recycled and disposed (including the disposal sites) should be adopted for easy tracking; and</li> </ul>								
	<ul> <li>In order to monitor the disposal of C&amp;D materials at public filling facilities and landfills and to control fly-tipping, a trip- ticket system should be adopted (refer to ETWB TCW No. 31/2004).</li> </ul>								
6b.5.1.11 -6b.5.1.12	The Contactor should prepare and implement an EMP in accordance with ETWB TCW No.19/2005, which describes the arrangements for avoidance, reuse, recovery, recycling, storage, collection, treatment and disposal of different categories of waste to be generated from construction activities. Such a management plan should incorporate site specific factors, such as the designation of areas for segregation and temporary storage of reusable and recyclable materials. The EMP should be submitted to the Engineer for approval. The Contractor should implement waste management practices in the EMP throughout the construction stage of the Project. The EMP should be reviewed regularly and updated by the Contractor, preferably on a monthly basis.  All surplus C&D materials arising from or in connection with construction works should become the property of the Contractor when it is removed unless otherwise stated. The Contractor would be responsible for devising a	Work Site/ During Design & Construction Period	Contractor		✓			ETWB TCW No. 19/2005	Implemented

				Imple	menta	ation S	tages*	Relevant	Implementation
EIA Ref	Environmental Protection Measures / Mitigation Measures	Location / Timing	Implementation Agent	Des	С	0	Dec	Legislation and Guidelines	Status and Remarks
	system to work for on-site sorting of C&D materials and promptly removing all sorted and process materials arising from the construction activities to minimize temporary stockpiling on-site. The system should be included in the EMP identifying the source of generation, estimated quantity, arrangement for on-site sorting, collection, temporary storage areas and frequency of collection by recycling Contractors or frequency of removal off-site.								
6b.5.1.13	Chemical Wastes  Should chemical wastes be produced at the construction site, the Contractor would be required to register with EPD as a Chemical Waste Producer and to follow the guidelines stated in the Code of Practice on the Packaging, Labelling and Storage of Chemical Wastes. Good quality containers compatible with the chemical wastes should be used, and incompatible chemicals should be stored separately.  Appropriate labels should be securely attached on each chemical waste container indicating the corresponding chemical characteristics of the chemical waste (such as explosive, flammable, oxidizing, irritant, toxic, harmful, or corrosive). The Contractor should employ a licensed collector to transport and dispose of the chemical wastes, to either the Chemical Waste Treatment Centre at Tsing Yi, or another licensed facility, in accordance with	Work Site/ During Construction Period	Contractor		<b>✓</b>			Waste Disposal (Chemical Waste) (General) Regulation	Deficiency of Mitigation Measures but rectified by the Contractor.

				Imple	ementa	tion S	tages*	Relevant	Implementation
EIA Ref	Environmental Protection Measures / Mitigation Measures	Location / Timing	/ Implementation Agent		С	0	Dec	Legislation and Guidelines	Status and Remarks
	the Waste Disposal (Chemical Waste) (General) Regulation.								
6b.5.1.14	General Refuse  General refuse should be stored in enclosed bins or compaction units separate from C&D materials. A licensed waste collector should be employed by the Contractor to remove general refuse from the site, separately from C&D materials. Preferably an enclosed and covered area should be provided to reduce the occurrence of 'wind blown' light material.	Work Site/ During Construction Period	Contractor		<b>✓</b>			Public Health and Municipal Services Ordinance	
6b.5.1.16 - 6b.5.1.33	Biogas Generation  The Contractor shall review the data and analysis results, and the data from further Site Investigation, if any. Subject to the review findings, the following gas protection measures may be considered if necessary:  - gas monitoring after reclamation;  - passive ventilation;  - gas impermeable membrane;  - ventilation with "at risk" rooms;  - protection of utilities or below ground services;  - precautions during construction works;  - precautions prior to entry of belowground services	Reclamation site (if dredging at the reclamation site is not required) / Design & Construction Period	Designer and/or contractor		<b>V</b>			EPD/TR8/97	N/A

				Imple	menta	tion S	tages*	Relevant	Implementation
EIA Ref	Environmental Protection Measures / Mitigation Measures	Location / Timing	Implementation Agent	Des	С	0	Dec	Legislation and Guidelines	Status and Remarks
6b.5.2.1	It is recommended that the following good operational practices should be adopted to minimise waste management impacts:  • Obtain the necessary waste disposal permits from the appropriate authorities, in accordance with the Waste Disposal Ordinance (Cap. 354) and Waste Disposal (Chemical Waste) (General) Regulation;  • Nomination of an approved person to be responsible for good site practice, arrangements for collection and effective disposal to an appropriate facility of all wastes generated at the site;  • Use of a waste haulier licensed to collect specific category of waste;  • A trip-ticket system should be included as one of the contractual requirements and implemented by the Environmental Team to monitor the disposal of solid wastes at landfills, and to control fly tipping. Reference should be made to ETWB TCW No. 31/2004.  • Training of site personnel in proper waste management and chemical waste handling procedures;  • Separation of chemical wastes for special handling and appropriate treatment at a licensed facility;	IWMF Site/During Operation Period	IWMF Operator					Waste Disposal Ordinance (Cap.354); Waste Disposal (Chemical Waste) (General) Regulation; ETWB TCW No. 1/2004	N/A

				Imple	menta	tion S	tages*	Relevant	Implementation
EIA Ref	Environmental Protection Measures / Mitigation Measures	Location / Timing	Implementation Agent	Des	С	0	Dec	Legislation and Guidelines	Status and Remarks
	<ul> <li>Routine cleaning and maintenance programme for drainage systems, sumps and oil interceptors;</li> <li>Provision of sufficient waste disposal points and regular collection for disposal;</li> <li>Adoption of appropriate measures to minimize windblown litter and dust during transportation of waste, such as covering trucks or transporting wastes in enclosed containers; and</li> <li>Implementation of a recording system for the amount of wastes generated, and disposed of (including recycled the disposal sites).</li> </ul>								
6b.5.2.2	Waste Reduction Measures  Good management and control can prevent the generation of significant amounts of waste. It is recommended that the following good operational practices should be adopted to ensure waste reduction:      Segregation and storage of different types of waste in different containers, skips or stockpiles to enhance reuse or recycling of materials and their proper disposal;     Encourage collection of aluminum cans, plastic bottles and packaging material (e.g. carton boxes) and office paper by individual collectors. Separate labelled bins should be provided to help segregate this waste from other general refuse generated by the work force; and		IWMF Operator			•			Implemented

Mea	Environmental Protection easures / Mitigation Measures	Location /		Implementation Stage			3	Relevant	Implementation
• An	Measures / Mitigation Measures  Any unused chemicals or those with	Timing	Implementation Agent	Des	С	0	Dec	Legislation and Guidelines	Status and Remarks
rer rec	maining functional capacity should be used as far as practicable.								
6b.5.2.3  Storage, and Disp The follor for the street incineration.  As  As  As  As  As  As  As  As  Cor  See en  All  tre  or  cor  Lin  dis  The  Cor  de	Handling, Treatment, Collection posal of Incineration By-Products owing measures are recommended storage, handling and collection of the ion by-products:  Sh should be stored in storage silos; sh should be handled and proveyed in closed systems fully egregated from the ambient environment; sh should be wetted with water to control fugitive dust, where necessary; I fly ash and APC residues should be eated, e.g. by cement solidification	IWMF Site/ During Operation Period	IWMF Operator					Incineration Residue Pollution Control Limits	

				Imple	menta	tion S	tages*	Relevant	Implementation
EIA Ref	Environmental Protection Measures / Mitigation Measures	Location / Timing	Implementation Agent	Des	С	0	Dec	Legislation and Guidelines	Status and Remarks
	can comply with the proposed Incineration Residue Pollution Control Limits before disposal.								
6b.6.3.1	<ul> <li>Fuel Oil Tank Construction and Test</li> <li>The fuel tank to be installed should be of specified durability.</li> <li>Double skin tanks are preferred.</li> <li>Underground fuel storage tank should be placed within a concrete pit.</li> <li>The concrete pit shall be accessible to allow regular tank integrity tests to be carried out at regular intervals.</li> </ul>	Fuel Oil Storage Tank/ During Design, Construction and Operation Periods	IWMF Contractor	•	<b>√</b>	•			N/A
	<ul> <li>Tank integrity tests should be conducted by an independent qualified surveyor or structural engineer.</li> <li>Any potential problems identified in the test should be rectified as soon as possible.</li> </ul>								
6b.6.3.1	Fuel Oil Pipeline Construction and Test  Installation of aboveground fuel oil pipelines is preferable; if underground pipelines are unavoidable, concrete lined trenches should be constructed to contain the pipelines.  Double skin pipelines are preferred.	Fuel Oil Pipelines/ During Design, Construction and Operation Periods	IWMF Contractor	<b>V</b>	<b>√</b>	<b>✓</b>			N/A

				Imple	menta	tion S	tages*	Relevant	Implementation
EIA Ref	Environmental Protection Measures / Mitigation Measures	Location / Timing	Implementation Agent	Des	С	0	Dec	Legislation and Guidelines	Status and Remarks
	Distance between the fuel oil refuelling points and the fuel oil storage tank shall be minimized.								
	<ul> <li>Integrity tests for the pipelines should be conducted by an independent qualified surveyor or structural engineer at regular intervals.</li> <li>Any potential problems identified in the test should be rectified as soon as possible.</li> </ul>								
6b.6.3.1	<ul> <li>Fuel Oil Leakage Detection</li> <li>Installation of leak detection device at storage tank and pipelines.</li> <li>Installation and use of pressure gauges (e.g. at the two ends of a filling line) in fuel filling, which allows unexpected pressure drop or difference and sign of leakage to be detected.</li> </ul>	Fuel Oil Storage Tank and Pipelines/ During Design, Construction and Operation Periods	IWMF Contractor	<b>✓</b>	<b>√</b>	<b>✓</b>			N/A
6b.6.3.1	Storage tank refuelling     Storage tank refuelling (from road tanker) should only be conducted by authorized staff of the oil company using the company's standard procedures.	Fuel Oil Refuelling Point/ During Operation Period	IWMF Operator			<b>√</b>			N/A
6b.6.3.1	Fuel Oil Spillage Response  An Oil Spill Response Plan should be prepared by the operator to document the appropriate response procedures for oil spillage incidents in detail. General	IWMF Site/ During Operation Period	IWMF Operator			<b>✓</b>			N/A

				Imple	menta	tion S	tages*	Relevant	Implementation
EIA Ref	Environmental Protection Measures / Mitigation Measures	Location / Timing	Implementation Agent	Des	С	0	Dec	Legislation and Guidelines	Status and Remarks
	procedures to be taken in case of fuel oil spillage are presented below.								
	Training								
	- Training on oil spill response actions should be given to relevant staff. The training shall cover the followings:								
	<ul> <li>Tools &amp; resources to combat oil spillage and fire, e.g. locations of oil spill handling equipment and fire fighting equipment;</li> <li>General methods to deal with oil spillage and fire incidents;</li> <li>Procedures for emergency drills in the event of oil spills and fire; and</li> <li>Regular drills shall be carried out.</li> </ul>								
	Communication								
	-Establish communication channel with the Fire Services Department (FSD) and EPD to report any oil spillage incident so that necessary assistance from relevant department can be quickly sought.								
	Response Procedures								
	<ul> <li>-Any fuel oil spillage within the IWMF site should be immediately reported to the Plant Manager with necessary details including location, source, possible cause and extent of the spillage.</li> </ul>								

				Imple	menta	tion S	tages*	Relevant	Implementation
EIA Ref	Environmental Protection Measures / Mitigation Measures	Location / Timing	Implementation Agent	Des	С	0	Dec	Legislation and Guidelines	Status and Remarks
	<ul> <li>-Plant Manager should immediately attend to the spillage and initiate any appropriate action to confine and clean up the spillage. The response procedures shall include the following:</li> <li>&gt;Identify and isolate the source of spillage as soon as possible.</li> <li>&gt;Contain the oil spillage and avoid infiltration into soil/ groundwater and discharge to storm water channels.</li> <li>&gt;Remove the oil spillage.</li> </ul>								
	➤Clean up the contaminated area.								
	<ul> <li>If the oil spillage occurs during storage tank refuelling, the refueling operation should immediately be stopped.</li> <li>Recovered contaminated fuel oil and the associated material to remove the spilled oil should be considered as chemical waste. The handling and disposal procedures for chemical wastes are discussed in the following paragraphs.</li> </ul>								
6b.6.3.2	Chemicals and Chemical Wastes Handling & Storage      Chemicals and chemical wastes should only be stored in suitable containers in purpose-built areas.      The storage of chemical wastes should comply with the requirements of the Code of Practice on the	Chemicals and Chemical Wastes Storage Area / During Operation Period	IWMF Operator			<b>✓</b>			N/A

				Imple	menta	tion S	tages*	Relevant	Implementation
EIA Ref	Environmental Protection Measures / Mitigation Measures	Location / Timing	Implementation Agent	Des	С	0	Dec	Legislation and Guidelines	Status and Remarks
	Packaging, Labelling and Storage of Chemical Wastes.								
	The storage areas for chemicals and chemical wastes shall have an impermeable floor or surface. The impermeable floor/ surface shall possess the following properties:								
	<ul> <li>Not liable to chemically react with the materials and their containers to be stored.</li> </ul>								
	<ul> <li>Able to withstand normal loading and physical damage caused by container handling</li> </ul>								
	<ul> <li>The integrity and condition of the impermeable floor or surface should be inspected at regular intervals to ensure that it is satisfactorily maintained</li> </ul>								
	For liquid chemicals and chemical wastes storage, the storage area should be bunded to contain at least 110% of the storage capacity of the largest containers or 20% of the total quantity of the chemicals/chemical wastes stored, whichever is the greater.								
	Storage containers shall be checked at regular intervals for their structural integrity and to ensure that the caps or fill points are tightly closed.								

			Imple	menta	tion S	tages*	Relevant	Implementation
Environmental Protection Measures / Mitigation Measures	Location / Timing	Implementation Agent	Des	С	0	Dec	Legislation and Guidelines	Status and Remarks
Chemical handling shall be conducted by trained workers under supervision.								
Chemicals and Chemical Wastes Spillage Response  A Chemicals and/ or Chemical Wastes Spillage Response Plan shall be prepared by the operator to document in detail the appropriate response procedures for chemicals or chemical wastes spillage incidents. General procedures to be undertaken in case of chemicals/ chemical waste spillages are presented below.  • Training  - Training  - Training on spill response actions should be given to relevant staff. The training shall cover the followings:  > Tools & resources to handle spillage, e.g. locations of spill handling equipment;  > General methods to deal with spillage; and  > Procedures for emergency drills in the event of spills.  • Communication - Establish communication channel	IWMF Site/ During Operation Period	IWMF Operator			*			N/A
	Chemical handling shall be conducted by trained workers under supervision.      Chemicals and Chemical Wastes Spillage Response  A Chemicals and/ or Chemical Wastes Spillage Response Plan shall be prepared by the operator to document in detail the appropriate response procedures for chemicals or chemical wastes spillage incidents. General procedures to be undertaken in case of chemicals/ chemical waste spillages are presented below.  • Training  - Training on spill response actions should be given to relevant staff. The training shall cover the followings:  ▶ Tools & resources to handle spillage, e.g. locations of spill handling equipment;  ▶ General methods to deal with spillage; and  ▶ Procedures for emergency drills in the event of spills.  • Communication	Measures / Mitigation Measures  Chemical handling shall be conducted by trained workers under supervision.  Chemicals and Chemical Wastes Spillage Response  A Chemicals and/ or Chemical Wastes Spillage Response Plan shall be prepared by the operator to document in detail the appropriate response procedures for chemicals or chemical wastes spillage incidents. General procedures to be undertaken in case of chemicals/ chemical waste spillages are presented below.  Training  Training  Training on spill response actions should be given to relevant staff. The training shall cover the followings:  Tools & resources to handle spillage, e.g. locations of spill handling equipment;  General methods to deal with spillage; and  Procedures for emergency drills in the event of spills.  Communication  Establish communication channel	Measures / Mitigation Measures  Timing  Agent  Chemical handling shall be conducted by trained workers under supervision.  Chemicals and Chemical Wastes Spillage Response  A Chemicals and/ or Chemical Wastes Spillage Response Plan shall be prepared by the operator to document in detail the appropriate response procedures for chemicals or chemical wastes spillage incidents. General procedures to be undertaken in case of chemicals/ chemical waste spillages are presented below.  Training  Timing  IWMF Site/ During Operation Period  IWMF Operator  During Operation Period  Training  Period  Touring Operation Period  Touring Operation Period  Touring Operation Period  IWMF Operator During Operation Period  Period  Touring Operation Period  Touring Operation Period  Touring Operation Period  Period  Touring Operation Period	Environmental Protection Measures	Environmental Protection Measures / Mitigation Measures  - Chemical handling shall be conducted by trained workers under supervision.  Chemicals and Chemical Wastes Spillage Response A Chemicals and/ or Chemical Wastes Spillage Response Plan shall be prepared by the operator to document in detail the appropriate response procedures for chemicals or chemical wastes spillage incidents. General procedures to be undertaken in case of chemicals/ chemical waste spillages are presented below.  Training  Training on spill response actions should be given to relevant staff. The training shall cover the followings:  Tools & resources to handle spillage, e.g. locations of spill handling equipment;  General methods to deal with spillage; and  Procedures for emergency drills in the event of spills.	Environmental Protection Measures / Mitigation Measures  Location / Timing  Implementation Agent  Des C O  Chemical handling shall be conducted by trained workers under supervision.  Chemicals and Chemical Wastes Spillage Response  A Chemicals and/ or Chemical Wastes Spillage Response Plan shall be prepared by the operator to document in detail the appropriate response procedures for chemicals or chemical wastes spillage incidents. General procedures to be undertaken in case of chemicals/chemical waste spillages are presented below.  Training  Training on spill response actions should be given to relevant staff. The training shall cover the followings:  Tools & resources to handle spillage, e.g. locations of spill handling equipment;  General methods to deal with spillage; and  Procedures for emergency drills in the event of spills.  Communication  Establish communication channel	Measures / Mitigation Measures  Timing  Agent  Agent  Agent  Timing  Agent  Timing  Agent  Agent  Agent  Timing  Agent  Agent  Timing  Agent  Timing  Agent  Agent  Timing  Agent  Timing  Agent  Timing  Agent  Timing  Agent  Timing  Timing  Agent  Timing  Agent  Timing  Agent  Timing  Timing  Agent  Timing  Timing  Agent  Timing  Timing Timing Timing Timing Timing	Environmental Protection Measures / Mitigation / Mitigation Measures / Mitigation Measur

				Imple	menta	tion S	tages*	Relevant	Implementation
EIA Ref	Environmental Protection Measures / Mitigation Measures	Location / Timing	Implementation Agent	Des	С	0	Dec	Legislation and Guidelines	Status and Remarks
	assistance from relevant department can be quickly sought.								
	Response Procedures								
	<ul> <li>Any spillage within the IWMF site should be reported to the Plant Manager.</li> </ul>								
	<ul> <li>Plant Manager shall attend to the spillage and initiate any appropriate actions needed to confine and clean up the spillage. The response procedures shall include the followings:</li> </ul>								
	<ul> <li>Identify and isolate the source of spillage as soon as possible;</li> </ul>								
	Contain the spillage and avoid infiltration into soil/ groundwater and discharge to storm water channels (in case the spillage occurs at locations out of the designated storage areas);								
	Remove the spillage; the removal method/ procedures documented in the Material Safety Data Sheet (MSDS) of the chemicals spilled should be observed;								
	Clean up the contaminated area (in case the spillage occurs at locations out of								

				Imple	menta	tion S	tages*	Relevant	Implementation
EIA Ref	Environmental Protection Measures / Mitigation Measures	Location / Timing	Implementation Agent	Des	С	0	Dec	Legislation and Guidelines	Status and Remarks
	the designated storage areas); and								
	The waste arising from the cleanup operation should be considered as chemical wastes.								
6b.6.3.3	Preventive Measures for Incineration By-products Handling  The recommended measures listed below can minimize the potential contamination to the surrounding environment due to the incineration by-products:  • Ash should be stored in storage silos;  • Ash should be handled and conveyed in closed systems fully segregated from the ambient environment;  • Ash should be wetted with water to control fugitive dust, where necessary;  • All fly ash and APC residues should be treated, e.g. by cement solidification or chemical stabilization, for compliance with the proposed Incineration Residue Pollution Control Limits and leachability criteria prior to disposal;  • The ash should be transported in covered trucks or containers to the designated landfill site.	Storage, Handling & Collection of Incineration Ash at IWMF/ During Operation Period	IWMF Operator			✓			N/A

				Imple	ementation Stages*				Implementation
EIA Ref	Environmental Protection Measures / Mitigation Measures	Location / Timing	Implementation Agent	Des	С	0	Dec	Legislation and Guidelines	Status and Remarks
6b.6.3.4 - 6b.6.3.6	Incident Record  After any spillage, an incident report should be prepared by the Plant Manager. The incident report should contain details of the incident including the cause of the incident, the material spilled and estimated spillage amount, and also the response actions undertaken. The incident record should be kept carefully and able to be retrieved when necessary.  The incident report should provide sufficient details for the evaluation of any environmental impacts due to the spillage and assessment of the effectiveness of measures taken.  In case any spillage or accidents results in significant land contamination, EPD should be informed immediately and the IWMF operator should be responsible for the cleanup of the affected area. The responses procedures described in Section 6b.6.3.1 and Section 6b.6.3.2 of EIA report should be followed accordingly together with the land contamination assessment and remediation guidelines stipulated in the Guidance Manual for Use of Risk-based Remediation Goals for Contaminated Land	IWMF Site/ During Operation Period	IWMF Operator			<b>V</b>		Guidance Manual for Use of Risk-based Remediation Goals for Contaminated Land Management and the Guidance Note for Contaminated Land and Remediation.	
	the land contamination assessment and remediation guidelines stipulated in the Guidance Manual for Use of Risk-based								

^{*} Des - Design, C - Construction, O - Operation, and Dec - Decommissioning

Integrated Waste Management Facilities, Phase 1

Table B.5 Implementation Schedule for Ecological Quality Measures for the IWMF at the artificial island near SKC

Table B.5	implementation Schedule for Ecological Qua	Implementation Schedule for Ecological Quality Measures for the IWMF at the artificial island near SKC											
				Implemer	tation Sta	ges* Relevant	Implementation						
EIA Ref	Environmental Protection Measures / Mitigation Measures	Location / Timing	Implementation Agent	Des C	0 [	Legislation and Guidelines	Status and Remarks						
7b.8.2.1	Measures to avoid direct loss of intertidal habitat  • The site boundary has been proposed to avoid direct contact with the intertidal natural rocky shore of Shek Kwu Chau. It avoids direct loss of intertidal communities and the existing natural rocky shore habitat, where Reef Egret and White-bellied Sea Eagle have been recorded within and in the vicinity of this habitat.	IWMF site	Design team	<b>V</b>		EIAO-TM	N/A						
7b.8.2.2	Measures to minimise loss of coastal subtidal habitat     Extensive coral colonies were recorded at the coastal hard bottom habitat at Shek Kwu Chau. To avoid and minimise the extensive direct impact on the coral colonies, the proposed reclamation area has been moved further offshore to minimise loss of subtial habitat near shore.	IWMF site	Design team	<b>V</b>		EIAO-TM	N/A						
7b.8.2.3	Zero Discharge Scheme  The design scheme of the Project has avoided discharge of wastewater into the marine environment.  A zero discharge scheme would be adopted during the operation of the Project. An on-site wastewater treatment plant would be provided to treat the wastewater generated from the IWMF (mainly human sewage). The treated effluent would be re-used in the incineration	IWMF site	Design team, IWMF operator	<b>✓</b>	~	WPCO	N/A						

				Imple	ement	tation	Stages*	Relevant	Implementation Status and Remarks
EIA Ref	Environmental Protection Measures / Mitigation Measures	Location / Timing	Implementation Agent	Des	С	0	Dec	Legislation and Guidelines	
	plant and mechanical treatment plant, or for onsite washdown and landscape.								
7b.8.2.4	Measures to avoid loss of plant species of conservation importance	Cheung Sha landing portal	Design team, Contractor	<b>~</b>	<b>√</b>		<b>*</b>	EIAO-TM	N/A
	<ul> <li>Landing portal construction works would not cause direct lost to the recorded individual of protected plant species,</li> <li>Aquilaria sinensis, at the coastal shrubland habitat at Cheung Sha. As a precautionary measure, the plant should be tagged with eye-catching tape and fenced off prior to works, in order to avoid any damage by workers.</li> </ul>								
7b.8.3.1- 7b.8.3.15	<ul> <li>Measures to minimise water quality impact</li> <li>Measures for water quality as recommended in Section 5b of the EIA Report should be implemented.</li> </ul>	Work site	Design team, contractor, IWMF operator	<b>V</b>	✓	<b>✓</b>	<b>~</b>	EIAO-TM; ProPECC PN 1/94; WPCO	Implemented
7b.8.3.16 - 7b.8.3.30	Measures to minimise disturbance on Finless Porpoise  Minimisation of Habitat Loss for Finless Porpoise  • Substantial revision has been made on the layout plan and form of the breakwater, in order to minimise the potential loss of important habitat for Finless Porpoise. The revision has greatly reduced the size of the embayment area, as well as the Project footprint. As a result, the size of habitat loss for Finless Porpoise has	IWMF site, work site, marine traffic route	·	~	<b>V</b>	<b>V</b>	~	EIAO-TM, Supporting Document for Application for Variation of the Environmental Permit (EP- 429/2012)	Implemented for avoidance of construction works that may produce underwater acoustic disturbance, Vessel Travel Route implementation, training of staff; N/A for others

				Imple	ement	ation	Stages*	Relevant	Implementation
EIA Ref	Environmental Protection Measures / Mitigation Measures	Location / Timing	Implementation Agent	Des	С	0	Dec	Legislation and Guidelines	Status and Remarks
	reduced from the original ~50 ha, down to ~31 ha.								
	Avoidance of peak season for finless porpoise occurrence								
	<ul> <li>To minimise potential acoustic disturbance from construction activities on Finless Porpoise, construction works that may produce underwater acoustic disturbance should be scheduled outside the months with peak Finless Porpoise occurrence (December to May), including:         <ul> <li>sheet piling works for construction of cofferdam surrounding the reclamation area (Phase 1);</li> <li>sheet piling works for construction of the shorter section of breakwater (Phase 1);</li> <li>sheet piling works for construction of the remaining section of breakwater (Phase 3);</li> <li>bored piling works for berth area (Phase 3); and</li> <li>submarine cable installation works between Shek Kwu Chau and Cheung Sha.</li> </ul> </li> </ul>								
	Such works should be restricted within June to November. This approach would not only avoid the peak season for Finless Porpoise occurrence, the magnitude of impacts arise								

			Imple	ment	ation	Stages*	Relevant	Implementation
Environmental Protection Measures / Mitigation Measures	Location / Timing	Implementation Agent	Des	С	0	Dec	Legislation and Guidelines	Status and Remarks
from acoustic disturbance would also be minimised.								
Submarine cable installation works are also recommended to be scheduled within June to November, when sightings of Finless Porpoise is scarce in the area of the proposed alignment of the submarine cable.								
Since the DCM ground treatment and the installation of precast seawalls and breakwaters should generate no underwater acoustic disturbance to Finless Porpoise, no specific mitigation measures are required.								
Opt for quieter construction methods and plants								
Considering the sensitivity of marine mammals to underwater acoustic disturbance, instead of the previously proposed conventional breakwater and reclamation peripheral structure, which requires noisy piling works, the current circular cells structure for breakwater and reclamation peripheral structure is proposed. A quieter sheet piling method using vibratory hammer or hydraulic impact hammer, should be adopted for the								
	from acoustic disturbance would also be minimised.  Submarine cable installation works are also recommended to be scheduled within June to November, when sightings of Finless Porpoise is scarce in the area of the proposed alignment of the submarine cable.  Since the DCM ground treatment and the installation of precast seawalls and breakwaters should generate no underwater acoustic disturbance to Finless Porpoise, no specific mitigation measures are required.  Opt for quieter construction methods and plants  Considering the sensitivity of marine mammals to underwater acoustic disturbance, instead of the previously proposed conventional breakwater and reclamation peripheral structure, which requires noisy piling works, the current circular cells structure for breakwater and reclamation peripheral structure is proposed. A quieter sheet piling method using vibratory hammer or hydraulic impact	from acoustic disturbance would also be minimised.  Submarine cable installation works are also recommended to be scheduled within June to November, when sightings of Finless Porpoise is scarce in the area of the proposed alignment of the submarine cable.  Since the DCM ground treatment and the installation of precast seawalls and breakwaters should generate no underwater acoustic disturbance to Finless Porpoise, no specific mitigation measures are required.  Opt for quieter construction methods and plants  Considering the sensitivity of marine mammals to underwater acoustic disturbance, instead of the previously proposed conventional breakwater and reclamation peripheral structure, which requires noisy piling works, the current circular cells structure for breakwater and reclamation peripheral structure is proposed. A quieter sheet piling method using vibratory hammer or hydraulic impact hammer, should be adopted for the	from acoustic disturbance would also be minimised.  Submarine cable installation works are also recommended to be scheduled within June to November, when sightings of Finless Porpoise is scarce in the area of the proposed alignment of the submarine cable.  Since the DCM ground treatment and the installation of precast seawalls and breakwaters should generate no underwater acoustic disturbance to Finless Porpoise, no specific mitigation measures are required.  Opt for quieter construction methods and plants  Considering the sensitivity of marine mammals to underwater acoustic disturbance, instead of the previously proposed conventional breakwater and reclamation peripheral structure, which requires noisy piling works, the current circular cells structure for breakwater and reclamation peripheral structure is proposed. A quieter sheet piling method using vibratory hammer or hydraulic impact hammer, should be adopted for the	Form acoustic disturbance would also be minimised.  Submarine cable installation works are also recommended to be scheduled within June to November, when sightings of Finless Porpoise is scarce in the area of the proposed alignment of the submarine cable.  Since the DCM ground treatment and the installation of precast seawalls and breakwaters should generate no underwater acoustic disturbance to Finless Porpoise, no specific mitigation measures are required.  Opt for quieter construction methods and plants  Considering the sensitivity of marine mammals to underwater acoustic disturbance, instead of the previously proposed conventional breakwater and reclamation peripheral structure, which requires noisy piling works, the current circular cells structure for breakwater and reclamation peripheral structure is proposed. A quieter sheet piling method using vibratory hammer or hydraulic impact hammer, should be adopted for the	From acoustic disturbance would also be minimised.  Submarine cable installation works are also recommended to be scheduled within June to November, when sightings of Finless Porpoise is scarce in the area of the proposed alignment of the submarine cable.  Since the DCM ground treatment and the installation of precast seawalls and breakwaters should generate no underwater acoustic disturbance to Finless Porpoise, no specific mitigation measures are required.  Opt for quieter construction methods and plants  Considering the sensitivity of marine mammals to underwater acoustic disturbance, instead of the previously proposed conventional breakwater and reclamation peripheral structure, which requires noisy piling works, the current circular cells structure for breakwater and reclamation peripheral structure is proposed. A quieter sheet piling method using vibratory hammer or hydraulic impact hammer, should be adopted for the	Environmental Protection Measures / Mitigation Measures  from acoustic disturbance would also be minimised.  • Submarine cable installation works are also recommended to be scheduled within June to November, when sightings of Finless Porpoise is scarce in the area of the proposed alignment of the submarine cable.  • Since the DCM ground treatment and the installation of precast seawalls and breakwaters should generate no underwater acoustic disturbance to Finless Porpoise, no specific mitigation measures are required.  Opt for quieter construction methods and plants  • Considering the sensitivity of marine mammals to underwater acoustic disturbance, instead of the previously proposed conventional breakwater and reclamation peripheral structure, which requires noisy piling works, the current circular cells structure for breakwater and reclamation peripheral structure is proposed. A quieter sheet piling method using vibratory hammer or hydraulic impact hammer, should be adopted for the	from acoustic disturbance would also be minimised.  Submarine cable installation works are also recommended to be scheduled within June to November, when sightings of Finless Porpoise is scarce in the area of the proposed alignment of the submarine cable.  Since the DCM ground treatment and the installation of precast seawalls and breakwaters should generate no underwater acoustic disturbance to Finless Porpoise, no specific mitigation measures are required.  Opt for quieter construction methods and plants  Considering the sensitivity of marine mammals to underwater acoustic disturbance, instead of the previously proposed conventional breakwater and reclamation peripheral structure, which requires noisy piling works, the current circular cells structure for breakwater and reclamation peripheral structure is proposed. A quieter sheet piling method using vibratory hammer or hydraulic impact hammer, should be adopted for the	Environmental Protection Measures / Mitigation Measures / Mitigation Measures  from acoustic disturbance would also be minimised.  • Submarine cable installation works are also recommended to be scheduled within June to November, when sightings of Finless Porpoise is scarce in the area of the proposed alignment of the submarine cable.  • Since the DCM ground treatment and the installation of precast seawalls and breakwaters should generate no underwater acoustic disturbance to Finless Porpoise, no specific mitigation measures are required.  Opt for quieter construction methods and plants  • Considering the sensitivity of marine mammals to underwater acoustic disturbance, instead of the previously proposed conventional breakwater and reclamation peripheral structure, which requires noisy piling works, the current circular cells structure for breakwater and reclamation peripheral structure is proposed. A quieter sheet piling method using vibratory hammer or hydraulic impact hammer, should be adopted for the

				Imple	ement	ation	Stages*	Relevant	Implementation
EIA Ref	Environmental Protection Measures / Mitigation Measures	Location / Timing	Implementation Agent	Des	С	0	Dec	Legislation and Guidelines	Status and Remarks
	Phase 1, and southern breakwater Phase 3;								
	Non-percussive bore piling method would be								
	adopted for the installation of tubular piles for the berth construction during Phase 3.								
	Monitored exclusion zones								
	During the installation/re-								
	installation/relocation process of floating type								
	silt curtains, in order to avoid the accidental								
	entrance and entrapment of marine								
	mammals within the silt curtains, a								
	monitored exclusion zone of 250 m radius from silt curtain should be implemented.								
	The exclusion zone should be closely								
	monitored by an experienced marine								
	mammal observer at least 30 minutes								
	before the start of installation/re-								
	installation/relocation process. If a marine								
	mammal is noted within the exclusion								
	zone, all marine works should stop								
	immediately and remain idle for 30 minutes, or until the exclusion zone is free from								
	marine mammals.								
	mainte maininaie.								
	The experienced marine mammal observer								
	should be well trained to detect marine								
	mammals. Binoculars should be used to								
	search the exclusion zone from an								
	elevated platform with unobstructed visibility.								
	The observer should also be independent								

				Imple	ement	tation	Stages*	Relevant	Implementation
EIA Ref	Environmental Protection Measures / Mitigation Measures	Location / Timing	Implementation Agent	Des	С	0	Dec	Legislation and Guidelines	Status and Remarks
	from the project proponent and has the power to call-off construction activities.								
	In addition, as marine mammals cannot be effectively monitored within the proposed monitored exclusion zone at night, or during adverse weather conditions (i.e. Beaufort 5 or above, visibility of 300 meters or below), marine works should be avoided under weather conditions with low visibility.								
	Marine mammal watching plan								
	Upon the completion of the installation/re-installation/relocation of floating type silt curtain, all marine works would be conducted within a fully enclosed environment within the silt curtain, hence exclusion zone monitoring would no longer be required. Subsequently, a marine mammal watching plan should be implemented.								
	The plan should include regular inspection of silt curtains, and visual inspection of the waters surrounded by the curtains. Special attention should be paid to Phase 2 (reclamation) where the floating type still curtain would be opened occasionally for vessel access, leaving a temporary 50 m opening. An action plan should be devised to cope with any								

				Imple	ement	tation	Stages*	Relevant	Implementation Status and Remarks
EIA Ref	Environmental Protection Measures / Mitigation Measures	Location / Timing	Implementation Agent	Des	С	0	Dec	Legislation and Guidelines	
	marine mammals are found within the waters surrounded by the silt curtains.								
	Small openings at silt curtains								
	The openings for vessel access at the silt curtains should be as small as possible to minimise the risk of accidental entrance.								
	Adoption of regular travel route								
	<ul> <li>During construction and operation, captains of all vessels should adopt regular travel route, in order to minimize the chance of vessel collision with marine mammals, which may otherwise result in damage to health or mortality. The regular travel route should avoid areas with high sighting density of Finless Porpoise as much as possible.</li> </ul>								
	Vessel speed limit								
	The frequent vessel traffic in the vicinity of works area may increase the chance of mammal mammals being killed or seriously injured by vessel collision. A speed limit of ten knots should be strictly enforced within areas with high density of Finless Porpoise.								
	Passive acoustic monitoring and land-based theodolite monitoring surveys should be								

				Imple	emen	tation	Stages ³	Relevant	Implementation
EIA Ref	Environmental Protection Measures / Mitigation Measures	Location / Timing	Implementation Agent	Des	С	0	Dec	Legislation and Guidelines	Status and Remarks
	adopted to verify the predicted impacts and effectiveness of the proposed mitigation measures.								
	Training of Staff								
	<ul> <li>Staff, including captains of vessels, should be aware of the guidelines for safe vessel operations in the presence of cetaceans during construction and operation phases. Adequate trainings should be provided</li> </ul>								
7b.8.3.31 - 7b.8.3.34	Measures to minimise impact on corals  Coral translocation	IWMF site	Design team, contractor, IWMF operator	<b>√</b>	<b>√</b>	<b>√</b>	<b>√</b>	EIAO-TM	Implemented, tagged coral found missing after hitting by typhoons
	Coral communities within and in proximity to the proposed dredging sites would be disturbed by the Project due to the dredging operations. In order to minimise direct loss of coral communities, translocation of corals that are attached to movable rocks with diameter less than 50 cm are recommended. In order to avoid disturbance to corals during the spawning period, the spawning season of corals (June to August) should be avoided; and that translocation should be carried out during the winter season (November-March).								Re-tagging of 10 coral colonies at indirect impact site and control site were conducted in November and December 2018 respectively.

				Imple	ment	ation	Stages*	Relevant	Implementation
EIA Ref	Environmental Protection Measures / Mitigation Measures	Location / Timing	Implementation Agent	Des	С	0	Dec	Legislation and Guidelines	Status and Remarks
	The REA survey results suggest that the 198 directly affected coral colonies were attached to movable rocks (less than 50 cm in diameter). It is technically feasible to translocate them to avoid direct loss.								
	Prior to coral translocation, a more detailed baseline survey, including a coral mapping survey, is recommended to further confirm the exact number and location of coral colonies within the potentially affected area. A more detailed coral translocation plan, including selection of suitable recipient site, plan for coral translocation, and event / action plan for coral monitoring should be submitted upon approval of this Project, prior to commencement of construction works. Advice from relevant governmental departments (i.e. AFCD) and professionals would be sought after, in order to identify a desirable location for the relocation of coral communities. Post-translocation monitoring on the translocated corals should also be considered.								
	Coral monitoring programme								
	A coral monitoring programme is recommended to assess any adverse and unacceptable impacts to the coral								

				Imple	ement	ation	Stages*	Relevant	Implementation
EIA Ref	Environmental Protection Measures / Mitigation Measures	Location / Timing	Implementation Agent	Des	С	0	Dec	Legislation and Guidelines	Status and Remarks
	communities at the coasts of Shek Kwu Chau during construction of the Project.								
	Phasing of Works								
	<ul> <li>To minimize environmental impacts, the proposed phasing of construction works has been carefully designed to reduce the amount of concurrent works, hence minimize SS elevation and the associated impacts on corals.</li> </ul>								
7b.8.3.35 - 7b.8.3.41	Specific measures to minimize disturbance on breeding White-bellied Sea Eagle  Avoidance of noisy works during the breeding season of White-bellied Sea Eagle  • To minimize potential noise disturbance from construction activities on WBSE, noisy construction works should be scheduled outside their breeding season (December to May) to minimise potential degradation in breeding ground quality and breeding activities including:  - sheet piling works for construction of cofferdam surrounding the reclamation area (Phase 1); - sheet piling works for construction of the shorter section of breakwater (Phase 1);		Design Team, Contractor, IWMF operator	•	<b>V</b>	<b>✓</b>	<b>~</b>	EIAO-TM	Implemented

				Impl	ement	ation	Stages*	Relevant	Implementation
EIA Ref	Environmental Protection Measures / Mitigation Measures	Location / Timing	Implementation Agent	Des	С	0	Dec	Legislation and Guidelines	Status and Remarks
	sheet piling works for construction of the remaining section of breakwater (Phase 3); and     bored piling works for berth area (Phase								
	3).								
	Opt for quieter construction methods and plants								
	To minimise potential construction noise disturbance on WBSE, quieter construction methods and plants should be adopted. The recommended noise mitigation measures in the Noise chapter (Section 4b.8 of the EIA Report) should be implemented to minimise potential noise disturbance to acceptable levels.								
	Restriction on vessel access near the nest of White-bellied Sea Eagle								
	During construction and operation, in order to minimize disturbance on the existing WBSE nest, a pre-defined practical route to restrict vessel access near the nest should be adopted to keep vessels and boats as far away from the nest as possible.								
	White-bellied Sea Eagle monitoring programme								
	A WBSE monitoring programme is								
	recommended to assess any adverse and unacceptable impacts to the breeding								

				Imple	ement	ation	Stages*	Relevant	Implementation
EIA Ref	Environmental Protection Measures / Mitigation Measures	Location / Timing	Implementation Agent	Des	С	0	Dec	Legislation and Guidelines	Status and Remarks
	activities of WBSE during construction and operation of the Project. Monitoring surveys for WBSE would include preconstruction phase (twice per month for duration of three months during their breeding season -between December and May, immediately before the commencement of works), construction phase, and operation phase (two years after the completion of construction works).  • Surveys should be conducted twice per month								
	during their breeding season (from December to May); and once per month outside breeding season (June to November). More details on monitoring for WBSE are presented in the EM&A Manual.								
	Education of staff								
	Staff, including captains of all vessels during construction and operation phases, should be aware of the ecological importance of WBSE.  Awareness should be raised among staff to minimise any intentional or unintentional disturbance to the nest.								
	Minimisation of Glare Disturbance								
	To minimise glare disturbance on WBSE, which may cause disorientation of birds								

				Imple	ement	ation	Stages'	Relevant	Implementation
EIA Ref	Environmental Protection Measures / Mitigation Measures	Location / Timing	Implementation Agent	Des	С	0	Dec	Legislation and Guidelines	Status and Remarks
	by interfering with their magnetic compass, and disruption in behavioural patterns such as reproduction, fat storage and foraging pattern, any un-necessary outdoor lighting should be avoided, and in-ward and downward pointing of lights should be adopted.								
-	<ul> <li>Construction of Seawall/Breakwaters</li> <li>To widen the open channel between the Artificial Island and Shek Kwu Chau.</li> <li>To design the precast concrete seawall with environmental friendly features.</li> </ul>	IWMF site	Design team, contractor, IWMF operator	<b>√</b>	<b>√</b>			Supporting Document for Application for Variation of Environmental Permit (EP- 429/2012)	N/A
7b.8.3.42	<ul> <li>Opt for Quieter Construction Methods and Plants</li> <li>Quieter construction methods and plants should be used to minimise disturbance to the nearby terrestrial habitat and the associated wildlife.</li> </ul>	Work site	Design team, contractor, IWMF operator	<b>√</b>	<b>√</b>	<b>√</b>	<b>~</b>	EIAO-TM	Implemented
7b.8.3.43	Measures to minimize impacts from artificial lighting     Unnecessary lighting should be avoided, and shielding of lights should be provided to minimize disturbance from light pollution on fauna groups.	IWMF site	Design team, contractor, IWMF operator	<b>√</b>	<b>√</b>	<b>✓</b>		EIAO-TM	Implemented
7b.8.3.44 - 7b.8.3.45	Measures to minimize accidental spillage     Regular maintenance of vessels, vehicles and equipment that may cause leakage and spillage should only be undertaken within	Work site	Contractor, IWMF operator		<b>√</b>	<b>✓</b>	<b>✓</b>	EIAO-TM	Deficiency of Mitigation Measures but rectified by the Contractor.

				Imple	ment	ation	Stages*	Relevant	Implementation
EIA Ref	Environmental Protection Measures / Mitigation Measures	Location / Timing	Implementation Agent	Des	С	0	Dec	Legislation and Guidelines	Status and Remarks
	pre-designated areas, which are appropriately equipped to control the associated discharges.								
	Oils, fuels and chemicals should be contained in suitable containers, and only be used and stored in designated areas which have pollution prevention facilities. All fuel tanks and storage areas should be sited on sealed areas in order to prevent spillage of fuels and solvents to the nearby watercourses. All waste oils and fuels should be collected in designated tanks prior to disposal.								
7b.8.3.46	Measures to minimise sewage effluent     Temporary sanitary facilities, such as portable chemical toilets, should be employed on-site where necessary to handle sewage from the workforce.	Work site	Contractor		<b>√</b>			EIAO-TM	N/A
7b.8.3.47	Measures to minimise drainage and construction runoff      Potential ecological impacts resulted from potential degradation of water quality due to unmitigated surface runoff could be minimised via the detailed mitigation measures in Section 5b.8 of the EIA Report. The following presents some of the mitigation measures:	Work site	Contractor		<b>√</b>		✓	EIAO-TM	N/A

				Imple	ement	ation	Stages*	Relevant	Implementation
EIA Ref	Environmental Protection Measures / Mitigation Measures	Location / Timing	Implementation Agent	Des	С	0	Dec	Legislation and Guidelines	Status and Remarks
	<ul> <li>On-site drainage system with implemented sedimentation control facilities.</li> <li>Channels, earth bunds or sand bag barriers should be provided on site to direct storm water to silt removal facilities.</li> <li>Provision of embankment at boundaries of earthworks for flood protection.</li> <li>Water pumped out from foundation piles must be discharged into silt removal facilities.</li> <li>During rainstorms, exposed slope/soil surfaces should be covered by tarpaulin or other means, as far as practicable.</li> <li>Exposed soil surface should be minimized to reduce siltation and runoff.</li> <li>Earthwork final surfaces should be well compacted. Subsequent permanent surface protection should be immediately performed.</li> <li>Open stockpiles of construction materials, and construction wastes on-site should be covered with tarpaulin or similar fabric during rainstorms.</li> </ul>								
7b.8.3.48	Measures to minimise impacts from general construction activities	Work site	Contractor		✓			EIAO-TM	Implemented
	To avoid the entering of construction solid waste into the nearby habitats, construction solid waste should be collected, handled								

		1 1		Imple	men	tation	Stages*	* Relevant	Implementation
EIA Ref	Environmental Protection Measures / Mitigation Measures	Location / Timing	Implementation Agent	Des	С	0	Dec	Legislation and Guidelines	Status and Remarks
	and disposed of properly to avoid entering to the nearby habitats. It is recommended to clean the construction sites on a regular basis.								
7b.8.3.49	Pest Control Good waste management practices should be adopted at the IWMF in order to minimise the risk of introduction of pest to the island:  - Transportation of wastes in enclosed containers - Waste storage area should be well maintained and cleaned - Waste should only be disposed of at designated areas - Timely removal of the newly arrived waste - Removal of items that are capable of retaining water - Rapid clean up of any waste spillages - Maintenance of a tidy and clean site environment - Regular application of pest control - Education of staff the importance of site cleanliness	IWMF site	IWMF operator			✓ ·			N/A
7b.8.3.50	Control of Marine Habitat Quality during Operation Phase  • Depending on the seabed condition of the approach channel for marine vessels during operation phase of the IWMF, maintenance dredging may be required to	IWMF site	IWMF operator			<b>√</b>		EIAO-TM; WPCO	N/A

				Imple	ement	ation	Stages*	* Relevant	Implementation
EIA Ref	Environmental Protection Measures / Mitigation Measures	Location / Timing	Implementation Agent	Des	С	0	Dec	Legislation and Guidelines	Status and Remarks
	ensure safe access. In order to avoid degradation in water quality due to elevation in SS and dispersion of sediment plume due to dredging works, it is recommended that any future maintenance dredging works should not be carried out within 100 m from the shore, similar to that of the dredging for anti-scouring protection layer during construction phase. All maintenance dredging works should be carried out with the implementation of silt curtain to control the dispersion of SS. The production rate should comply with the permit dredging rate and number of grab per hour.								
7b.8.4.1 - 7b.8.4.8	Compensation of loss of important habitat of Finless Porpoise  Designation of Marine Park	Waters between Shek Kwu Chau and Soko Islands	Project Proponent	<b>✓</b>		✓		EIAO-TM	N/A
	<ul> <li>The Project Proponent has made a firm commitment to seek to designate a marine park of approximately 700 ha in the waters between Soko Islands and Shek Kwu Chau, in accordance with the statutory process stipulated in the Marine Parks Ordinance, as a compensation measure for the habitat loss arising from the construction of the IWMF at the artificial island near SKC.</li> <li>The Project Proponent shall seek to complete the designation by 2018 to tie in</li> </ul>								

				Imple	ement	tation	Stages*	Relevant	Implementation
EIA Ref	Environmental Protection Measures / Mitigation Measures	Location / Timing	Implementation Agent	Des	С	0	Dec	Legislation and Guidelines	Status and Remarks
	with the operation of the IWMF at the artificial island near SKC.								
	A further study should be carried out to review relevant previous studies and collate available information on the ecological characters of the proposed area for marine park designation; and review available survey data for Finless Porpoise, water quality, fisheries, marine traffic and planned development projects in the vicinity. Based on the findings, ecological profiles of the proposed area for marine park designation should be established, and the extent and location of the proposed marine park be determined.  The adequacy of enhancement measures should also be reviewed.								
	<ul> <li>In addition, a management plan for the proposed marine park should be proposed, covering information on the responsible departments for operation and management (O&amp;M) of the marine park, as well as the O&amp;M duties of each of the departments involved. Consultation with relevant government departments and stakeholders should be conducted under the study. The study should be submitted to Director of Environmental Protection (DEP) for approval before the commencement of construction works.</li> </ul>								

Integrated Waste Management Facilities, Phase 1

				Imple	ment	ation	Stages*	Relevant	Implementation
EIA Ref	Environmental Protection Measures / Mitigation Measures	Location / Timing	Implementation Agent	Des	С	0	Dec	Legislation and Guidelines	Status and Remarks
	The Project Proponent should provide assistance to AFCD during the process of the marine park designation.								
7b.8.5.1	Additional Enhancement or	Within the	Project Proponent	<b>✓</b>		✓		EIAO-TM	N/A
- 7b.8.5.4	<u>Precautionary Measures</u> Deployment of Artificial Reefs	proposed marine park under this							
	<ul> <li>Deployment of artificial reefs (ARs) is an enhancement measure for the marine habitats. ARs are proposed to be deployed within the proposed marine park under this Project. The exact location, dimension and type of ARs to be deployed are to be further investigated along with the further study of the proposed marine park under this Project. The proposed ARs would be deployed at the same time as the complete designation of marine park.</li> </ul>	study							
	Release of Fish Fry at Artificial Reefs and Marine Park								
	Release of fish fry at the proposed ARs, as								
	well as the proposed marine park under this study, should enhance the fish resources in the nearby waters, and subsequently food sources for Finless Porpoise. The								
	proposed ARs with various micro-habitats would have the potential to provide shelter and nursery ground for the released fish fry.								

Contract No. EP/SP/66/12

Integrated Waste Management Facilities, Phase 1

Keppel Seghers – Zhen Hua Joint Venture

EIA Ref	Environmental Protection Measures / Mitigation Measures	Location / Timing	Implementation Agent	Implemen Des C	tation O	Stages* Dec	Relevant Legislation and Guidelines	Implementation Status and Remarks
	The frequency and quantity of fry to be released should be agreed by AFCD.							

^{*} Des - Design, C - Construction, O - Operation, and Dec - Decommissioning

Table B.6 Implementation Schedule for Fisheries Measures for the IWMF at the artificial island near SKC

		I 1 1		Imple	ment	ation	Stages*	Relevant	Implementation	
EIA Ref	Environmental Protection Measures / Mitigation Measures	Location / Timing	•	Implementation Agent		С	0	Dec	Legislation and Guidelines	Status and Remarks
8b.8.1.2	Measure to minimize loss of and disturbance on fisheries resources	IWMF site	Design contractor	team,	<b>~</b>	✓		<b>√</b>	EIAO-TM	N/A
	<ul> <li>Alteration to the phasing of works, construction method, and layout plan of the IWMF at the artificial island near SKC has been made. The total fishing ground to be permanently lost due to the project has been significantly reduced from ~50 ha to ~31 ha. By adopting the current circular cells instead of the conventional seawall construction method, SS elevation would be greatly reduced, minimizing adverse impact on the health of fisheries resources.</li> </ul>									
8b.8.1.3	Measure to minimize impingement and entrainment	IWMF site	Design contractor, operator	team, IWMF	<b>√</b>	✓	✓		EIAO-TM	N/A
	<ul> <li>Provision of a screen at the water intake point for desalination plant would be essential to minimize the risk of impingement and entrainment of fisheries resources (including fish, larvae and egg) through the intake point.</li> </ul>									

				Imple	ement	tation	Stages*	Relevant	Implementation
EIA Ref	Environmental Protection Measures / Mitigation Measures	Location / Timing	Implementation Agent	Des			Dec	Legislation and Guidelines	Status and Remarks
8b.8.1.4- 8b.8.1.6	Measures to control water quality     No wastewater effluent, anti-fouling agent, heavy metals and other contaminants would be released during operation phase of the Project.	Work site, IWMF site	Design team, contractor, IWMF operator	<b>✓</b>	<b>√</b>	<b>~</b>	<b>✓</b>	EIAO-TM	Implemented
	Mitigation measures recommended in the water quality impact assessment during construction and operation would serve to protect fisheries resources from indirect impacts resulted from the Project								
8b.8.1.7 - 8b.8.1.8	Additional Enhancement / Precautionary Measures  Artificial Reefs (ARs) are proposed to be deployed within the proposed marine park under this Project as an enhancement measure for the marine habitats. This enhancement feature would bring positive impacts to the previously identified important spawning and nursery ground for fisheries resources.  Release of Fish Fry at Artificial Reefs  Release of fish fry has been proposed under this Project. The proposed deployment of ARs within the proposed marine park would provide shelter and nursery ground for the released fish fry. The frequency and quantity of fry to be released should be agreed by AFCD.	Within the proposed marine park in the waters between Soko Islands and Shek Kwu Chau	, ,	*		•		EIAO-TM	N/A

^{*} Des - Design, C - Construction, O - Operation, and Dec - Decommissioning

Integrated Waste Management Facilities, Phase 1

Table B.7 Implementation Schedule for Landscape and Visual Measures for the IWMF at the artificial island near SKC

Table B.7	Environmental Protection  Measures / Mitigation Measures		Implementation				Stages*	Relevant Legislation and Guidelines	Implementation Status and Remarks
EIA Ref		Location / Timing	Agent	Des	С	0	Dec		
S10b.10 MLVC- 01	Grass-hydroseeded bare soil surface and stock pile area	Work site / During construction phase	Contractor		✓				N/A
S10b.10 MLVC-02	<ol> <li>Landscape Design</li> <li>Early planting using fast grow trees and tall shrubs at strategic locations within site as buffer to block view corridors to the site from the VSRs, and to locally screen haul roads, excavation works and site preparation works.</li> <li>Use of tree species of dense tree crown to serve as visual barrier.</li> <li>Hard and soft landscape treatment (e.g. trees and shrubs) of open areas within development to provide a background for the outdoor containers from open view, shade and shelter, and a green appearance from surrounding viewpoints.</li> <li>Planting strip along the periphery of the project site.</li> <li>Selected tree species suitable for the coastal condition.</li> </ol>	Work site / During design & construction phases	Contractor		<b>~</b>				N/A

	Environmental Protection Measures / Mitigation Measures		Implementation	Implem	nent	ation	Stages*	Relevant Legislation and Guidelines	Implementation Status and Remarks
EIA Ref		Location / Timing	Agent	Des	O	0	Dec		
S10b.10 MLVC-03	Adoption of Natural Features of the Existing Shoreline  1) Use of boulders in different sizes and with the similar textures of the existing rocky shores for the construction of breakwater and artificial shoreline in orde to blend into the existing natural shoreline.		Contractor		<b>√</b>				N/A
	<ol> <li>Use of cellular cofferdam together with the natural boulders to form a curvature shoreline for the reclamation area to ech with the natural shoreline of SKC.</li> </ol>	е							
S10b.10 MLVC-04	Greening Design (Rooftop & Vertical Greening  1) Implementation of rooftop and vertice greening (vertical building envelope) along the periphery of each building block increase the amenity value of the work, moderate temperature extremed and enhance building energy performance. The greening appearance of the building shall enhance its visue harmony with the natural surroundings as well as reduce the apparent visual mass of the structure.	During design & construction phases phases phases phases	Contractor	<b>✓</b>	<b>&gt;</b>				N/A
	Sufficient space between concrete enclosure and stack to minimize heat transfer.								
	Introduction of landscape decks at the stack to further enhance the overall natural and green concept unique for this site.								

	Environmental Protection Measures / Mitigation Measures		Implementation	Imple	ment	ation	Stages*	Relevant Legislation and Guidelines	Implementation Status and Remarks																									
EIA Ref		Location / Timing	Agent	Des	С	0	Dec																											
S10b.10 MVC-01	Visual Mitigation and Aesthetic Design	Structures in IWMF /	Contractor	<b>✓</b>	✓				N/A																									
WIVC-01	Use of natural materials with recessive color to minimize the bulkiness of the building.	During design & constructio n phases																																
	<ol> <li>Adoption of innovative aesthetic design to the chimney to minimize or visually mitigate the massing of the chimney so as to reduce its visual impact to the surroundings.</li> </ol>		n phases	n phases	n phases	n phases	n phases	n phases	n phases																									
	<ol> <li>Color of the chimney in a gradual changing manner to match with the color of the sky.</li> </ol>																																	
	<ol> <li>Provision of observation deck for public enjoyment at the top of the chimney to diminish the feeling of chimney.</li> </ol>																																	
	5) Provision of sky gardens between the two stacks to allow additional greening for enhancing the aesthetic quality.  Maintenance access (elevator and staircase) from the ground floor to the sky gardens will be provided to allow maintenance of the sky gardens.																																	
	<ol> <li>Integration of the visitor's walkway with different material façade design of incinerator plant to enhance the aesthetic quality.</li> </ol>	naterial façade design of																																
S10b.10 MVC-02	Control of the security floodlight for construction areas at night to avoid excessive glare to the surrounding receiver.	Work site / During construction phase	Contractor		✓				Implemented																									

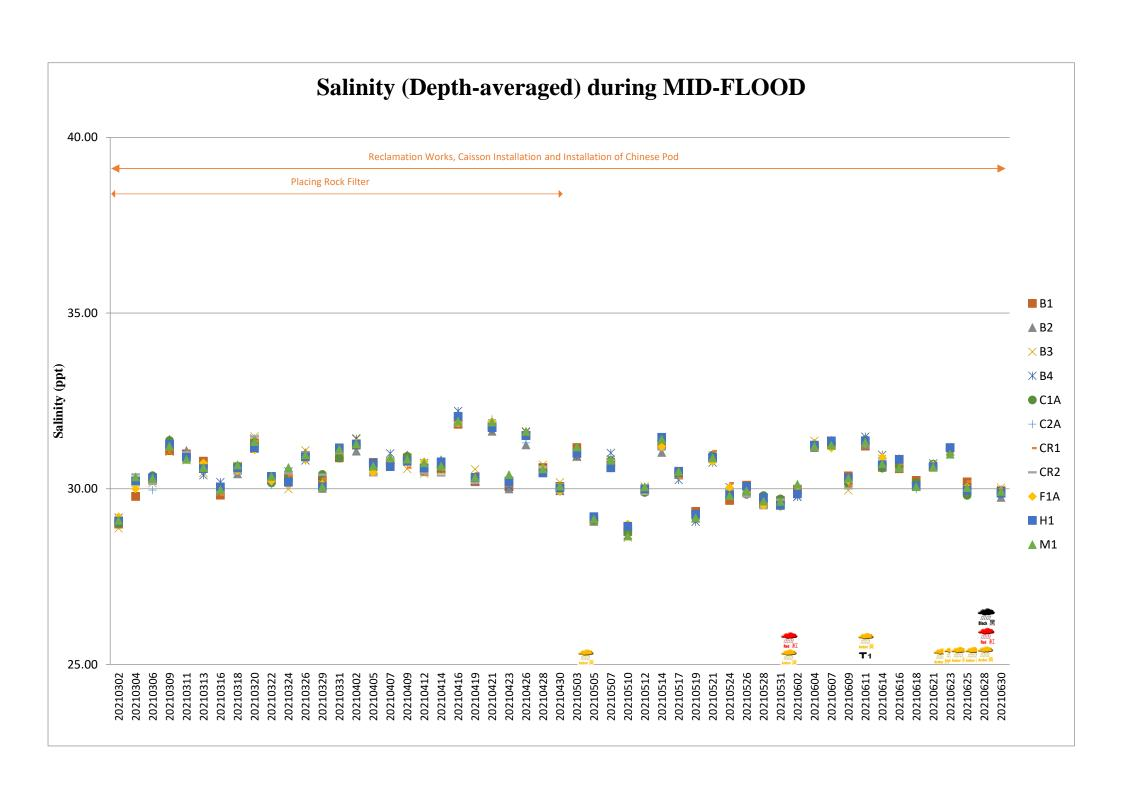
	Environmental Protection Measures / Mitigation Measures		Implementation	Imple	ment	ation	Stages*	Relevant Legislation and Guidelines	Implementation Status and Remarks
EIA Ref		Location / Timing	Agent	Des	C	0	Dec		
S10b.10 MVC-03	Optimization of the construction sequence and construction programme to minimize the duration of impact.	Work site / During design & construction phases	Contractor	<b>✓</b>	<b>✓</b>				Implemented
S10b.10 MVC-04	Storage of the backfilling materials for site formation & construction materials / wastes on site at a maximum height of 2m, covered with an impermeable material of visually unobtrusive material (in earth tone).	Work site / During construction phase	Contractor		<b>✓</b>				N/A
S10b.10 MVC-05	Reduction of the number of construction traffic at the site to practical minimum.	Work site / During construction phase	Contractor		<b>✓</b>				Implemented
S10b.10 MLVO-01	Planting Maintenance  Provision of proper planting maintenance and replacement of defective plant species on the new planting areas to enhance aesthetic and landscape quality.	Project site / During Operation phase	Contractor			<b>&gt;</b>			N/A
S10b.10 MVO-01	Environmental Education Centre  Development of an Environmental Education Center, in which regular exhibitions and lectures to promote environmental awareness and waste reduction concept would be provided, as a part of the IWMF for the general public to alleviate negative public perceptions of the development.	Project site / During Operation phase	Contractor			<b>~</b>			N/A
S10b.10 MVO-02	Control of Light  Control the numbers of lights and their intensity to a level that is good enough to meet the safety requirements at night but not excessive.	Project site / During Operation phase	Contractor			✓			N/A

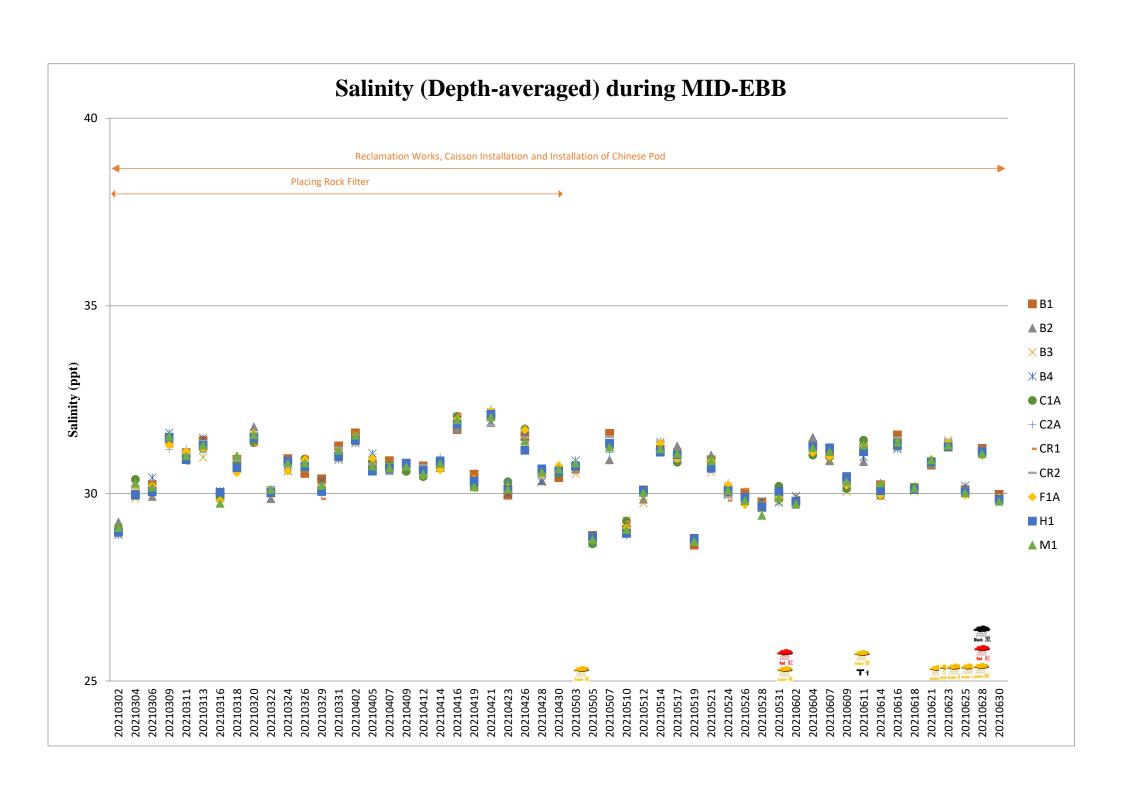
Integrated Waste Management Facilities, Phase 1

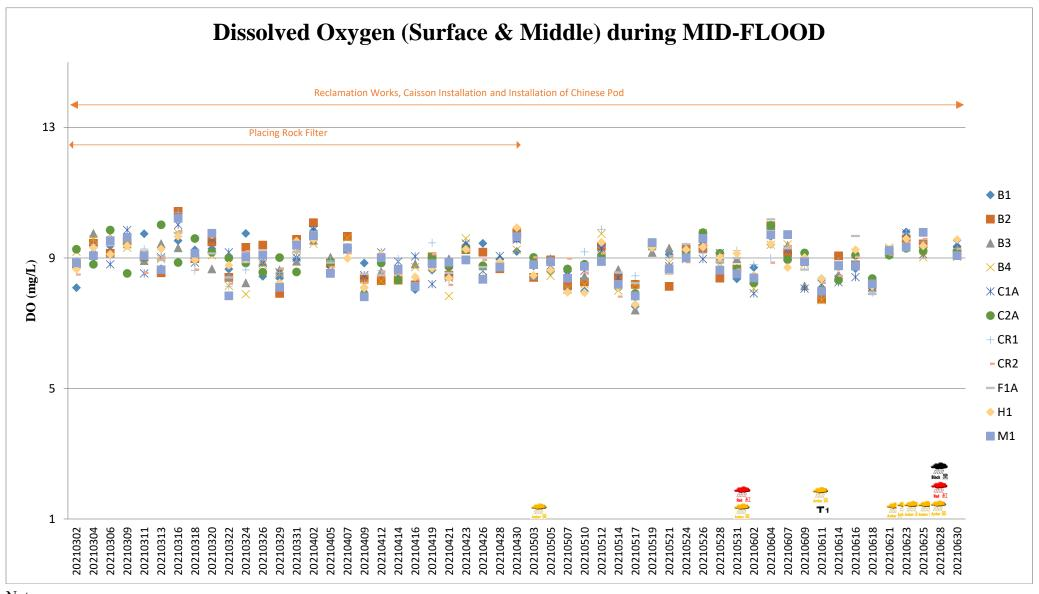
EIA Ref	Environmental Protection Measures / Mitigation Measures	Location / Timing	Implementation Agent	Implement Des C	ation 9	Stages* Dec	Relevant Legislation and Guidelines	Implementation Status and Remarks
S10b.10 MVO-03	Control of Operation Time	Project site / During	Contractor		✓			N/A
WIV & GO	Minimization of the frequency of waste transportation to practical minimum (e.g. limit the reception of MSW from 8 am to 8 pm)	Operation phase						

^{*} Des - Design, C - Construction, O - Operation, and Dec - Decommissioning

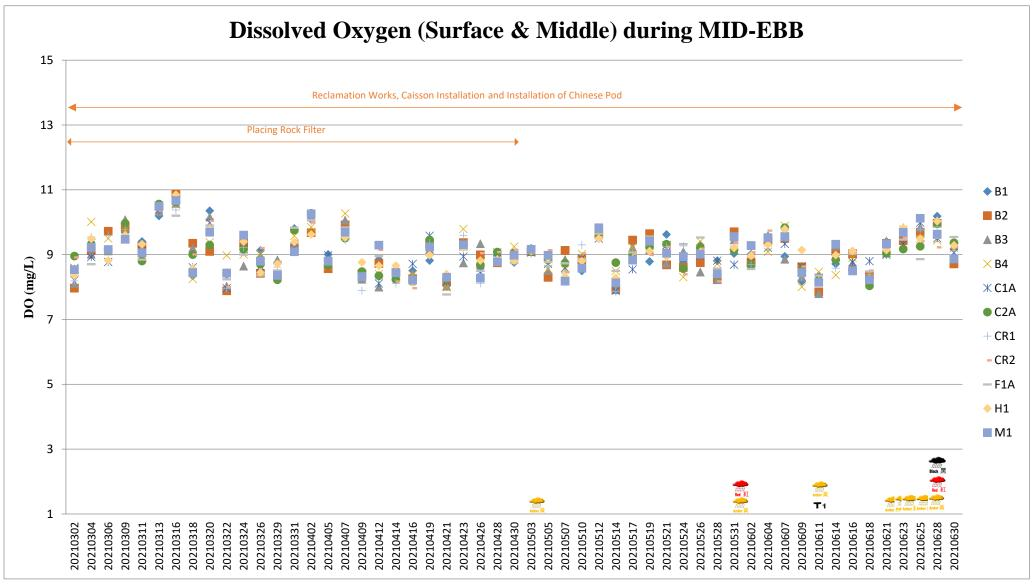
Contract No. EP/SP/66 Integrated Waste Mana	/12 gement Facilities, Phase 1	Keppel Seghers – Zhen Hua Joint Venture
Appendix C	Water Quality Monitor	ring Data Trending



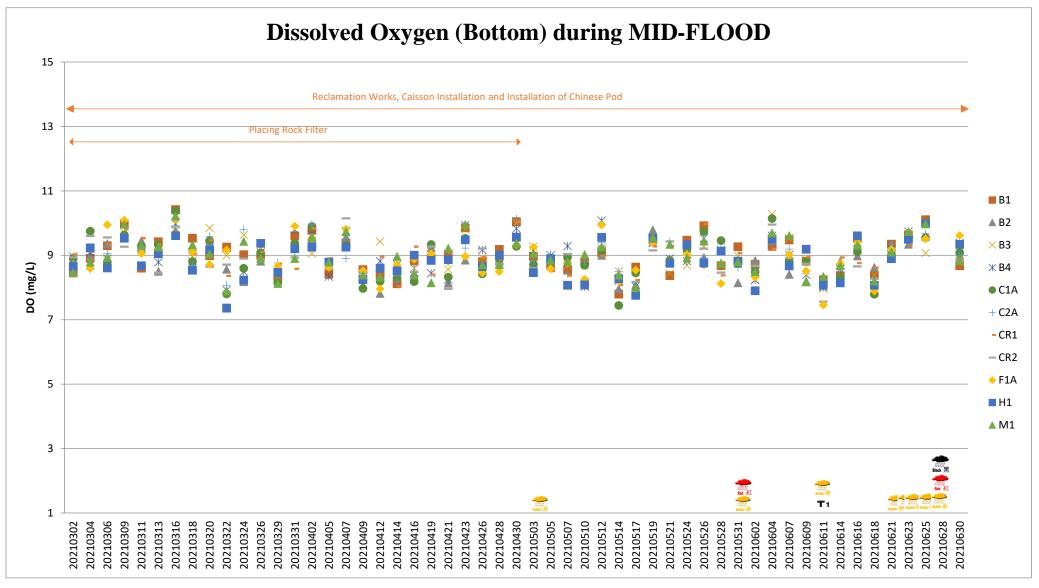




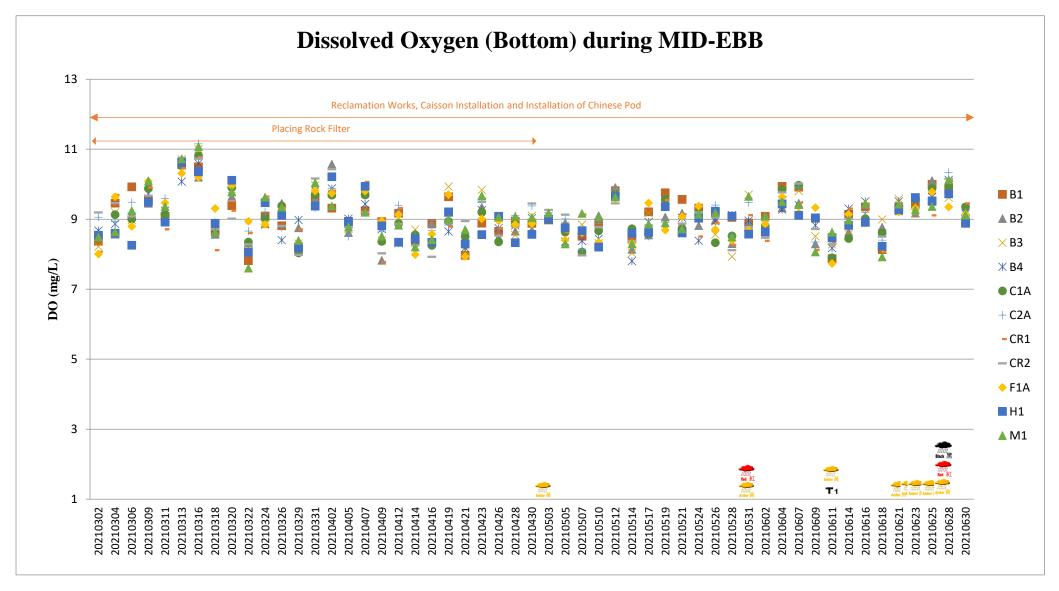
- 1. The Action and Limit Level of dissolved oxygen can be referred to **Table 2.3** of the quarterly EM&A report.
- 2. The contractor had queried the abnormal high concentration of DO in all water depths, in particular the water samples taken at bottom level, and for all monitoring stations in the last couple of months and there were no trends of decreasing DO levels with increasing temperature during June 2021.



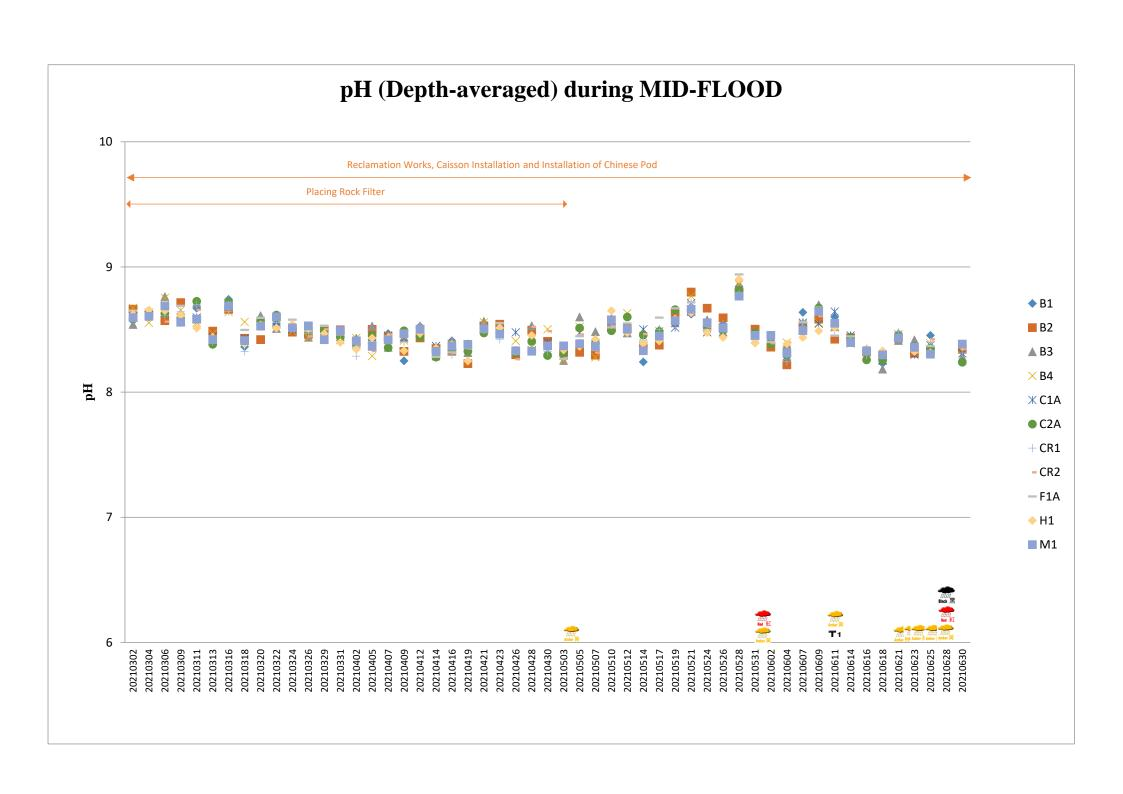
- 1. The Action and Limit Level of dissolved oxygen can be referred to **Table 2.3** of the quarterly EM&A report.
- 2. The contractor had queried the abnormal high concentration of DO in all water depths, in particular the water samples taken at bottom level, and for all monitoring stations in the last couple of months and there were no trends of decreasing DO levels with increasing temperature during June 2021.

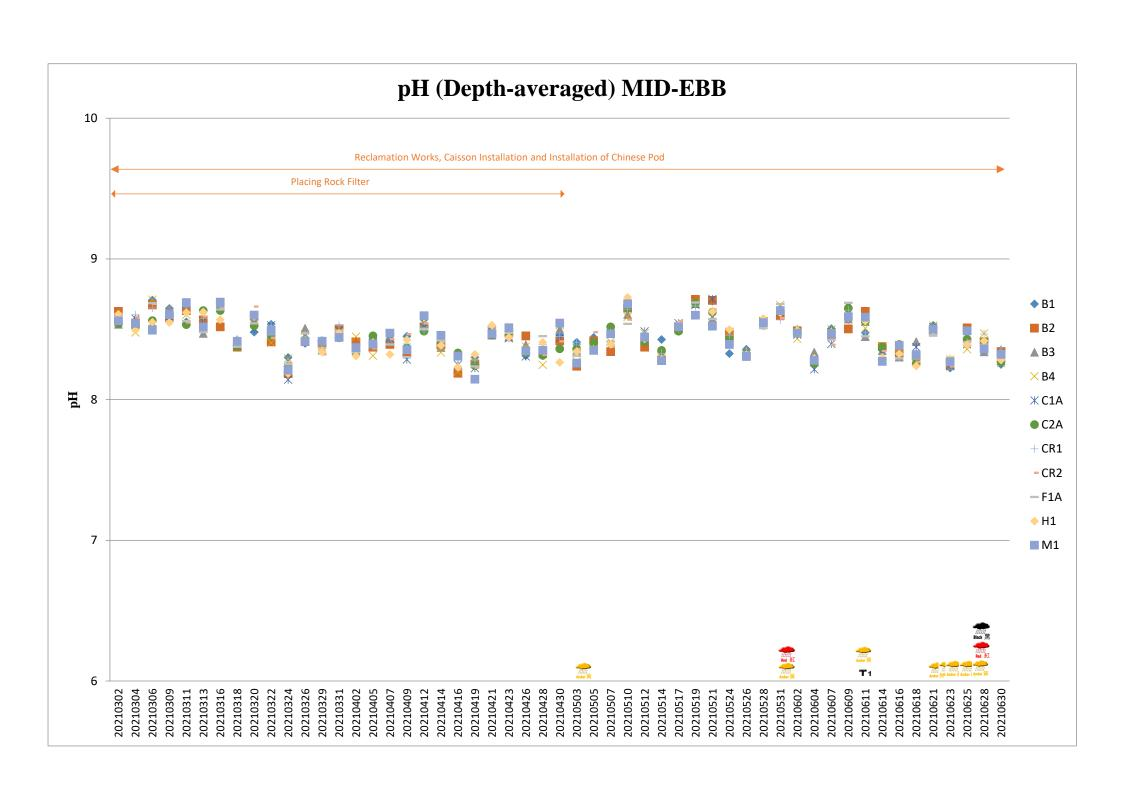


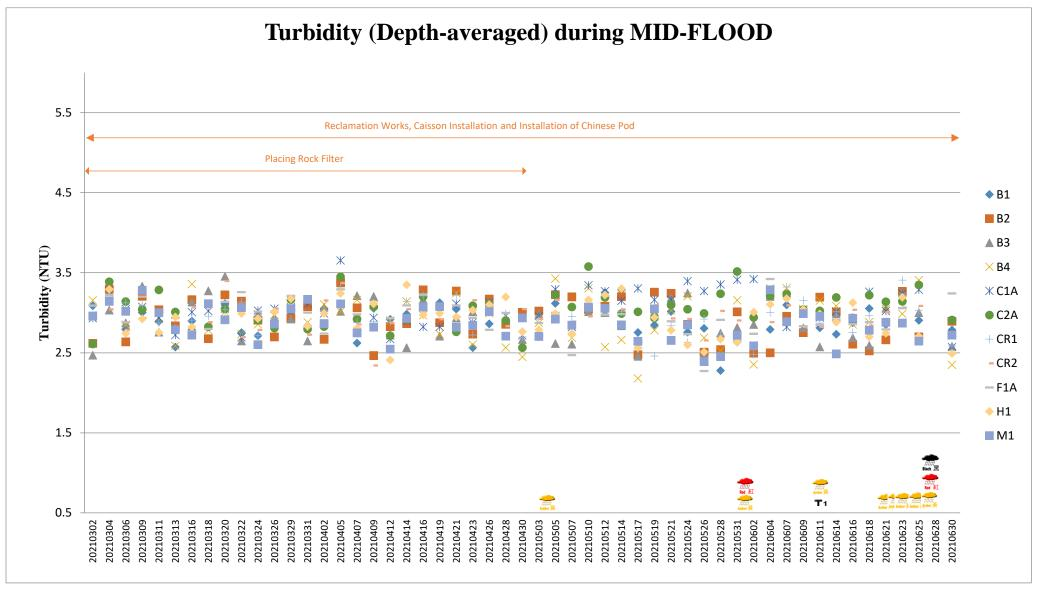
- 1. The Action and Limit Level of dissolved oxygen can be referred to **Table 2.3** of the quarterly EM&A report.
- 2. The contractor had queried the abnormal high concentration of DO in all water depths, in particular the water samples taken at bottom level, and for all monitoring stations in the last couple of months and there were no trends of decreasing DO levels with increasing temperature during June 2021.



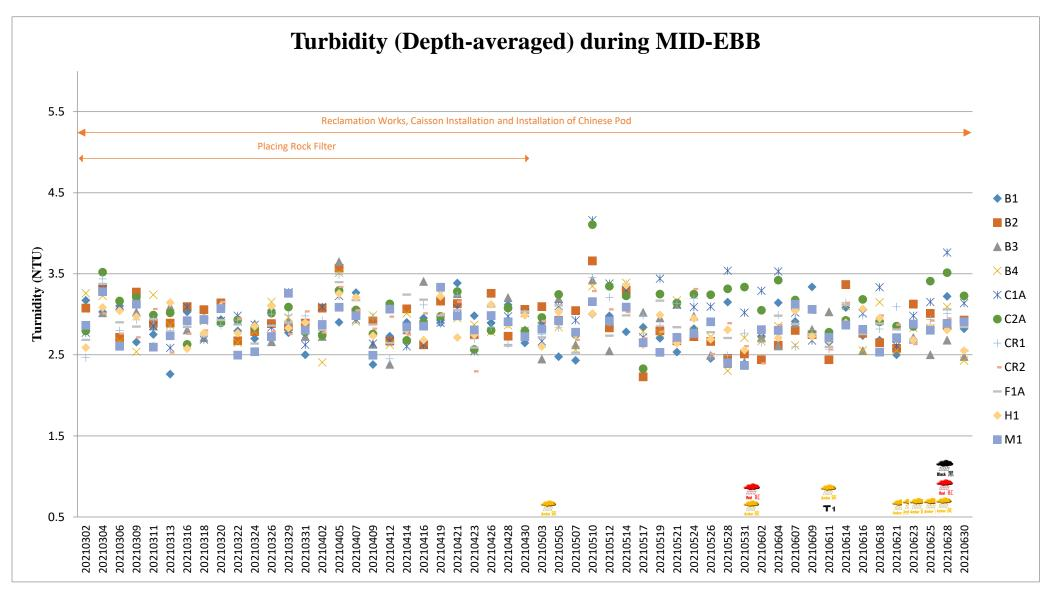
- 1. The Action and Limit Level of dissolved oxygen can be referred to **Table 2.3** of the quarterly EM&A report.
- 2. The contractor had queried the abnormal high concentration of DO in all water depths, in particular the water samples taken at bottom level, and for all monitoring stations in the last couple of months and there were no trends of decreasing DO levels with increasing temperature during June 2021.



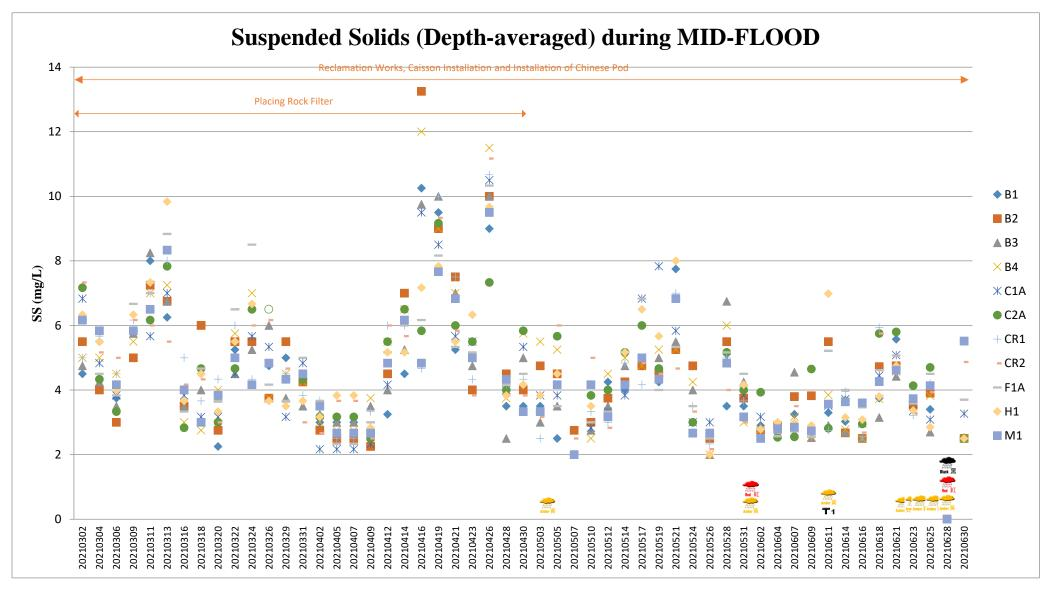




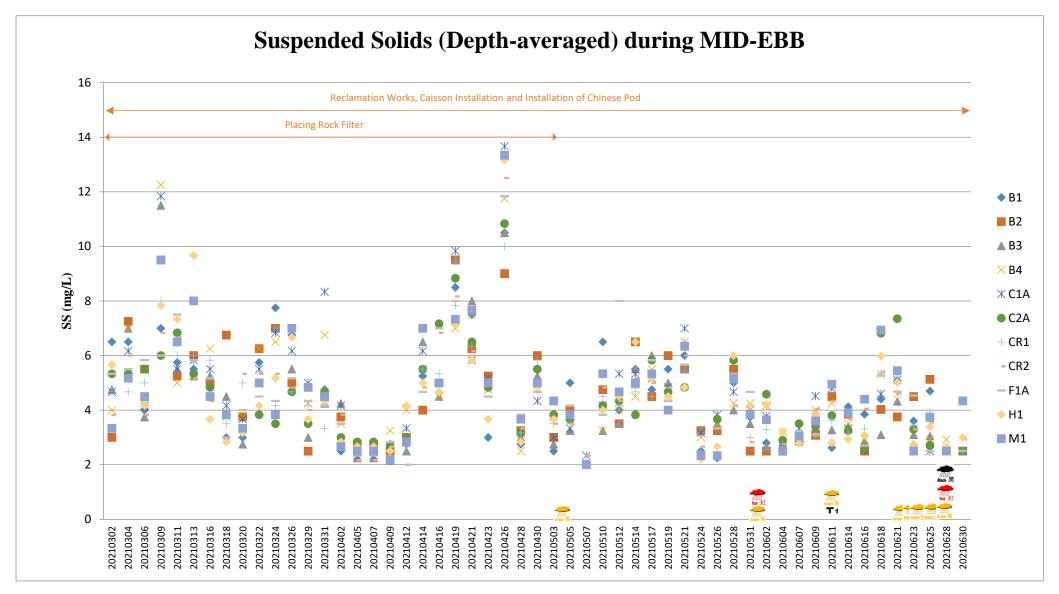
- 1. The Action and Limit Level of turbidity can be referred to **Table 2.3** of the quarterly EM&A report.
- 2. The contractor had queried the in-situ monitoring data for turbidity and the subsequent SS monitoring when comparing to on site photos taken during water samples on 28 June 2021.



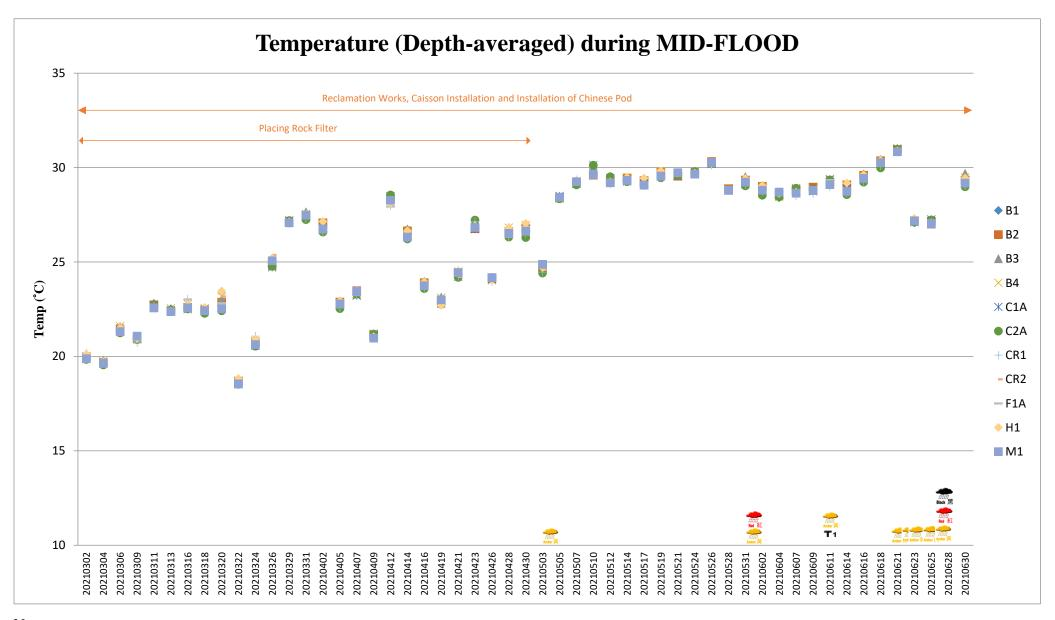
- 1. The Action and Limit Level of turbidity can be referred to **Table 2.3** of the quarterly EM&A report.
- 2. The contractor had queried the in-situ monitoring data for turbidity and the subsequent SS monitoring when comparing to on site photos taken during water samples on 28 June 2021.



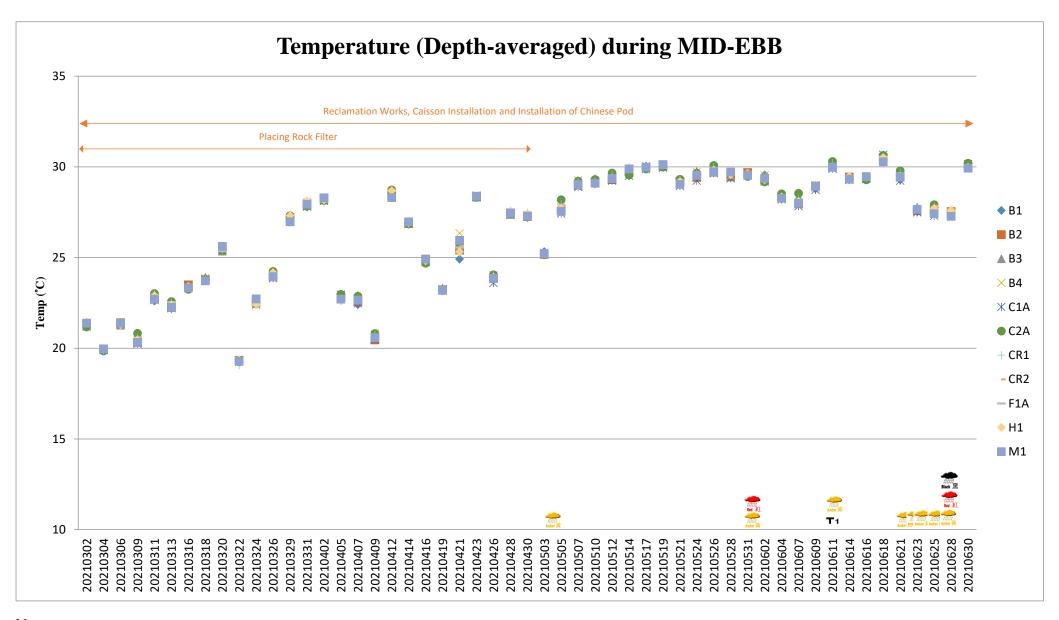
- 1. The Action and Limit Level of turbidity can be referred to **Table 2.3** of the quarterly EM&A report.
- 2. The contractor had queried the in-situ monitoring data for turbidity and the subsequent SS monitoring when comparing to on site photos taken during water samples on 28 June 2021.



- 1. The Action and Limit Level of turbidity can be referred to **Table 2.3** of the quarterly EM&A report.
- 2. The contractor had queried the in-situ monitoring data for turbidity and the subsequent SS monitoring when comparing to on site photos taken during water samples on 28 June 2021.

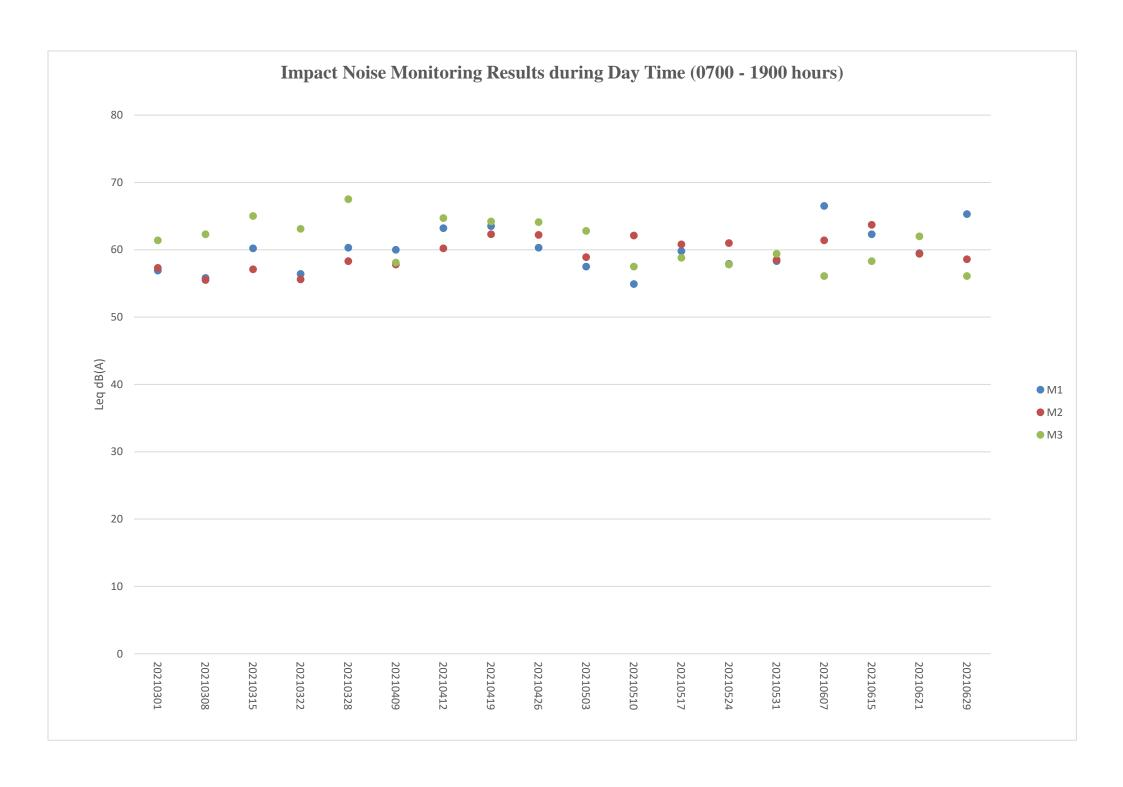


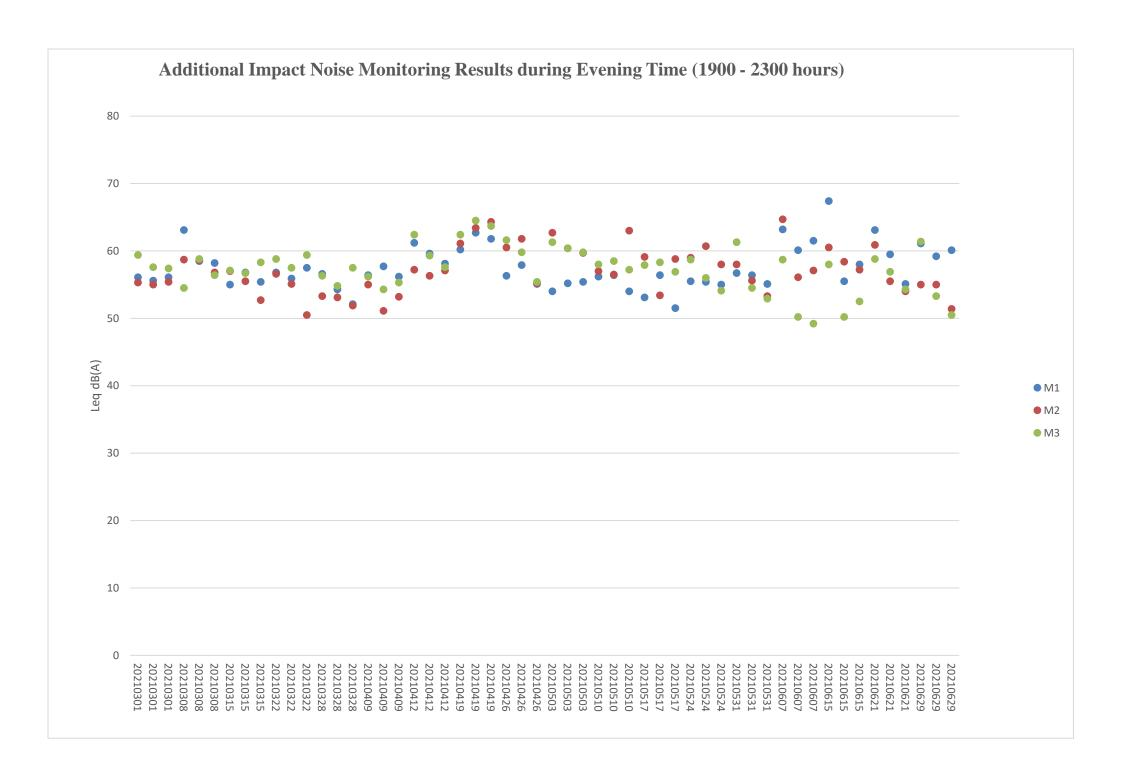
- 1. The Action and Limit Level of temperature can be referred to **Table 2.3** of the quarterly EM&A report.
- 2. The contractor had queried the abnormal fluctuation of seawater temperature during April 2021.

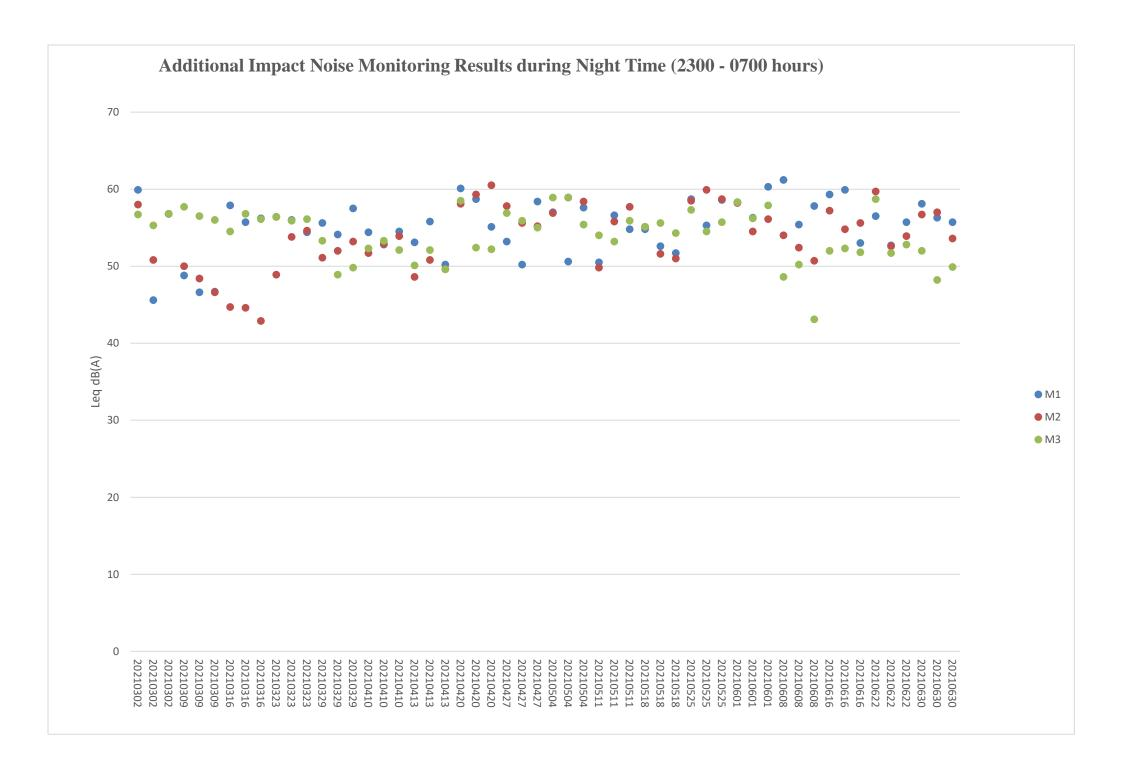


- 1. The Action and Limit Level of temperature can be referred to **Table 2.3** of the quarterly EM&A report.
- 2. The contractor had queried the abnormal fluctuation of seawater temperature during April 2021.

Contract No. EP/SP/66 Integrated Waste Mana	/12 gement Facilities, Phase 1	Keppel Seghers – Zhen Hua Joint Vent					
Appendix D	Noise Monitoring Data Tr	rending					







## Summary of the Construction Activities Undertaken during the Reporting Period

Location of works	Construction activities undertaken	Remarks on progress
Reclamation area	Placing Rock Filter	Completed
	Reclamation Works	On-going
	PVD Remedial Works	On-going
	Installation of Settlement Markers	On-going
Seawall portion	Installation of caisson	On-going
	Installation of Chinese Pod	On-going

Location: Shek Kwu Chau Treatment & Rehabilitation Centre Hostel 1 (M1 /

N_S1)

Monitoring date: 9, 12, 19, 26 April 2021 (Daytime)

9&10, 12&13, 19&20, 26&27 April 2021 (Evening & Night time)

Parameter :  $L_{eq 30min}$  (Daytime),  $L_{eq 5min}$  (Evening & Night time)

Noise source other than construction activities from

the Project:

Nil

Date	Start time		End time	Weather	$\begin{array}{c} L_{eq \; 30min}  dB(A)  / \\ L_{eq \; 5min}  dB(A) \end{array}$	Sound Level Meter Used	Calibrator Used
9 Apr 2021	16:00	-	16:30	Cloudy	60.0	XL2 (Serial No. A2A-13663-E0)	Pulsar 105 (No. 63705)
0.4	19:00	-	19:05		56.4	VI 2 (Carial Na	Dulson 105
9 Apr	20:00	-	20:05	Fine	57.7	XL2 (Serial No. A2A-13663-E0)	Pulsar 105
2021	21:00	-	21:05		56.2	A2A-13003-E0)	(No. 63705)
10 4	01:00	-	01:05		54.4	VI 2 (C: -1 N -	D-1 105
10 Apr 2021	03:00	-	03:05	Fine	52.8	XL2 (Serial No. A2A-13663-E0)	Pulsar 105 (No. 63705)
2021	05:00	-	05:05		54.5	A2A-13003-E0)	(No. 05/05)
12 Apr 2021	16:04	-	16:34	Cloudy	63.2	XL2 (Serial No. A2A-13663-E0)	Pulsar 105 (No. 63705)
12 4	19:04	-	19:09		61.2	VI 2 (Carial Na	Dulson 105
12 Apr	20:04	-	20:09	Fine	59.6	XL2 (Serial No. A2A-13663-E0)	Pulsar 105
2021	21:04	-	21:09		58.1	A2A-13003-E0)	(No. 63705)
12 4	01:04	-	01:09	Fine	53.1	VI 2 (Carial Na	Dulson 105
13 Apr 2021	03:04	-	03:09		55.8	XL2 (Serial No. A2A-13663-E0)	Pulsar 105 (No. 63705)
2021	05:04	-	05:09		50.2	<u> </u>	(10. 05/05)
19 Apr 2021	16:01	-	16:31	Cloudy	63.5	XL2 (Serial No. A2A-13663-E0)	Pulsar 105 (No. 63705)
10 100	19:01	-	19:06		60.2	VI 2 (Comical No.	Pulsar 105
19 Apr 2021	20:01	-	20:06	Fine	62.7	XL2 (Serial No. A2A-13663-E0)	(No. 63705)
2021	21:01	-	21:06		61.8	A2A-13003-E0)	(140. 03703)
20 1	01:01	-	01:06		60.1	VI 2 (Comical No.	Pulsar 105
20 Apr 2021	03:01	-	03:06	Fine	58.7	XL2 (Serial No. A2A-13663-E0)	(No. 63705)
2021	05:01	-	05:06		55.1	A2A-13003-E0)	(140. 05705)
26 Apr 2021	16:03	-	16:34	Cloudy	60.3	XL2 (Serial No. A2A-13663-E0)	Pulsar 105 (No. 63705)
26 1 22	19:03	-	19:08		56.3	VI 2 (Coriol No	Pulsar 105
26 Apr 2021	20:03	-	20:08	Fine	57.9	XL2 (Serial No. A2A-13663-E0)	(No. 63705)
2021	21:03	-	21:08		55.1	A2A-13003-EU)	(140. 03/03)

Date	Start time		End time	Weather	$\begin{array}{c} L_{eq~30min}dB(A)/\\ L_{eq~5min}dB(A) \end{array}$	Sound Level Meter Used	Calibrator Used
27 4	01:01	-	01:06		53.2	VI 2 (Carial Na	Dulaar 105
27 Apr 2021	03:01	-	03:06	Fine	50.2	XL2 (Serial No. A2A-13663-E0)	Pulsar 105 (No. 63705)
2021	05:01	-	05:06		58.4	A2A-13003-EU)	(10.05/05)

Location: Shek Kwu Chau Treatment & Rehabilitation Centre Hostel 1 (M1 /

N_S1)

Monitoring date: 3, 10, 17, 24 & 31 May 2021 (Daytime)

3&4, 10&11, 17&18, 24&25, 31 May 2021 & 1 June 2021 (Evening &

Night time)

Parameter: L_{eq 30min} (Daytime), L_{eq 5min} (Evening & Night time)

Noise source other than construction activities from

Nil

the Project:

Date	Start time		End time	Weather	$\begin{array}{c} L_{eq \; 30min}  dB(A)  / \\ L_{eq \; 5min}  dB(A) \end{array}$	Sound Level Meter Used	Calibrator Used
3 May 2021	16:02	-	16:32	Cloudy	57.5	XL2 (Serial No. A2A-13663-E0)	Pulsar 105 (No. 63705)
2 1/	19:02	-	19:07		54.0	VI 2 (C: -1 N -	D-1105
3 May	20:02	-	20:07	Fine	55.2	XL2 (Serial No.	Pulsar 105
2021	21:02	-	21:07		55.4	A2A-13663-E0)	(No. 63705)
4 Mari	01:02	-	01:07		57.0	VI 2 (Carial Na	Pulsar 105
4 May 2021	03:02	-	03:07	Fine	50.6	XL2 (Serial No. A2A-13663-E0)	(No. 63705)
2021	05:02	-	05:07		57.6	A2A-13003-E0)	(No. 03703)
10 May 2021	16:04	-	16:34	Sunny	54.9	XL2 (Serial No. A2A-13663-E0)	Pulsar 105 (No. 63705)
10 M	19:04	-	19:09		56.2	VI 2 (C - :: -1 N -	D-1 105
10 May 2021	20:04	-	20:09	Fine	56.4	XL2 (Serial No. A2A-13663-E0)	Pulsar 105
2021	21:04	-	21:09		54.0		(No. 63705)
11 May	01:04	-	01:09		50.5	VI 2 (Comical No.	Pulsar 105
2021	03:04	-	03:09		56.6	XL2 (Serial No. A2A-13663-E0)	(No. 63705)
2021	05:04	-	05:09		54.8	A2A-13003-E0)	(100. 03703)
17 May 2021	16:02	-	16:32	Sunny	59.8	XL2 (Serial No. A2A-13663-E0)	Pulsar 105 (No. 63705)
17 14	19:02	-	19:07		53.1	VI 2 (C - :: -1 N -	D-1 105
17 May 2021	20:02	-	20:07	Fine	56.4	XL2 (Serial No. A2A-13663-E0)	Pulsar 105 (No. 63705)
2021	21:02	-	21:07		51.5	A2A-13003-E0)	(10.05705)
10 Mar.	01:02	-	01:07		54.8	VI 2 (Carial Na	Dulson 105
18 May 2021	03:02	-	03:07	Fine	52.6	XL2 (Serial No. A2A-13663-E0)	Pulsar 105
2021	05:02	-	05:07		51.7	A2A-13003-EU)	(No. 63705)
24 May 2021	16:03	-	16:33	Cloudy	57.9	XL2 (Serial No. A2A-13663-E0)	Pulsar 105 (No. 63705)
24 Max	19:03	-	19:08		55.5	VI 2 (Comical Nic	Pulsar 105
24 May 2021	20:03	-	20:08	Fine	55.4	XL2 (Serial No. A2A-13663-E0)	(No. 63705)
2021	21:03	-	21:08		55.0	A2A-13003-E0)	(140. 03/03)

Date	Start time		End time	Weather	$\begin{array}{c} L_{eq~30min}dB(A)~/\\ L_{eq~5min}dB(A) \end{array}$	Sound Level Meter Used	Calibrator Used
25 M	01:03	-	01:08		58.7	VI 2 (Carial Na	Dulson 105
25 May 2021	03:03	-	03:08	Fine	55.3	XL2 (Serial No. A2A-13663-E0)	Pulsar 105
2021	05:03	-	05:08		58.6	A2A-13003-E0)	(No. 63705)
30 May	16:01	_	16:31	Cloudy	58.3	XL2 (Serial No.	Pulsar 105
2021	10.01	_	10.51	Cloudy	30.3	A2A-13663-E0)	(No. 63705)
30 May	19:01	-	19:06		56.7	XL2 (Serial No.	Pulsar 105
2021	20:01	-	20:06	Fine	56.4	A2A-13663-E0)	
2021	21:01	-	21:06		55.1	A2A-13003-E0)	(No. 63705)
1 June 2021	01:01	-	01:06		58.3	VI 2 (Comical No.	Dulaan 105
	03:01	-	03:06	Fine	56.3	XL2 (Serial No. A2A-13663-E0)	Pulsar 105
2021	05:01	-	05:06		60.3	A2A-13003-E0)	(No. 63705)

Location: Shek Kwu Chau Treatment & Rehabilitation Centre Hostel 1 (M1 /

N_S1)

Monitoring date: 7, 15, 21, 29 June 2021 (Daytime)

7&8, 15&16, 21&22, 29&30 June 2021 (Evening & Night time)

 $Parameter: \qquad \qquad L_{eq\;30min} \, (Daytime), L_{eq\;5min} \, (Evening\;\&\;Night\;time)$ 

Noise source other than construction activities from

Nil

the Project:

Date	Start time		End time	Weather	$\begin{array}{c} L_{eq~30min}dB(A)/\\ L_{eq~5min}dB(A) \end{array}$	Sound Level Meter Used	Calibrator Used
7 June 2021	16:01	-	16:31	Sunny	66.5	XL2 (Serial No. A2A-13663-E0)	Pulsar 105 (No. 63705)
19:01	19:01	-	19:06		63.2	VI 2 (C: -1 N -	D 1 105
7 June	20:01	-	20:06	Fine	60.1	XL2 (Serial No.	Pulsar 105
2021	21:01	-	21:06		61.5	A2A-13663-E0)	(No. 63705)
0.1	01:01	-	01:06		61.2	VI O (C ' 1 N	D 1 107
8 June	03:01	-	03:06	Fine	55.4	XL2 (Serial No.	Pulsar 105
2021	05:01	-	05:06		57.8	A2A-13663-E0)	(No. 63705)
15 June 2021	16:04	-	16:34	Cloudy	62.3	XL2 (Serial No. A2A-13548-E0)	Pulsar 105 (No. 63705)
15 June	19:04	-	19:09		67.4	VI 2 (Comical No.	Pulsar 105
2021	20:04	-	20:09	Fine	55.5	XL2 (Serial No. A2A-13548-E0)	(No. 63705)
2021	21:04	-	21:09		58.0	A2A-13346-EU)	(No. 03703)
16 I	01:04	-	01:09		59.3	VI 2 (Carial Na	Pulsar 105
16 June 2021	03:04	-	03:09	Fine	59.9	XL2 (Serial No. A2A-13548-E0)	(No. 63705)
2021	05:04	-	05:09		53.0	A2A-13346-EU)	, ,
21 June 2021	16:00	-	16:30	Cloudy	59.5	XL2 (Serial No. A2A-13548-E0)	Pulsar 105 (No. 63705)
21 June	19:00	-	19:05		63.1	VI 2 (Comical No.	Pulsar 105
2021	20:00	-	20:05	Fine	59.5	XL2 (Serial No. A2A-13548-E0)	(No. 63705)
2021	21:00	-	21:05		55.1	A2A-13346-E0)	(140. 03703)
22 June	01:00	-	01:05		56.5	XL2 (Serial No.	Pulsar 105
22 June 2021	03:00	-	03:05	Fine	52.7	`	(No. 63705)
2021	05:00	-	05:05		55.7	A2A-13548-E0)	(10. 03703)
29 June 2021	16:03	-	16:33	Cloudy	65.3	XL2 (Serial No. A2A-13548-E0)	Pulsar 105 (No. 63705)
20 Iuma	19:03	-	19:08		61.1	VI 2 (Comiol No	Dulgon 105
29 June 2021	20:03	-	20:08	Fine	59.2	XL2 (Serial No. A2A-13548-E0)	Pulsar 105
2021	21:03	-	21:08		60.1	A2A-13340-EU)	(No. 63705)

Date	Start time		End time	Weather	$\begin{array}{c} L_{eq \; 30min}  dB(A) \: / \\ L_{eq \; 5min}  dB(A) \end{array}$	Sound Level Meter Used	Calibrator Used
20 I	01:03	-	01:08		58.1	VI 2 (Carial Na	Dulson 105
30 June	03:03	-	03:08	Fine	56.3	XL2 (Serial No.	Pulsar 105
2021	05:03	-	05:08		55.7	A2A-13548-E0)	(No. 63705)

Location: Shek Kwu Chau Treatment & Rehabilitation Centre Hostel 2 (M2 /

N_S2)

Monitoring date: 9, 12, 19, 26 April 2021 (Daytime)

9&10, 12&13, 19&20, 26&27 April 2021 (Evening & Night time)

 $Parameter: \qquad \qquad L_{eq\;30min} \, (Daytime), L_{eq\;5min} \, (Evening\;\&\;Night\;time)$ 

Noise source other than construction activities from

the Project:

Nil

Date	Start time		End time	Weather	$\begin{array}{c} L_{eq \; 30min}  dB(A) \; / \\ L_{eq \; 5min}  dB(A) \end{array}$	Sound Level Meter Used	Calibrator Used
9 Apr 2021	16:00	-	16:30	Cloudy	57.8	SVAN 971 (Serial No. 96062)	Pulsar 105 (No. 63705)
() A nr	19:00	-	19:05		55.0	CVAN 071 (Comic)	Pulsar 105
9 Apr 2021	20:00	-	20:05	Fine	51.1	SVAN 971 (Serial No. 96062)	(No. 63705)
2021	21:00	-	21:05		53.2	No. 90002)	(NO. 03703)
10 4	01:00	-	01:05		51.7	CVAN 071 (Carial	Pulsar 105
10 Apr 2021	03:00	-	03:05	Fine	52.9	SVAN 971 (Serial No. 96062)	
2021	05:00	-	05:05		53.9	1NO. 90002)	(No. 63705)
12 Apr 2021	16:04	-	16:34	Cloudy	60.2	SVAN 971 (Serial No. 96062)	Pulsar 105 (No. 63705)
10 4	19:04	-	19:09		57.2	CVANIO71 (Carial	D-1105
12 Apr 2021	20:04	-	20:09	Fine	56.3	SVAN 971 (Serial	Pulsar 105 (No. 63705)
2021	21:04	-	21:09		57.1	No. 96062)	(140. 03/03)
12 4	01:04	-	01:09	48.6	48.6	CVAN 071 (Carial	Pulsar 105
13 Apr 2021	03:04	-	03:09	Fine	50.8	SVAN 971 (Serial No. 96062)	(No. 63705)
2021	05:04	-	05:09		49.6	No. 90002)	
19 Apr 2021	16:01	-	16:31	Cloudy	62.3	SVAN 971 (Serial No. 96062)	Pulsar 105 (No. 63705)
10 Apr	19:01	-	19:06		61.1	SVAN 971 (Serial	Pulsar 105
19 Apr 2021	20:01	-	20:06	Fine	63.4	No. 96062)	(No. 63705)
2021	21:01	-	21:06		64.3	140. 90002)	(140. 03703)
20 1	01:01	-	01:06		58.1	CVAN 071 (Comic)	Pulsar 105
20 Apr 2021	03:01	-	03:06	Fine	59.3	SVAN 971 (Serial No. 96062)	(No. 63705)
2021	05:01	-	05:06		60.5	140. 90002)	(140. 03703)
26 Apr 2021	16:03	-	16:34	Cloudy	62.2	SVAN 971 (Serial No. 96062)	Pulsar 105 (No. 63705)
26 1 22	19:03	-	19:08		60.5	SVAN 071 (Social	Pulsar 105
26 Apr 2021	20:03	-	20:08	Fine	61.8	SVAN 971 (Serial No. 96062)	(No. 63705)
2021	21:03	-	21:08		55.2	140. 30002)	(110. 03/03)

Date	Start time		End time	Weather	$\begin{array}{c} L_{eq \; 30min}  dB(A) \; / \\ L_{eq \; 5min}  dB(A) \end{array}$	Sound Level Meter Used	Calibrator Used
27 4	01:01	-	01:06		57.8	CV/ANI 071 (C:-1	D-1 105
27 Apr 2021	03:01	-	03:06	Fine	55.6	SVAN 971 (Serial	Pulsar 105
2021	05:01	-	05:06		55.2	No. 96062)	(No. 63705)

Location: Shek Kwu Chau Treatment & Rehabilitation Centre Hostel 2 (M2 /

N_S2)

Monitoring date: 3, 10, 17, 24 & 31 May 2021 (Daytime)

3&4, 10&11, 17&18, 24&25, 31 May 2021 & 1 June 2021 (Evening &

Night time)

Parameter: L_{eq 30min} (Daytime), L_{eq 5min} (Evening & Night time)

Noise source other than construction activities from

Air-conditioner

the Project:

Date	Start time		End time	Weather	$\begin{array}{c} L_{eq \ 30min}  dB(A) \ / \\ L_{eq \ 5min}  dB(A) \end{array}$	Sound Level Meter Used	Calibrator Used
3 May 2021	16:02	-	16:32	Cloudy	58.9	SVAN 971 (Serial No. 96062)	Pulsar 105 (No. 63705)
2.14	19:02	-	19:07		62.7	GV/AN 071 (C : 1	D 1 107
3 May 2021	20:02	-	20:07	Fine	60.4	SVAN 971 (Serial	Pulsar 105
2021	21:02 -	-	21:07		59.7	No. 96062)	(No. 63705)
4 Mari	01:02	-	01:07		56.9	CVAN 071 (Carial	Pulsar 105
4 May 2021	03:02	-	03:07	Fine	58.9	SVAN 971 (Serial No. 96062)	(No. 63705)
2021	05:02	1	05:07		58.4	No. 90002)	(10. 03/03)
10 May 2021	16:02	1	16:32	Sunny	62.1	SVAN 971 (Serial No. 96062)	Pulsar 105 (No. 63705)
10.14	19:02	-	19:07		57.0	GY/AN/071 (C : 1	D 1 105
10 May 2021	20:02	-	20:07	Fine	56.5	SVAN 971 (Serial	Pulsar 105
2021	21:02	-	21:07		63.0	No. 96062)	(No. 63705)
11 Mov	01:02	-	01:07		49.8	SVAN 971 (Serial	Pulsar 105
11 May 2021	03:02	-	03:07	Fine	55.8	No. 96062)	(No. 63705)
2021	05:02	-	05:07		57.7	No. 90002)	(140. 03703)
17 May 2021	16:04	-	16:34	Sunny	60.8	SVAN 971 (Serial No. 96062)	Pulsar 105 (No. 63705)
17 Mar.	19:04	-	19:09		59.1	CVANIO71 (Cario1	Dulaar 105
17 May 2021	20:04	-	20:09	Fine	53.4	SVAN 971 (Serial No. 96062)	Pulsar 105 (No. 63705)
2021	21:04	-	21:09		58.8	No. 90002)	(10. 03703)
10 More	01:04	-	01:09		55.1	SVAN 971 (Serial	Pulsar 105
18 May 2021	03:04	ı	03:09	Fine	51.6	`	(No. 63705)
2021	05:04	ı	05:09		51.0	No. 96062)	(100. 03703)
24 May 2021	16:02	-	16:32	Cloudy	61.0	SVAN 971 (Serial No. 96062)	Pulsar 105 (No. 63705)
24 Moss	19:02	-	19:07		59.0	CVANIO71 (Comic)	Pulsar 105
24 May 2021	20:02	-	20:07	Fine	60.7	SVAN 971 (Serial No. 96062)	(No. 63705)
2021	21:02	-	21:07		58.0	110. 70002)	(110. 05/05)

Date	Start time		End time	Weather	$\begin{array}{c} L_{eq~30min}dB(A)/\\ L_{eq~5min}dB(A) \end{array}$	Sound Level Meter Used	Calibrator Used
25.14	01:02	-	01:07		58.5	CVANIO71 (Cario1	Dulson 105
25 May 2021	03:02	-	03:07	Fine	59.9	SVAN 971 (Serial No. 96062)	Pulsar 105
2021	05:02	-	05:07		58.7	No. 90002)	(No. 63705)
30 May	16:04	-	16:34	Cloudy	58.5	SVAN 971 (Serial	Pulsar 105
2021	10.04	_	10.54	Cloudy	36.3	No. 96062)	(No. 63705)
30 May	19:04	-	19:09		58.0	SVAN 971 (Serial	Pulsar 105
2021	20:04	-	20:09	Fine	55.6	No. 96062)	
2021	21:04	-	21:09		53.3	110. 90002)	(No. 63705)
1 June 2021	01:04	-	01:09		58.2	SVAN 971 (Serial No. 96062)	Pulsar 105
	03:04	-	03:09	Fine	54.5		
2021	05:04	-	05:09		56.1	1NO. 90002)	(No. 63705)

Location: Shek Kwu Chau Treatment & Rehabilitation Centre Hostel 2 (M2 /

N_S2)

Monitoring date: 7, 15, 21, 29 June 2021 (Daytime)

7&8, 15&16, 21&22, 29&30 June 2021 (Evening & Night time)

 $Parameter: \qquad \qquad L_{eq\;30min} \, (Daytime), L_{eq\;5min} \, (Evening\;\&\;Night\;time)$ 

Noise source other than construction activities from

Nil

the Project:

Date	Start time		End time	Weather	$\begin{array}{c} L_{eq \ 30min}  dB(A) \ / \\ L_{eq \ 5min}  dB(A) \end{array}$	Sound Level Meter Used	Calibrator Used
7 June 2021	16:05	-	16:35	Sunny	61.4	SVAN 971 (Serial No. 96062)	Pulsar 105 (No. 63705)
19:05	19:05	-	19:10		64.7	CV/AN 071 (C : 1	D 1 107
7 June 2021	20:05	-	20:10	Fine	56.1	SVAN 971 (Serial	Pulsar 105
2021	21:05	-	21:10		57.1	No. 96062)	(No. 63705)
0.1	01:05	-	01:10		54.0	CVANIO71 (Carial	D-1105
8 June 2021	03:05	-	03:10	Fine	52.4	SVAN 971 (Serial No. 96062)	Pulsar 105
2021	05:05	-	05:10		50.7	1NO. 90002)	(No. 63705)
15 June 2021	16:02	-	16:32	Cloudy	63.7	SVAN 971 (Serial No. 96062)	Pulsar 105 (No. 63705)
1 <i>5</i> Tum a	19:02	-	19:07		60.5	CVAN 071 (Carial	Pulsar 105
15 June 2021	20:02	-	20:07	Fine	58.4	SVAN 971 (Serial No. 96062)	(No. 63705)
2021	21:02	-	21:07		57.2	No. 90002)	(No. 05/05)
16 June	01:02	-	01:07		57.2	CVAN 071 (Carial	Pulsar 105
2021	03:02	-	03:07	Fine	54.8	SVAN 971 (Serial No. 96062)	(No. 63705)
2021	05:02	-	05:07		55.6	No. 90002)	, ,
21 June 2021	16:03	-	16:33	Cloudy	59.4	SVAN 971 (Serial No. 96062)	Pulsar 105 (No. 63705)
21 I	19:03	-	19:08		60.9	CVAN 071 (Carial	Dulaar 105
21 June 2021	20:03	-	20:08	Fine	55.5	SVAN 971 (Serial	Pulsar 105
2021	21:03	-	21:08		54.0	No. 96062)	(No. 63705)
22 I	01:03	-	01:08		59.7	CVANIO71 (Carial	Dulaar 105
22 June 2021	03:03	-	03:08	Fine	52.6	SVAN 971 (Serial	Pulsar 105
2021	05:03	-	05:08		53.9	No. 96062)	(No. 63705)
29 June 2021	16:03	-	16:33	Cloudy	58.6	SVAN 971 (Serial No. 96062)	Pulsar 105 (No. 63705)
20 I	19:03	-	19:08		55.0	CVANIO71 (Comical	
29 June 2021	20:03	-	20:08	Fine	55.0	SVAN 971 (Serial	Pulsar 105
2021	21:03	-	21:08		51.4	No. 96062)	(No. 63705)

Date	Start time		End time	Weather	$\begin{array}{c} L_{eq \; 30min}  dB(A) \; / \\ L_{eq \; 5min}  dB(A) \end{array}$	Sound Level Meter Used	Calibrator Used
20 I	01:03	-	01:08		56.7	CVAN 071 (Carial	Dulaar 105
30 June 2021	03:03	-	03:08	Fine	57.0	SVAN 971 (Serial	Pulsar 105
2021	05:03	-	05:08		53.6	No. 96062)	(No. 63705)

Location: Shek Kwu Chau Treatment & Rehabilitation Centre Hostel 3 (M3 /

N_S3)

Monitoring date: 9, 12, 19, 26 April 2021 (Daytime)

9&10, 12&13, 19&20, 26&27 April 2021 (Evening & Night time)

 $Parameter: \qquad \qquad L_{eq\;30min} \, (Daytime), L_{eq\;5min} \, (Evening\;\&\;Night\;time)$ 

Noise source other than construction activities from

the Project:

Nil

Date	Start time		End time	Weather	$\begin{array}{c} L_{eq~30min}dB(A)/\\ L_{eq~5min}dB(A) \end{array}$	Sound Level Meter Used	Calibrator Used	
9 Apr 2021	16:00	-	16:30	Sunny	58.1	SVAN 971 (Serial No. 96063)	Pulsar 105 (No. 63705)	
0.4	19:00	-	19:05		56.2	CVAN 071 (Carial	Dulaar 105	
9 Apr	20:00	-	20:05	Fine	54.3	SVAN 971 (Serial	Pulsar 105	
2021	21:00	-	21:05		55.3	No. 96063)	(No. 63705)	
10 4	01:00	-	01:05		52.3	CVANIO71 (Carial	Pulsar 105	
10 Apr 2021	03:00	-	03:05	Fine	53.3	SVAN 971 (Serial No. 96063)		
2021	05:00	-	05:05		52.1	No. 90003)	(No. 63705)	
12 Apr 2021	16:04	-	16:34	Fine	64.7	SVAN 971 (Serial No. 96063)	Pulsar 105 (No. 63705)	
12 4	19:04	-	19:09		62.4	CMANIO71 (Carial	D-1105	
12 Apr	20:04	-	20:09	Fine	59.3	SVAN 971 (Serial	Pulsar 105	
2021	21:04	-	21:09		57.6	No. 96063)	(No. 63705)	
12 4	01:04	-	01:09		50.1	CVAN 071 (Carial	Dulaan 105	
13 Apr 2021	03:04	-	03:09	Fine	52.1	SVAN 971 (Serial No. 96063)	Pulsar 105 (No. 63705)	
2021	05:04	-	05:09		49.6	No. 90003)	(NO. 05705)	
19 Apr 2021	16:01	-	16:31	Sunny	64.2	SVAN 971 (Serial No. 96063)	Pulsar 105 (No. 63705)	
10 100	19:01	-	19:06		62.4	CVAN 071 (Comic)	Pulsar 105	
19 Apr 2021	20:01	-	20:06	Fine	64.5	SVAN 971 (Serial No. 96063)	(No. 63705)	
2021	21:01	-	21:06		63.7	100. 90003)	(1NO. 03703)	
20. 4	01:01	-	01:06		58.5	CVAN 071 (Carial	Pulsar 105	
20 Apr 2021	03:01	-	03:06	Fine	52.4	SVAN 971 (Serial No. 96063)	(No. 63705)	
2021	05:01	-	05:06		52.2	110. 90003)	(110. 03/03)	
26 Apr 2021	16:03	-	16:34	Sunny	64.1	SVAN 971 (Serial No. 96063)	Pulsar 105 (No. 63705)	
26 1 22	19:03	-	19:08		61.6	SVAN 071 (Somiol	Pulsar 105	
26 Apr 2021	20:03	-	20:08	Fine	59.8	SVAN 971 (Serial No. 96063)		
2021	21:03	-	21:08		55.4	100. 90003)	(No. 63705)	

Date	Start time		End time	Weather	$\begin{array}{c} L_{eq~30min}dB(A)/\\ L_{eq~5min}dB(A) \end{array}$	Sound Level Meter Used	Calibrator Used
27 4	01:01	-	01:06		56.9	CVAN 071 (Cario)	Dulaar 105
27 Apr 2021	03:01	-	03:06	Fine	55.9	SVAN 971 (Serial No. 96063)	Pulsar 105 (No. 63705)
2021	05:01	-	05:06		55.0	110. 90003)	(100. 05/05)

Location: Shek Kwu Chau Treatment & Rehabilitation Centre Hostel 3 (M3 /

N_S3)

Monitoring date: 3, 10, 17, 24 & 31 May 2021 (Daytime)

3&4, 10&11, 17&18, 24&25, 31 May 2021 & 1 June 2021 (Evening &

Night time)

Parameter: L_{eq 30min} (Daytime), L_{eq 5min} (Evening & Night time)

Noise source other than construction activities from

Air-conditioner

the Project:

Date	Start time		End time	Weather	$\begin{array}{c} L_{eq \ 30min}  dB(A) \ / \\ L_{eq \ 5min}  dB(A) \end{array}$	Sound Level Meter Used	Calibrator Used	
3 May 2021	16:04	-	16:34	Cloudy	62.8	SVAN 971 (Serial No. 96063)	Pulsar 105 (No. 63705)	
2 M	19:04	-	19:09		61.3	CMANIO71 (Carial	D-1 105	
3 May 2021	20:04	-	20:09	Fine	60.4	SVAN 971 (Serial	Pulsar 105	
2021	21:04	-	21:09		59.8	No. 96063)	(No. 63705)	
4 Mari	01:04	-	01:09		58.9	CVAN 071 (Carial	Pulsar 105	
4 May 2021	03:04	-	03:09	Fine	58.9	SVAN 971 (Serial No. 96063)	(No. 63705)	
2021	05:04	-	05:09		55.4	No. 90003)	(100. 05/05)	
10 May 2021	16:03	-	16:33	Sunny	57.5	SVAN 971 (Serial No. 96063)	Pulsar 105 (No. 63705)	
10.14	19:03	-	19:08		58.0	GV/AN 071 /G : 1	D 1 107	
10 May	20:03	-	20:08	Fine	58.5	SVAN 971 (Serial	Pulsar 105	
2021	21:03	-	21:08		57.2	No. 96063)	(No. 63705)	
11 Mar.	01:03	-	01:08		54.0	CVAN 071 (Carial	Pulsar 105	
11 May 2021	03:03	-	03:08	Fine	53.2	SVAN 971 (Serial No. 96063)	(No. 63705)	
2021	05:03	-	05:08		55.9	No. 90003)	(100. 03703)	
17 May 2021	16:03	-	16:34	Sunny	58.8	SVAN 971 (Serial No. 96063)	Pulsar 105 (No. 63705)	
17.14	19:03	-	19:08		57.9	CVANIO71 (Carial	D-1 105	
17 May 2021	20:03	-	20:08	Fine	58.3	SVAN 971 (Serial	Pulsar 105	
2021	21:03	-	21:08		56.9	No. 96063)	(No. 63705)	
10 Mar.	01:03	-	01:08		55.1	CVAN 071 (Carial	Pulsar 105	
18 May 2021	03:03	-	03:08	Fine	55.6	SVAN 971 (Serial No. 96063)	(No. 63705)	
2021	05:03	-	05:08		54.3	No. 90003)	(100. 05/05)	
24 May 2021	16:03	-	16:33	Cloudy	57.8	SVAN 971 (Serial No. 96063)	Pulsar 105 (No. 63705)	
24 Moss	19:03	-	19:08		58.7	CVANIO71 (Comical	Pulsar 105	
24 May 2021	20:03	-	20:08	Fine	56.0	SVAN 971 (Serial No. 96063)	(No. 63705)	
2021	21:03	-	21:08		54.1	110. 90003)	(110. 05/05)	

Date	Start time		End time	Weather	$\begin{array}{c} L_{eq~30min}dB(A)/\\ L_{eq~5min}dB(A) \end{array}$	Sound Level Meter Used	Calibrator Used	
25 Mars	01:03	-	01:08		57.3	CVANIO71 (Cario1	Dulson 105	
25 May 2021	03:03	-	03:08	Fine	54.5	SVAN 971 (Serial No. 96063)	Pulsar 105 (No. 63705)	
2021	05:03	-	05:08		55.7	No. 90003)	(100. 05705)	
30 May	16:02	-	16:32	Cloudy	59.4	SVAN 971 (Serial	Pulsar 105	
2021		_	10.32	Cloudy	39.4	No. 96063)	(No. 63705)	
30 May	19:02	-	19:07		61.3	SVAN 971 (Serial	Pulsar 105	
2021	20:02	-	20:07	Fine	54.5	No. 96063)	(No. 63705)	
2021	21:02	-	21:07		52.9	140. 90003)	(140. 03703)	
1 Iuma	01:02	-	01:07		58.3	CVAN 071 (Comic)	Pulsar 105	
1 June 2021	03:02	-	03:07	Fine	56.2	SVAN 971 (Serial No. 96063)	(No. 63705)	
2021	05:02	-	05:07		57.9	110. 30003)	(140.03703)	

Location: Shek Kwu Chau Treatment & Rehabilitation Centre Hostel 3 (M3 /

N_S3)

Monitoring date: 7, 15, 21, 29 June 2021 (Daytime)

7&8, 15&16, 21&22, 29&30 June 2021 (Evening & Night time)

Parameter :  $L_{eq 30min}$  (Daytime),  $L_{eq 5min}$  (Evening & Night time)

Noise source other than construction activities from

Air-conditioner

the Project:

Date	Start time		End time	Weather	$\begin{array}{c} L_{eq \ 30min}  dB(A) \ / \\ L_{eq \ 5min}  dB(A) \end{array}$	Sound Level Meter Used	Calibrator Used	
7 June 2021	16:02	-	16:32	Sunny	56.1	SVAN 971 (Serial No. 96063)	Pulsar 105 (No. 63705)	
7.1	19:02	-	19:07		58.7	GV/AN 071 (C : 1	D 1 107	
7 June	20:02	-	20:07	Fine	50.2	SVAN 971 (Serial	Pulsar 105	
2021	21:02	-	21:07		49.2	No. 96063)	(No. 63705)	
0.1	01:02	-	01:07		48.6	GY/AN/07/1 /G : 1	D 1 107	
8 June	03:02	-	03:07	Fine	50.2	SVAN 971 (Serial	Pulsar 105	
2021	05:02	-	05:07		43.1	No. 96063)	(No. 63705)	
15 June 2021	16:01	-	16:31	Cloudy	58.3	SVAN 971 (Serial No. 96063)	Pulsar 105 (No. 63705)	
1 <i>6</i> I	19:01	-	19:06		58.0	CMANIO71 (Carial	D-1 105	
15 June 2021	20:01	-	20:06	Fine	50.2	SVAN 971 (Serial	Pulsar 105 (No. 63705)	
2021	21:01	-	21:06		52.5	No. 96063)	(110. 03/03)	
16 I	01:01	-	01:06		52.0	CVAN 071 (Carial	Pulsar 105	
16 June 2021	03:01	-	03:06	Fine	52.3	SVAN 971 (Serial No. 96063)	(No. 63705)	
2021	05:01	-	05:06		51.8	No. 90003)	(10. 03703)	
21 June 2021	16:02	-	16:32	Cloudy	62.0	SVAN 971 (Serial No. 96063)	Pulsar 105 (No. 63705)	
21 Iuma	19:02	-	19:07		58.8	CVAN 071 (Comic)	Pulsar 105	
21 June 2021	20:02	-	20:07	Fine	56.9	SVAN 971 (Serial No. 96063)	(No. 63705)	
2021	21:02	-	21:07		54.3	No. 90003)	(100. 03703)	
22 June	01:02	-	01:07		58.7	CVAN 071 (Comic)	Pulsar 105	
22 June 2021	03:02	-	03:07	Fine	51.7	SVAN 971 (Serial No. 96063)	(No. 63705)	
2021	05:02	-	05:07		52.8	No. 90003)	(100. 03703)	
29 June 2021	16:02	-	16:32	Cloudy	56.1	SVAN 971 (Serial No. 96063)	Pulsar 105 (No. 63705)	
29 June	19:02	-	19:07		61.4	SVAN 971 (Serial	Pulsar 105	
29 June 2021	20:02	-	20:07	Fine	53.3	No. 96063)	(No. 63705)	
2021	21:02	-	21:07		50.5	110. 30003)	(110. 03/03)	

Date	Start time		End time	Weather	$\begin{array}{c} L_{eq~30min}dB(A)/\\ L_{eq~5min}dB(A) \end{array}$	Sound Level Meter Used	Calibrator Used
20 I	01:02	-	01:07		52.0	CVAN 071 (Carial	Dulaan 105
30 June	03:02	-	03:07	Fine	48.2	SVAN 971 (Serial	Pulsar 105
2021	05:02	-	05:07		49.9	No. 96063)	(No. 63705)

Contract No. EP/SP/66 Integrated Waste Mana	/12 gement Facilities, Phase 1	Keppel Seghers – Zhen Hua Joint Venture
Appendix E	Waste Flow Table	





#### 2018 **Monthly Summary Waste Flow Table for** (year)

Project : In	ntegrated W	aste Manag	gement Faci	lities, Phas	e 1			Contract No.: EP/SP/66/12						
		Actual (	Quantities of	Inert C&D	Materials Ger	nerated Mon	thly			Actual	Quantities of	C&D Wastes	Generated M	lonthly
Month	Total Quantity Generated	Hard Rock and Large Broken Concrete (see Note 1)	Reused in the Contract	Reused in other Projects	Disposed as Public Fill	Imported Fill Sand	Imported Fill Public fill	Imported Fill Rock	Metals	Paper/ cardboard packaging	Plastics (see Note 2)	Chemica	l Waste	Others, e.g. general refuse (see Note 3)
	(in ,000m ³ )	$(in ,000m^3)$	(in ,000m ³ )	(in ,000m ³	(in ,000m ³ )	(1	$\frac{(m^3)^3}{(m^2)^3}$	r	(in ,000 kg)	(in ,000kg)	(in ,000 m ³ )			
Jan	0	0	0	0	0	0	0	0	0	0	0	0	0	0
Feb	0	0	0	0	0	0	0	0	0	0	0	0	0	0
Mar	0	0	0	0	0	0	0	0	0	0	0	0	0	0
Apr	0	0	0	0	0	0	0	0	0	0	0	0	0	0
May	0	0	0	0	0	0	0	0	0	0	0	0	0	0
Jun	0	0	0	0	0	0	0	0	0	0	0	0	0	0
Sub-total	0	0	0	0	0	0	0	0	0	0	0	0	0	0
Jul	0	0	0	0	0	0	0	0	0	0	0	0	0	0
Aug	0	0	0	0	0	0	0	0	0	0	0	0	0	0.0065
Sep	0	0	0	0	0	2.9619	0	0	0	0	0	0	0	0
Oct	0	0	0	0	0	3.0771	0	0	0	0	0	0	0	0.0130
Nov	0	0	0	0	0	6.7871	0	0	0	0	0	0	0	0
Dec	0	0	0	0	0	59.0709	0	0	0	0	0	0.2000	0.8700	0
Total	0	0	0	0	0	71.8970	0	0	0	0	0	0.2000	0.8700	0.0195

- Broken concrete for recycling into aggregates. (1)
- Plastics refer to plastic bottles/ containers, plastic sheets/ foam from packaging materials. (2)
- Use the conversion factor: 1 full load of dumping truck being equivalent to 6.5m³ by volume.





#### **Monthly Summary Waste Flow Table for** 2019 (year)

Project : In	ntegrated W	aste Manag	gement Faci	lities, Phas	e 1			Contract No.: EP/SP/66/12						
		Actual	Quantities of	Inert C&D	Materials Ger	nerated Mon	thly			Actual	Quantities of	C&D Wastes	Generated M	onthly
Month	Total Quantity Generated	Hard Rock and Large Broken Concrete (see Note 1)	Reused in the Contract	Reused in other Projects	Disposed as Public Fill	Imported Fill Sand	Imported Fill Public fill	Imported Fill Rock	Metals	Paper/ cardboard packaging	Plastics (see Note 2)	Chemica	l Waste	Others, e.g. general refuse (see Note 3)
	(in ,000m ³ )	(in ,000m ³ )	(in ,000m ³ )	(in ,000m ³	(in ,000m ³ )	(	in ,000m ³ )		(in ,000 kg)	(in ,000kg)	(in ,000kg)	(in ,000kg)	(in ,000L)	(in ,000 m ³ )
Jan	0	0	0	0	0	82.6139	0	0	0	0	0	0	0	0.0065
Feb	0	0	0	0	0	46.7821	0	0	0	0	0	0	0	0
Mar	0	0	0	0	0	97.1000	0	0.7552	0	0.2560	0	0	0	0
Apr	0	0	0	0	0	58.0413	0	0	0	0	0	0	0	0
May	0	0	0	0	0	14.5625	0	1.4648	0	0	0	0	0	0.0065
Jun	0	0	0	0	0	0	0	6.8421	0	0	0	0	0	0
Sub-total	0	0	0	0	0	299.0998	0	9.0621	0	0.2560	0	0	0	0.0130
Jul	0	0	0	0	0	0	0	0.4289	0	0	0	0	8.4000	0.0130
Aug	0	0	0	0	0	2.5775	0	10.5600	0	0	0	0	0	0
Sep	0	0	0	0	0	6.1081	0	8.4704	0	0.3530	0	0	0	0.0065
Oct	0	0	0	0	0	9.8875	0	7.1900	0	0	0	0	0	0
Nov	0	0	0	0	0	38.3088	0	19.3105	0	0	0	0	0	0.0195
Dec	0	0	0	0	0	54.3469	0	26.9807	0	0	0	0	0	0.0910
Total	0	0	0	0	0	410.3286	0	82.0026	0	0.6090	0	0	8.4000	0.1430

- Broken concrete for recycling into aggregates. (1)
- Plastics refer to plastic bottles/ containers, plastic sheets/ foam from packaging materials. (2)
- Use the conversion factor: 1 full load of dumping truck being equivalent to 6.5m³ by volume.





(year)

#### **Monthly Summary Waste Flow Table for** 2020

Project : In	ntegrated W	aste Manag	gement Faci	lities, Phas	e 1			Contract No.: EP/SP/66/12						
		Actual	Quantities of	Inert C&D	Materials Ger	nerated Mon	thly			Actual	Quantities of	C&D Wastes	Generated M	onthly
Month	Total Quantity Generated	Hard Rock and Large Broken Concrete (see Note 1)	Reused in the Contract	Reused in other Projects	Disposed as Public Fill	Imported Fill Sand	Imported Fill Public fill	Imported Fill Rock	Metals	Paper/ cardboard packaging	Plastics (see Note 2)	Chemica	l Waste	Others, e.g. general refuse (see Note 3)
	(in ,000m ³ )	(in ,000m ³ )	(in ,000m ³ )	(in ,000m ³	(in ,000m ³ )	(	in ,000m ³ )		(in ,000 kg)	(in ,000kg)	(in ,000kg)	(in ,000kg)	(in ,000L)	(in ,000 m ³ )
Jan	0	0	0	0	0	37.1550	0	25.0812	0	0	0	0	0	0.0065
Feb	0	0	0	0	0	27.7910	0	18.8300	0	0	0	0	0	0.0065
Mar	0	0	0	0	0	22.5669	0	26.1586	0	0	0	0	7.2000	0.0065
Apr	0	0	0	0	0	12.7800	0	10.1825	0	0	0	0	0	0.0195
May	0	0	0	0	0	16.1138	0	24.3740	0	0.4220	0	0	0	0.0195
Jun	0	0	0	0	0	31.5177	0	28.3030	0	0	0	0	0	0.0065
Sub-total	0	0	0	0	0	147.9244	0	132.9293	0	0.4220	0	0	7.2000	0.0650
Jul	0	0	0	0	0	34.7856	17.0606	35.1800	0	0	0	0	0	0.0195
Aug	0	0	0	0	0	27.1375	65.5667	27.9335	0	0	0	0	0	0
Sep	0	0	0	0	0	11.9813	110.1328	43.5435	0	0	0	0	0	0.0195
Oct	0	0	0	0	0	2.8213	131.6600	22.5415	0	0	0	0	0	0.0130
Nov	0	0	0	0	0	0	162.1811	44.6475	0	0.4090	0	0	0.4000	0.0130
Dec	0	0	0	0	0	0	174.9800	57.8380	0	0	0	0	0	0.0130
Total	0	0	0	0	0	224.6501	661.5812	364.6133	0	0.8310	0	0	7.6000	0.1430

- Broken concrete for recycling into aggregates. (1)
- Plastics refer to plastic bottles/ containers, plastic sheets/ foam from packaging materials. (2)
- Use the conversion factor: 1 full load of dumping truck being equivalent to 6.5m³ by volume.





#### **Monthly Summary Waste Flow Table for** 2021 (year)

Project : In	ntegrated W	aste Manag	gement Faci	lities, Phas	e 1			Contract No.: EP/SP/66/12						
		Actual	Quantities of	Inert C&D	Materials Ger	nerated Mon	thly			Actual	Quantities of	C&D Wastes	Generated M	onthly
Month	Total Quantity Generated	Hard Rock and Large Broken Concrete (see Note 1)	Reused in the Contract	Reused in other Projects	Disposed as Public Fill	Imported Fill Sand	Imported Fill Public fill	Imported Fill Rock	Metals	Paper/ cardboard packaging	Plastics (see Note 2)	Chemica	l Waste	Others, e.g. general refuse (see Note 3)
	(in ,000m ³ )	$(in ,000m^3)$	(in ,000m ³ )	(in ,000m ³	(in ,000m ³ )	(1	$(1000 \text{m}^3)$		(in ,000 kg)	(in ,000kg)	(in ,000L)	(in ,000 m ³ )		
Jan	0	0	0	0	0	0	198.1311	36.4775	0	0	0	0	0	0.0065
Feb	0	0	0	0	0	0	143.9511	20.9960	0	0 0 0 0 0			0.6305	
Mar	0	0	0	0	0	0	103.1833	23.4510	0	0	0	0	0	0.0130
Apr	0	0	0	0	0	0	161.2956	27.2810	0	0	0	0	0	0.0130
May	0	0	0	0	0	0	193.3300	20.5265	0	0	0	0	0	0.0715
Jun	0	0	0	0	0	0	141.5728	23.7825	0	0	0	0	0	0.0455
Sub-total	0	0	0	0	0	0	941.4639	152.5145	0	0	0	0	0	0.7800
Jul														
Aug														
Sep														
Oct														
Nov														
Dec														
Total	0	0	0	0	0	0	941.4639	152.5145	0	0	0	0	0	0.7800

- Broken concrete for recycling into aggregates.
- Plastics refer to plastic bottles/ containers, plastic sheets/ foam from packaging materials. (2)
- Use the conversion factor: 1 full load of dumping truck being equivalent to 6.5m³ by volume.

Contract No. EP/SP/66/12 Integrated Waste Management Facilities, Phase 1		Keppel Seghers – Zhen Hua Joint Ven	
Appendix F	Photo Records for Cora	al Monitoring	

# Photo Plate for Tagged and Re-tagged Corals at Control Site during the 10th Quarterly Coral Monitoring during Construction Phase on 28 June 2021

Tag #	Baseline	26 June 2021
#1	(26 June 2018 & 3 December 2018)  Goniopora stutchburyi	Goniopora stutchburyi
#2R	Goniopora stutchburyi	Goniopora stutchburyi
#3	Psammocora superficialis	Psammocora superficialis
#4	Turbinaria peltata	Turbinaria peltata

Tag #	Baseline (26 June 2018 & 3 December 2018)	26 June 2021
#5R	Goniopora stutchburyi	Goniopora stutchburyi
#6	Cyphastrea serailia	Cyphastrea serailia
#7R	Coscinaraea sp.	Coscinaraea sp.
#8	Goniopora stutchburyi	Goniopora stutchburyi
#9	Goniopora stutchburyi	Goniopora stutchburyi

Tag #	Baseline (26 June 2018 & 3 December 2018)	26 June 2021
#10R	Goniopora stutchburyi	Goniopora stutchburyi

## Notes:

i. The re-tagged corals were marked as ##**R**.

# Photo Plate for Re-tagged Corals at Indirect Impact during the 10th Quarterly Coral Monitoring during Construction Phase on 28 June 2021

Tag #	Baseline (22 November 2018)	28 June 2021
#11R	(23 November 2018)  Cyphastrea serailia	Cyphastrea serailia
#12R	Favites chinensis	Favites chinensis
#13R	Turbinaria peltata	Turbinaria peltata
#14R	Favites chinensis	Favites chinensis

Tag #	Baseline (23 November 2018)	28 June 2021
#15R	Goniopora stutchburyi	Goniopora stutchburyi
#16R		
	Psammocora superficialis	Psammocora superficialis
#17R		
	Favites chinensis	Favites chinensis
#18R		
	Psammocora superficialis	Psammocora superficialis
#19R		
	Psammocora superficialis	Psammocora superficialis

Tag #	Baseline (23 November 2018)	28 June 2021
#20R	Psammocora superficialis	Psammocora superficialis

Notes:

i. The re-tagged corals were marked as #R.

Contract No. EP/SP/66/ Integrated Waste Manag	gement Facilities, Phase 1	Keppel Seghers – Zhen Hua Joint Venture
Appendix G	Photo Records for Marine N	Mammal Monitoring

# **Photo records of Vessel-based Line-Transect Survey Effort**

## Representative Photos during May 2021 Vessel-based Line-transect Survey







NB_2021-05-04_09-45-08_0078_CROP





Contract No. EP/SP/66. Integrated Waste Mana	/12 gement Facilities, Phase 1	Keppel Seghers – Zhen Hua Joint Ventur
Appendix H	Photo Records for White-b Monitoring	ellied Sea Eagle

# Photo Plate for 34th Monthly WBSE monitoring



Adult WBSE Recorded in Shek Kwu Chau on 15 April 2021



Adult WBSE Recorded in Shek Kwu Chau on 29 April 2021

# Photo Plate for 35th Monthly WBSE monitoring





# Photo Plate for 36th Monthly WBSE monitoring



Adult WBSE Recorded in Shek Kwu Chau on 28 June 2021

Contract No. EP/SP/66 Integrated Waste Mana	/12 gement Facilities, Phase 1	Keppel Seghers – Zhen Hua Joint	Venture
Appendix I	Complaint Log		

Statistical Summary of Environmental Complaints

Reporting	Environmental Complaint Statistics		
Period	Frequency	Cumulative	Complaint Nature
1 Apr 2021 – 30 Apr 2021	0	0	N/A
1 May 2021 – 31 May 2021	0	0	N/A
1 Jun 2021 – 30 Jun 2021	0	0	N/A

Statistical Summary of Environmental Summons

Reporting	Environmental Summons Statistics		
Period	Frequency	Cumulative	Details
1 Apr 2021 – 30 Apr 2021	0	0	N/A
1 May 2021 – 31 May 2021	0	0	N/A
1 Jun 2021 – 30 Jun 2021	0	0	N/A

Statistical Summary of Environmental Prosecution

Reporting Period	Environmental Prosecution Statistics		
	Frequency	Cumulative	Details
1 Apr 2021 – 30 Apr 2021	0	0	N/A
1 May 2021 – 31 May 2021		0	N/A
1 Jun 2021 – 30 Jun 2021	0	0	N/A